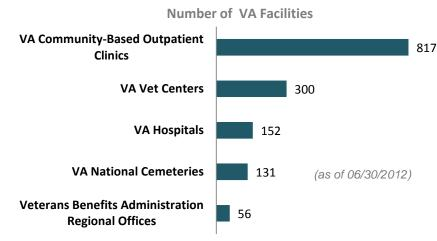
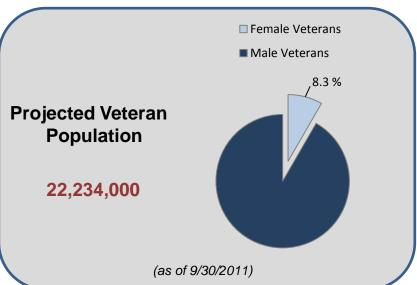
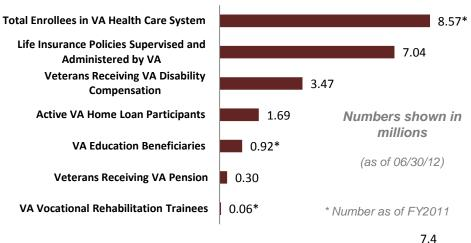
## Department of Veterans Affairs Statistics at a Glance

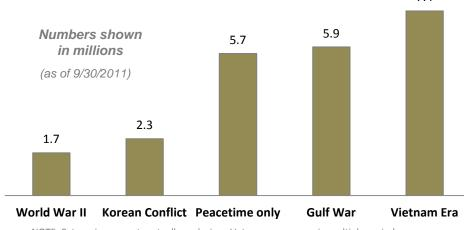
(Updated 06/30/2012)





## **VA Benefits and Health Care Utilization**





NOTE: Categories are not mutually exclusive. Veterans may serve in multiple periods.

Source: Department of Veterans Affairs, Office of the Actuary, Veteran Population Projection Model (VetPop) 2007; Veterans Benefits Administration; Veterans Health Administration, Office of the Assistant Deputy Under Secretary for Health for Policy and Planning.

Prepared August 2012



