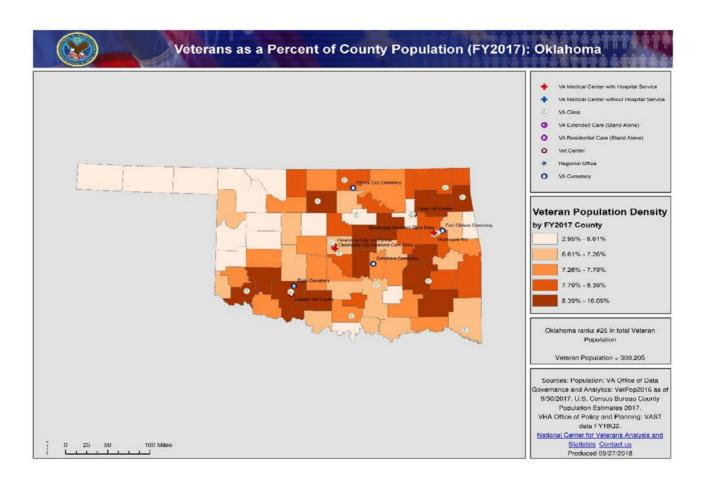


Oklahoma



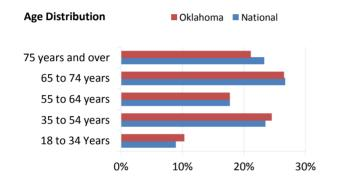
VA Facilities (as of 9/30/2017)	Oklahoma	National
Number of Inpatient Care Sites	2	154
Number of Outpatient Care Sites	16	1,029
Number of Vet Centers	3	300
Number of VBA Regional Offices	1	56
Number of National and State Cemeteries	4	246

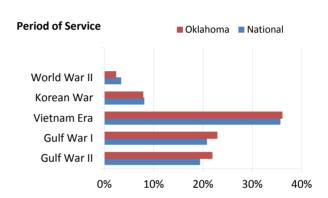
VA Expenditures FY 2017 (in thousands)		Oklahoma	National
Compensation & Pension	\$:	1,974,309	\$ 84,138,460
Construction	\$	3,500	\$ 1,467,395
Education & Voc Rehab/Employment	\$	151,785	\$ 13,182,263
General Operating Expenses	\$	132,879	\$ 9,222,998
Insurance & Indemnities	\$	20,658	\$ 1,700,374
Medical Care	\$	998,627	\$ 69,709,570

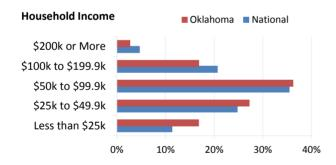


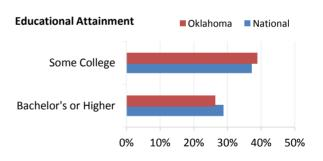
Oklahoma

Veteran Population (as of 9/30/2017)	Oklahoma	National
Number of Veterans	303,205	19,998,799
Percent of Adult Population that are Veterans	10.26%	6.60%
Number of Women Veterans	29,100	1,882,848
Percent of Women Veterans	9.60%	9.41%
Number of Military Retirees	36,491	2,156,647
Percent of Veterans that are Military Retirees	12.04%	10.78%
Number of Veterans Age 65 and Over	135,781	9,410,179
Percent of Veterans Age 65 and Over	44.78%	47.05%









VA Healthcare and Benefits (as of 9/30/2017)	Oklahoma	National
Number of Veterans Receiving Disability Compensation	96,228	4,552,819
Number of Veterans Receiving Pension	4,004	276,570
Number of Dependency & Indemnity Comp Beneficiaries	9,760	411,390
Number of Education Beneficiaries	12,876	987,577
Number of Enrollees in VA Healthcare System	140,361	9,116,200
Number of Unique Patients Treated	96,523	6,035,183



Oklahoma

Population Change	Oklahoma	National
Veteran Population 2015	309K	20.8M
Veteran Population 2045	219K	12M
Annual Percentage Change	-1.13%	-1.82%

Oklahon	าล	9/30/2015	9/30/2020	9/30/2025	9/30/2030	9/30/2035	9/30/2040	9/30/2045
	Less than 40	52,491	51,829	46,618	43,456	42,223	42,268	42,372
Age	40-64	119,854	108,499	103,241	101,306	97,501	94,433	90,457
	65+	136,383	133,304	126,268	114,792	104,333	93,518	86,473

Oklahom	na	9/30/2015	9/30/2020	9/30/2025	9/30/2030	9/30/2035	9/30/2040	9/30/2045
Gender	Male	280,852	263,016	243,427	225,019	207,984	192,980	181,225
	Female	27,877	30,616	32,700	34,536	36,072	37,240	38,077

Oklahom	na	9/30/2015	9/30/2020	9/30/2025	9/30/2030	9/30/2035	9/30/2040	9/30/2045
	WWII	11,410	3,819	812	108	8	0	0
Period of	Korea	24,049	14,106	6,223	1,880	369	46	3
Service	Vietnam	111,313	98,149	81,495	62,070	41,431	22,930	9,883
	Gulf War	112,895	132,070	143,337	145,507	144,250	140,184	132,206

Note: The total for Period of Service does not equal the total Veteran Population because peace time veterans were excluded

Oklahon	na	9/30/2015	9/30/2020	9/30/2025	9/30/2030	9/30/2035	9/30/2040	9/30/2045
Race	White, Not Hispanic	246,225	229,270	209,796	190,690	172,652	156,227	142,313
	Minority	62,504	64,362	66,332	68,864	71,405	73,993	76,990

Note: Minorities are all races/ethnicities except non-Hispanic White Veterans

