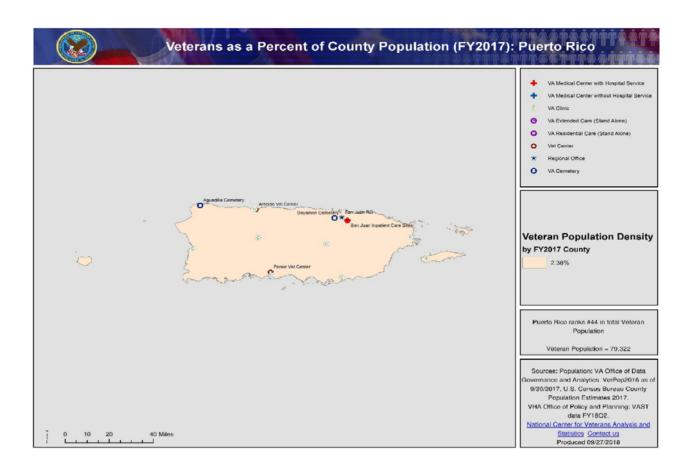


Puerto Rico



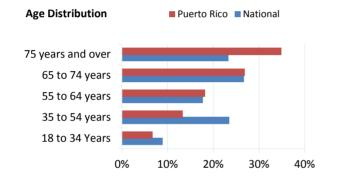
VA Facilities (as of 9/30/2017)	Puerto Rico	National
Number of Inpatient Care Sites	1	154
Number of Outpatient Care Sites	8	1,029
Number of Vet Centers	3	300
Number of VBA Regional Offices	1	56
Number of National and State Cemeteries	2	246

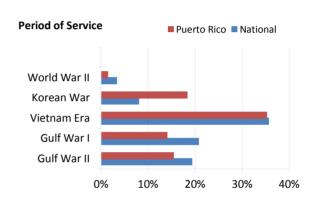
VA Expenditures FY 2017 (in thousands)	Puerto Rico	National
Compensation & Pension	\$ 839,986	\$ 84,138,460
Construction	\$ 23,863	\$ 1,467,395
Education & Voc Rehab/Employment	\$ 58,359	\$ 13,182,263
General Operating Expenses	\$ 24,161	\$ 9,222,998
Insurance & Indemnities	\$ 3,649	\$ 1,700,374
Medical Care	\$ 663,311	\$ 69,709,570

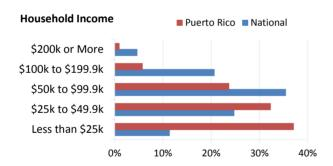


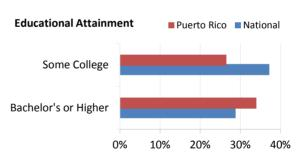
Puerto Rico

Veteran Population (as of 9/30/2017)	Puerto Rico	National
Number of Veterans	79,322	19,998,799
Percent of Adult Population that are Veterans	3.43%	6.60%
Number of Women Veterans	4,396	1,882,848
Percent of Women Veterans	5.54%	9.41%
Number of Military Retirees	12,027	2,156,647
Percent of Veterans that are Military Retirees	15.16%	10.78%
Number of Veterans Age 65 and Over	50,688	9,410,179
Percent of Veterans Age 65 and Over	63.90%	47.05%









VA Healthcare and Benefits (as of 9/30/2017)	Puerto Rico	National
Number of Veterans Receiving Disability Compensation	27,618	4,552,819
Number of Veterans Receiving Pension	7,914	276,570
Number of Dependency & Indemnity Comp Beneficiaries	3,737	411,390
Number of Education Beneficiaries	6,398	987,577
Number of Enrollees in VA Healthcare System	68,913	9,116,200
Number of Unique Patients Treated	54,135	6,035,183



Puerto Rico

Population Change	Puerto Rico	National
Veteran Population 2015	86K	20.8M
Veteran Population 2045	27K	12M
Annual Percentage Change	-3.73%	-1.82%

Puerto R	lico	9/30/2015	9/30/2020	9/30/2025	9/30/2030	9/30/2035	9/30/2040	9/30/2045
Age	Less than 40	8,432	7,256	6,174	5,329	4,879	4,909	4,919
	40-64	24,867	19,099	14,627	12,759	11,969	10,931	9,878
	65+	52,607	43,704	35,916	27,954	21,029	15,965	12,672

Puerto R	ico	9/30/2015	9/30/2020	9/30/2025	9/30/2030	9/30/2035	9/30/2040	9/30/2045
Gender	Male	81,452	65,764	52,592	42,058	33,993	27,999	23,732
	Female	4,453	4,296	4,125	3,984	3,885	3,807	3,737

	Puerto R	ico	9/30/2015	9/30/2020	9/30/2025	9/30/2030	9/30/2035	9/30/2040	9/30/2045
		WWII	2,922	796	139	15	1	0	0
P	eriod of	Korea	16,233	8,841	3,696	1,076	203	24	2
	Service	Vietnam	28,785	24,124	19,096	13,753	8,565	4,360	1,707
		Gulf War	21,163	22,218	22,315	21,215	19,752	18,077	16,001

Note: The total for Period of Service does not equal the total Veteran Population because peace time veterans were excluded

Puerto	o Rico	9/30/2015	9/30/2020	9/30/2025	9/30/2030	9/30/2035	9/30/2040	9/30/2045
Race	White, Not Hispanic	1,109	866	729	804	1,163	1,740	2,444
	Minority	84,796	69,194	55,987	45,238	36,714	30,065	25,025

Note: Minorities are all races/ethnicities except non-Hispanic White Veterans

