

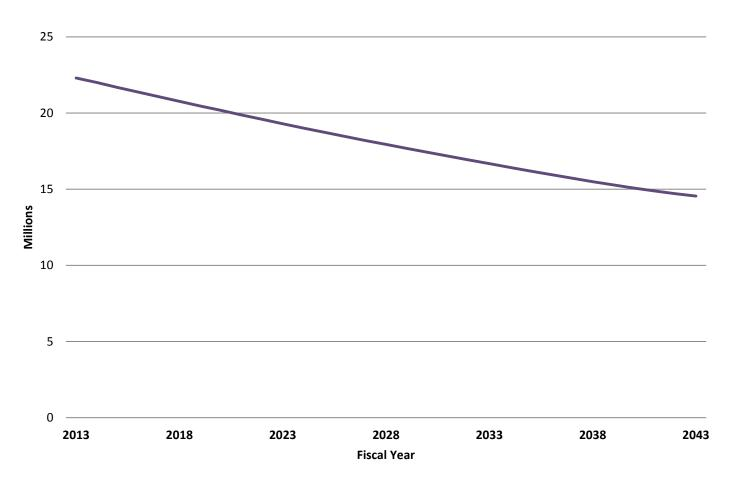
Projected Veteran Population 2013 to 2043

Prepared by the National Center for Veterans Analysis and Statistics

October 13, 2014



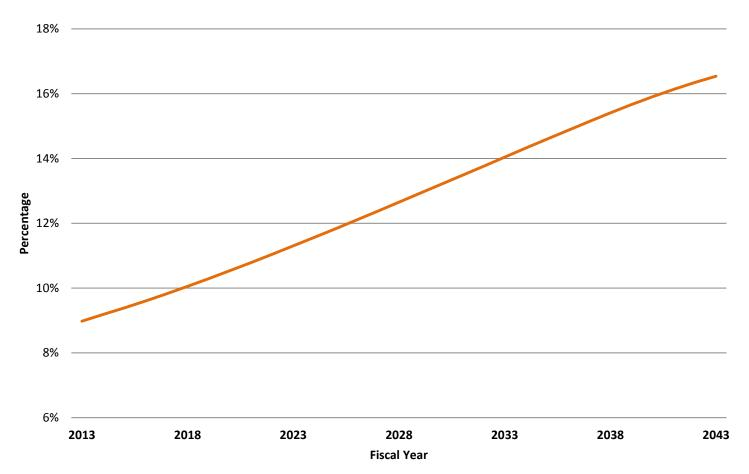
Projected Veteran Population 2013 to 2043



Source: Office of the Actuary, Veteran Population Projections Model (VetPop2014), Table 1L



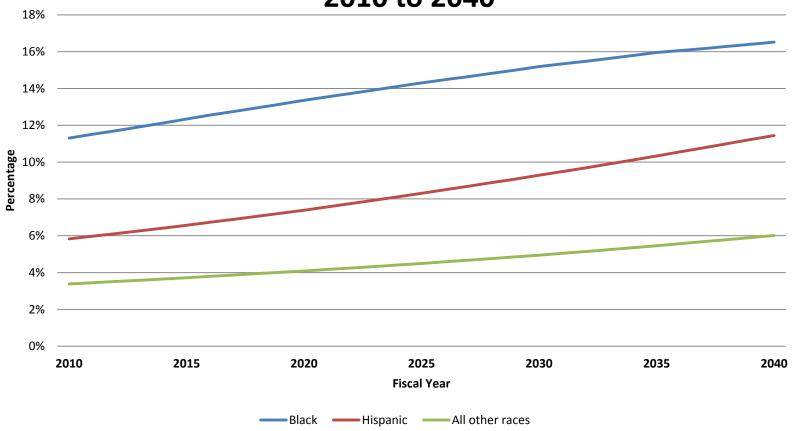
Projected Percent of Female Veteran Population 2013 to 2043



Source: Office of the Actuary, Veteran Population Projections Model (VetPop2014), Table 1L



Projected Percent of Minority Veteran Population 2010 to 2040

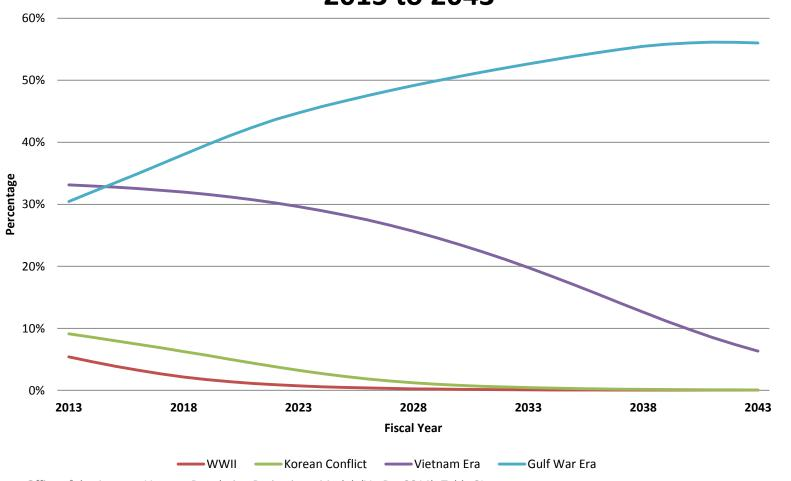


Note: Categories are mutually exclusive. 'Black' and 'All other races' are not Hispanic. 'All other races' includes American Indian/Alaskan Native, Asian, Pacific Islander, and Other.

Source: Office of the Actuary, Veteran Population Projections Model (VetPop2011), Table 3L



Projected Percent of Veteran Population by Period of Service 2013 to 2043



Source: Office of the Actuary, Veteran Population Projections Model (VetPop2014), Table 2L

