Veterans Day November 11, 2020 Teachers Resource Guide




VA

U.S. Department of Veterans Affairs

2 | Table of Contents

he U.S. Department of Veterans Affairs and the Veterans Day National Committee are pleased to provide you with this Teachers Resource Guide. It is our hope that by thanking America's Veterans and their families for their service and sacrifice, we can reward them with the honor they so richly deserve.

Introduction	page 3
Program Guide	page 4
Tomb of the Unknown Soldier	page 5
Prisoners of War (POWs) and Those Missing in Action (MIAs)	page 6
Origins of Veterans Day	page 7
Student Activities	
Veterans Legacy Program	page 9
America's Wars	page 10
How to Contact Veterans Service Organizations	
Scholarships	page 12
Respecting the Flag	page 13
Folding the Flag	page 14
2020 Veterans Day National Committee	page 16



Each year, the Veterans Day National Committee publishes a commemorative Veterans Day poster. The poster is selected from artwork submitted by artists nationwide and is distributed to VA facilities across the country and to military installations around the world. It also serves as the cover of the official program for the Veterans Day Observance at Arlington National Cemetery.

Over the years, these posters have illustrated the rich history of our country's service members. Each poster clearly reflects our pride and patriotism in saluting Veterans while providing thematic artistry for the year.

Current and past Veterans Day posters are available for download from VA's Veterans Day Poster Gallery at <u>https://www.va.gov/opa/vetsday/gallery.asp</u>.

On the Cover

November 2018: U.S. Marines carry a wreath during a Veterans Day ceremony at the Aisne-Marne American Cemetery and Memorial near the Belleau Wood battle site in France. The battle raged throughout the month of June 1918; when it was over, our troops had suffered nearly 10,000 casualties. It was during the Battle of Belleau Wood, as other Allied troops were in retreat, that a U.S. Marine Corps officer spoke the now-famous retort: "Retreat? Hell, we just got here!" (*Photo by Dominique A. Pineiro, U.S. Navy*)

Our American Veteran

A Veteran of the United States is someone who has served on active duty in the Armed Forces, Public Health Service, National Oceanic and Atmospheric Administration or Environmental Science Service. The Veteran must have earned any character of discharge other than dishonorable. **On Veterans Day, we honor the service and sacrifice of all Veterans – living and deceased.**

elcome to the U.S. Department of Veterans Affairs 2020 Veterans Day School and Teachers Resource Guide. As Veterans Day approaches, we hope you will help your students connect with Veterans who served in the past, as well as service members now on active duty. We can all better-appreciate the freedoms we have because of the men and women who have served in defense of the United States.

There are about 18 million Veterans living among us, in every state and territory and from every walk of life. Many of the students in your class may be the son, daughter, cousin, or other relative of a Veteran or current Servicemember. By engaging in discussion about these crucial members of our society, your students will be able to hear from and about those who helped shape U.S. history. Our hope is that students will be encouraged to learn more of these often unheard stories from those close to them.

This resource guide, along with another group of America's finest — our teachers — will allow your students to learn more about the price our brave Veterans have paid to defend our nation.

The School Assembly:

Because the weather can be quite cold in November in many parts of the country, an indoor assembly is far more sensible than one that would take place outside, eliminating the need for foul weather plans.

The scope of such a program may be large enough to permit invitations to the community, to include

Inviting Local Veterans Groups:

Inviting local Veterans groups makes assembly programs far more exciting and meaningful for students. Students tend to better understand and absorb the significance of Veterans Day when they can attach a human face to it.

In addition, Veterans groups often put on very exciting shows. From stirring renditions of the National Anthem to thrilling speeches and stories, Veterans will both entertain and educate students.


You can find Veterans groups in your area through your local Veterans Service Organizations (VSOs) and Department of Veterans Affairs (VA) medical facilities or regional offices. You may be surprised at how many Veterans live in your area. Schools that send out invitations often end up with former generals and admirals, Medal of Honor recipients and other distinguished Veterans as guest speakers. A listing of VSOs appears on page 11 of this guide. Or visit <u>www.va.gov/vso/</u> for an online directory of Veterans' groups.

Nearly 100 Veterans of America's wars -- from World War II to the Global War on Terrorism -- join cadets of the Elbert County Comprehensive High School Junior Reserve Officer Training Program in rendering a hand salute, in honor of Veterans and our fallen heroes

Capt. William Carraway

local Veterans groups. Students can be encouraged to bring family members who are Veterans (especially parents, siblings or grandparents) or who

currently serve in the Uniformed Service.



4 | Program Guide

Program Guide:

Undoubtedly, your school will want to put on a program worthy of all your distinguished guests. The following are some suggestions for a sample program guide that will make this Veterans Day memorable for both students and guests:

Prelude and Posting of Colors — As the audience enters to be seated, a school or community musical organization may offer several appropriate selections. A procession and posting of the colors (U.S. Flag) is a stirring event. Local VSOs often participate in such programs with their impressive array of military banners and U.S. Flags.

Pledge of Allegiance to the Flag and Singing of the National Anthem — The program chairperson, school principal or student body president should invite the audience to stand and join in reciting the Pledge of Allegiance and singing the National Anthem.

Introductory Remarks — Brief introductory remarks set the tone for the entire program. Consider reading the President's Veterans Day Proclamation, which the White House issues in advance and posts on the internet. For more information, please visit: <u>www.whitehouse.gov</u>.

Additional remarks and suitable quotations for speeches can be found on the Veterans Day website <u>www.va.gov/opa/vetsday/</u>.



The Meade High School JROTC Color Guard performs during a Veterans Day Assembly held at MacArthur Middle School, which has a "Partners In Education" program, where Servicemembers act as mentors to students. *Photo by: Daniel Kucin Jr. Baltimore Sun*

Introduction of Guests — Introduce any special guests, who may include local government officials, school alumni with distinguished military service, Veterans from the community who represent different periods of service and faculty members who are Veterans.

Principal Speaker — Your principal speaker should be invited far enough in advance to allow adequate preparation for your program.

Student Essay or Reading — By including various presentations by individual pupils in school programs, student body participation may be increased. Selected essays from class or school-wide competitions may be read aloud by the authors. The reading of a well-known patriotic address by a U.S. president or war hero is also effective. There are a number of published musicals/narratives that can enhance your program. A student-performed short play or skit can be quite entertaining as well.

Moment of Silence, Taps — While Veterans Day is primarily a tribute to America's living Veterans, it is always appropriate to recognize and remember those who gave their lives for our country. More than a century ago, World War I ended when an armistice – a truce – was signed at 11 a.m. on November 11, 1918; thus, the saying that the war ended on the 11th hour of the 11th day of the 11th month. Although 11 a.m. remains a traditional hour for remembering our fallen heroes, a moment of silence is appropriate at any point in the program. This may be followed by the playing of "Taps." For more information on the history of Taps please visit <u>www.tapsbugler.com</u>.

Closing — The Master of Ceremonies announces "Retire the Colors." Accompanied by appropriate music, such as a John Philip Sousa march, the Colors are paraded out of the assembly area. This concludes the ceremony.

Tomb of the Unknown Soldier

n 1921, an American soldier – his name "known but to God"– was buried on a Virginia hillside overlooking the Potomac River and Washington, D.C. The burial site of this unknown World War I soldier in Arlington National Cemetery became known as the Tomb of the Unknown Soldier. The neoclassical, white marble sarcophagus depicts three carved Greek figures representing Peace, Victory, and Valor. Inscribed on the back of the Tomb are the words:

"Here rests in honored glory an American soldier known but to God."

The Tomb sarcophagus stands above the grave of the Unknown Soldier of World War I. To the west are the crypts for an Unknown Soldier from World War II and the Korean War. A white marble slab flush with the plaza marks each crypt.

In the following years, thousands of people flocked to Arlington National Cemetery to pay their respects at the Tomb of the Unknown Soldier, which soon came to symbolize the sacrifices of all American Servicemembers.

In 1926, Congress established a military guard to protect the Tomb during daylight hours. Since midnight on July 2, 1937, the Army has maintained a 24-hour guard over the Tomb. Sentinels of the 3rd U.S. Infantry, "The Old Guard," assumed these duties on April 6, 1948, maintaining a constant vigil regardless of weather conditions.



Soldiers from the 3d U.S. Infantry Regiment (The Old Guard) support an Army Full Honors Wreath-Laying at the Tomb of the Unknown Soldier at Arlington National Cemetery in Virginia. (U.S. Army photo by Elizabeth Fraser)

6 | POW/MIA

Prisoners of War (POWs) and Those Missing in Action (MIAs)

A prisoner of war (POW) is any person captured or placed in prison (interned) by a foreign or enemy power during war. In the strictest sense, it is used only for members of the Armed Forces, but by broader definition it has also included members of small independent groups taking part in irregular fighting (guerrillas), civilians who openly fight against an enemy, or noncombatants associated with a military force.

Most Americans who became prisoners of war did so through no fault of their own; they were captured while defending their country. Fortunately, POWs have become much less common in recent conflicts. For example, it is estimated that while more than 130,000 were captured and interned during World War II, the number fell to 725 during the Vietnam War, 47 during the Gulf War and 12 during more recent conflicts. We must never forget any POW or those Missing in Action (MIA) who did not return home. The issue of accounting for U.S. POW/MIAs became a matter of public interest with the founding of The National League of POW/MIA Families in 1970, formed by the families of those missing in action during the Vietnam War. The League pushed for an increased effort by the U.S. government to seek answers about those still missing. While the Vietnam War raged on, those at home raised awareness of the POW/MIA cause.

To further show support for those who are missing in action, National POW/MIA Recognition Day was established in 1979 with bipartisan action by Congress, followed by a proclamation signed by President Jimmy Carter. Since then, each president has issued an annual proclamation for National POW/ MIA Recognition Day, which falls on the third Friday in September.

Name	Captured and Interned	Died While POW	Returned to U.S. Military Control	Refused to Return
GRAND TOTAL	142,186	16,985	125,180	21
World War I	4,120	147	3,973	-
World War II	130,201	14,072	116,129	-
Korean War	7,140	2,701	4,418	21
Vietnam War	725	65	660	-



United States Army Colonel Floyd "Jim" Thompson (right), was the longest-held prisoner of war in American history, surviving nine years (3,278 days) of torture and deprivation at the hands of the enemy. While flying in an observation plane, Thompson was shot down by enemy small arms fire and was captured near Quang Tri, South Vietnam. He was released with other POWs in mid-March 1973 as part of Operation Homecoming. *Photo courtesy Department of Defense*

Origins of Veterans Day

"To Honor Veterans of All Wars"

Raymond Weeks of Birmingham, Alabama organized an Armistice Day parade for that city on November 11, 1947 to honor Veterans for their loyal service. Later, U.S. Representative Edward H. Rees of Kansas proposed legislation changing the name of Armistice Day to Veterans Day – to honor all Veterans who have served America.

In 1954, President Dwight D. Eisenhower signed a bill proclaiming November 11th as Veterans Day and called upon Americans everywhere to re-dedicate themselves to the cause of peace. He issued a presidential order directing the head of the Veterans Administration (now the Department of Veterans Affairs) to form a Veterans Day National Committee to organize and oversee the national observance of Veterans Day. In addition to fulfilling that mission, the committee oversees the annual production and distribution of a Veterans Day poster and a Teachers Resource Guide.

In 1968, Congress moved Veterans Day to the fourth Monday in October. However, it became apparent that the November 11th date – the end of

World War I – was historically significant to many Americans. As a result, Congress formally returned the observance of Veterans Day to its traditional date in 1978.

The Veterans Day National Ceremony is held each year on November 11th at Arlington National Cemetery. At 11 a.m., a color guard made up of members from each branch of the military renders honors to America's war dead during a tradition-rich ceremony at the Tomb of the Unknown Soldier.

The President or his representative places a wreath at the Tomb and a bugler sounds "Taps." The balance of the ceremony, including a "Parade of Flags" by numerous VSOs, takes place inside the Memorial Amphitheater, adjacent to the Tomb.

In addition to planning and coordinating the National Veterans Day Ceremony, the Veterans Day National Committee supports a number of Veterans Day Regional Sites. These sites conduct Veterans Day celebrations that provide excellent examples for other communities to follow.



President Dwight D. Eisenhower signs H.R.7786 into law on June 1, 1954, changing Armistice Day to Veterans Day.

Student Activities: Veterans Day 2020



Plan a school assembly to be held on Veterans Day and invite local Veterans. Present them with a small flag, flag pins, a medal, a traditional "poppy" or other remembrance and honor them during the program. [Poppies first became a symbol of remembrance for soldiers who died during World War I, since poppy fields grew where some of the battles were fought.]



Involve Scout groups to present the U.S. Flag and State Flag at an assembly on Veterans Day, or at the morning flag raising.



Discuss the meaning of what it means to be a Veteran. Create a short play with several students in conversation, talking about "Who Is A Veteran?"



Ask students to bring a photograph of any family members who are Veterans and display them. Each photo could be displayed on a laminated sheet of paper with the Veteran's service record, name and the student's name. These photos should be mounted on school walls in a significant area.



Look up former students who are Veterans and display their pictures as described above, but incorporate the school colors, either as background or in a ribbon, attached to the picture.



Students can share the stories of their family members who are Veterans, and whether it was difficult to obtain a photograph and service records.



Involve the student government by asking them to research teachers and staff at the school who are Veterans. Honor them with something on their class or office door, such as a patriotic wreath or sign made by the art class.

The Missing Man Table is on permanent display in many military dining facilities, and is also traditionally part of formal dinner ceremonies and military balls. The ceremony may also be performed in conjunction with Veterans Day, Memorial Day and Armed Forces Day services. The Missing Man Table is a small table set for one, symbolizing the isolation of the absent service member. (Sometimes the table is set for six – for the five branches of the Armed Forces and civilians.) It is meant to honor and remember those who have served and are still missing and unaccounted for in overseas locations.



Hold a Veterans Day Breakfast for teachers and
staff who are Veterans, or for local Veterans in the area.



Hold a Veterans Day Poster Contest or copy a previous Veterans Day Poster or the current one and paint or color it. This could be blown up very large or create small ones to be colored.



Challenge students to match military terms (i.e., "junior officer") to a random list of definitions.



Read the poem "In Flanders Fields" by John McCrae.
 Discuss the poem's significance to Veterans. Have students write a poem for Veterans Day and hold a contest for the best poems. These could be read at the school assembly or Veterans Day program.



Draw pictures of poppies. Ask a local VSO for a supply of small poppies to distribute among the students.



Write letters to Veterans and place small U.S. Flags • at the graves of local Veterans.



Research Armistice Day and why it was changed to Veterans Day. Research military campaign medals and ribbons.



Assign small groups to research wars and conflicts, and give oral reports to the class.



Set up a Missing Man Table during your assembly or Veterans Day event



Department of Veterans Affairs



Veterans Legacy Program

Discover Their Story – Honor Their Sacrifice

A National Legacy


At VA, we seek to engage educators, students, researchers, and the general public to build an appreciation of what earlier generations have given to the nation and help us understand why this ground is set aside as "national shrines to the gallant dead."

The Veterans Legacy Program proudly shares the stories of all Americans who served.

TEACH USING VA NATIONAL CEMETERIES

- As you develop your curriculum for the fall, explore our five new digital lesson plans, Teacher-developed and standards aligned.
- Lesson plans are built on primary sources, contain colorful hand-outs and lesson extensions, and provide ideas for onsite learning!
- Additional lesson plans are being developed to invite learners to explore their local history. Keep checking the website.
- If you are interested in participating in one of NCA's Teachers institutes, please contact us for information.

Contact the Veterans Legacy Program VeteransLegacyProgram@va.gov Connect with Us



America's Wars



WORLD WAR I

(1917 - 1918)	
Total Forces	4,734,991
Battle Deaths	
Other Deaths in Service (Non-Theater)	63,114
Wounded	



KOREAN WAR

0
9
5
2
4



GULF WAR

(1990 - 1991)	
Total Forces	2,225,000
Battle Deaths	147
Other Deaths (in Theater)	
Other Deaths in Service (Non-Theater)	1,565
Wounded	



WORLD WAR II

(1941 - 1945)	
Total Forces	16,112,566
Battle Deaths	
Other Deaths in Service (Non-Theater)	113,842
Wounded	670,846



VIETNAM WAR

(1955 - 1973)	
Total Forces	8,744,000
Battle Deaths	47,434
Other Deaths (in Theater)	10,786
Other Deaths in Service (Non-Theater)	
Wounded	303,644



Iraq War

(2003 - 2011)	
Total Forces	
Killed	4,507
Wounded	
Afghanistan War	
(2001-present)	
Total Forces	775,000 +
Killed	2,420
Wounded	

How to Contact Veterans Service Organizations (VSOs)

Veterans service organizations (VSOs) are organized groups of Veterans who assist Veterans and their families, and support them as advocates for a variety of Veterans' issues. Many organizations consist of members that share a common experience, such as those who served in the same military unit or period of war. The following is a list of organizations that serve on the Veterans Day National Committee. Many of these groups have chapters/posts throughout the country with Veterans who can share their experiences with younger generations.

Voting Members

Air Force Sergeants Association American G.I. Forum AMVETS Army Navy Union, USA Blinded Veterans Association Catholic War Veterans, USA Commissioned Officers Association of the US Public Health Service Congressional Medal of Honor Society **Disabled American Veterans Fleet Reserve Association** Jewish War Veterans of the USA Korean War Veterans Association Legion of Valor of the USA Marine Corps League Military Chaplains Association of the USA Military Officers Association of America Military Order of the Purple Heart of the USA, Inc. Military Order of the World Wars Non Commissioned Officers Association Paralyzed Veterans of America Polish Legion of American Veterans, USA The American Legion The Retired Enlisted Association Veterans of Foreign Wars of the United States Vietnam Veterans of America

Associate Members

Air Force Association American Ex-Prisoners of War American Gold Star Mothers, Inc. American Red Cross Association of the United States Navy Blue Star Mothers of America Bowlers to Veterans Link Coast Guard Chief Petty Officers Association Enlisted Association of the National Guard Gold Star Wives of America, Inc. The Independence Fund Japanese American Veterans Association Marine Corps Reserve Association National Association of State Directors of Veterans Affairs National Association of State Veterans Homes Navy Seabee Veterans of America Reserve Organization of America Student Veterans of America Wounded Warrior Project

Emeritus Members

American Defenders of Bataan & Corregidor Memorial Society Women's Army Corps Veterans Association

Scholarships

hether you're looking into schools for yourself or a family member, you can find the financial support and resources you need. Here is a partial list to get you started:

The *Survivors & Dependents Assistance Program* offers financial assistance to children, ages 16 to 26, of U.S. Army personnel who have been disabled or killed in the line of duty. The program is also open to the children of service members who have been declared missing in action, or who have been detained as prisoners of war. The program offers up to 45 months of educational benefits to eligible students who are enrolled in approved undergraduate, graduate or vocational studies. https://www.benefits.va.gov/gibill/survivor_ dependent_assistance.asp

The *Spouse Education Assistance Program (SEAP)* provides grant money to the eligible spouses of active-duty or retired U.S. Army personnel. Applicants must be enrolled at least part-time in an accredited college or university. Scholarship funding is available for fall and spring semesters only. <u>https://</u> myarmybenefits.us.army.mil/Benefit-Library/Federal-Benefits/Spouse-Education-Assistance-Program-(SEAP)-Scholarship

The *General Henry H. Arnold Education Grant Program*. The program provides financial assistance to the children of active-duty and retired U.S. Air Force personnel. It also provides grants for the children and spouses of deceased service members. This is a need-based grant and current awards stand at \$2,000. <u>https://afas.org/general-henry-h-arnoldeducation-grant/</u>

The Scholarship for Air Force Enlisted Members' Dependent Children is supported by the Air Force Sergeants Association and the Airmen Memorial Foundation. These scholarships are available to the dependent children of U.S. Air Force service members, retirees or Veterans. Scholarship awards are determined by academic achievement, service to the community, personal character and writing ability. Financial need is not a consideration. Award amounts range from \$500 to \$3,000. <u>https://www. hqafsa.org/scholarships.html</u> The *Navy-Marine Corps Relief Society* provides financial support to U.S. Navy and Marine Corps personnel and their families. In addition to a number of interest-free loans for service members and their families, the Relief Society offers the following programs for the college-bound dependents of Navy and Marine Corps personnel. <u>https://www.nmcrs.</u> <u>org/pages/education-loans-and-scholarships</u>

The Joseph A, McAlinden Divers Scholarship Program is available to the children or spouses of active-duty U.S. Navy or Marine Corps divers. Students must be studying oceanography, ocean agriculture or aquaculture in an approved college program. Awards range from \$500 to \$3,000, and are determined by financial need. <u>https://www.nmcrs.org/pages/</u> joseph-a.-mcalinden-divers-scholarship-program

The *PHS Commissioned Officers Foundation for the Advancement of Public Health* offers a scholarship program available to high school students sponsored by a member in good standing of the Commissioned Officers Association of the USPHS. The scholarships are funded by active-duty and retired U.S. Public Health service members, local branches of the association, and open to students who are pursuing a career that may relate to any of the Public Health Service professional categories (e.g., physician, dentist, nurse, engineer, etc.). <u>https://www.phscof. org/dependent-scholarship.html.</u>

Respecting the U.S. Flag

"I pledge allegiance to the flag of the United States of America and to the Republic for which it stands, one Nation under God, indivisible, with liberty and justice for all."

Important Things to Remember

The Pledge of Allegiance to the Flag should be rendered by standing at attention and facing the flag, with the right hand over the heart. If not in uniform, a person should remove his or her hat with the right hand and hold it near the left shoulder, with the hand over the heart. Persons in uniform should remain silent, face the flag, and render the military salute.

Display the U.S. Flag every day, but especially on national and state holidays. On Memorial Day, the flag is flown at half-staff in the forenoon (sunrise until noon), then raised to its normal position at the top of the staff. When raising the flag to half-staff, first raise it to the top of the staff, then lower it half-way. When lowering a flag that has been flying at half-staff, first raise it to the top of the staff, then lower it all the way. The U.S. flag should be displayed on or near the main building of every public institution, in or near every school on school days, and in or near every polling place on election days. Always hoist the U.S. flag in a brisk manner; lower it slowly.

Things to Avoid

Never show disrespect to the U.S. Flag. Never dip (lower quickly and then raise) the U.S. Flag to any person or thing. Regimental colors, state flags and organization or institutional flags are dipped as a mark of honor. Never display the U.S. Flag with the field of stars at the bottom, except as a distress signal. Never let the U.S. Flag touch anything beneath it — ground, floor, water or merchandise. Never carry the U.S. flag horizontally, but always aloft and free.

Always allow the U.S. Flag to fall free — never use the U.S. Flag as drapery, festooned, drawn back or up in folds. For draping platforms and decoration in general, use blue, white and red bunting. Always arrange the bunting with blue above, the white in the middle and the red below. Never fasten, display, use or store the U.S. Flag in a manner that will permit it to be easily torn, soiled or damaged in any way. Never use the U.S. Flag as a covering or drape for a ceiling. Never place anything on the U.S. Flag and never have placed upon it (or on any part of it or attached to it) any mark, insignia, letter, word, figure, design, picture or drawing of any nature.

The U.S. Flag should not be embroidered on such articles as cushions, handkerchiefs and the like; printed or otherwise impressed on paper napkins or boxes, or anything that is designed for temporary use and discarded; or used as any portion of a costume or athletic uniform. However, a flag patch may be affixed to the uniform of military personnel, fire fighters, police officers and members of patriotic organizations. Advertising signs should not be fastened to a staff from which the flag is flown.

Learn more about the U.S. Flag Code at <u>www.usflag.org/uscode36.html</u>.

Folding the Flag

hen the U.S. Flag is no longer in suitable condition for display, it should be destroyed in a dignified manner -- preferably by burning. Many Veterans groups perform this service with dignified, respectful flag retirement ceremonies.

When your flag isn't on display, fold it into a triangular shape and store in a safe place to show your respect. Here's how to do it:

What You Need

A U.S. Flag and another person to help fold it.

Follow These Steps

Start by holding the flag parallel to the ground, at waist-level, making sure to keep it taut.

Fold it in half, length-wise, so that the Union (that's the part with the stars) faces the ground.

Now fold it in half again. The stars should now face out from both sides of the flag.

Tip: As you're folding, make sure the crease is perfectly aligned. You can also smooth it out with your hand to get rid of any air bubbles.

Now you're ready to start folding the triangles. While your partner holds the flag taut, take the left-hand corner on the end opposite from the stars and fold it up on top of the flag so that the edge is parallel to the right-hand side. The stripes should now run perpendicular to each other, forming a triangle.

Now take the outermost point of the triangle's edge, and fold it over the flag. Continue to do this until the stripes meet the stars. Try to make the folds as tight as possible.

Tuck the remaining flap into the slot formed between the stars and stripes.

You now have a perfectly folded flag that will fit neatly in any drawer.

Watch a "Flag-Folding Ceremony" video, performed by members of the U.S. Marine Corps at <u>https://www.youtube.com/watch?v=ZVYYdOQ8RvM</u>.


Meaning of Flag-Folding Ceremony

The U.S. Flag-folding ceremony represents religious principles that guided the founders of our nation.

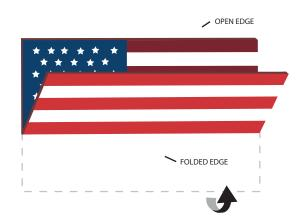
The portion of the flag denoting honor is the canton of blue containing the stars that represent our 50 states. The canton field of blue dresses from left to right and is inverted only when draped as a pall on the casket of a Veteran who has served our country honorably.

In the U.S. Armed Forces, at the ceremony of retreat, the flag is lowered, folded in a triangle fold and kept under watch throughout the night as a tribute to our nation's dead. The next morning it is brought out and, with the accompanying sound of reveille, is raised on the flagpole. Flag etiquette is an important part of the American tradition that ensures the Stars and Stripes are treated with the dignity it deserves. Established by Congress in 1942, the official U.S. Flag Code created guidelines for the care and display of the flag. Although it does not describe an official method for folding the flag, the rules do state that you should never store a flag in a way where it can get torn, soiled or damaged. You should also never let the flag touch anything beneath it, such as the ground or floor.

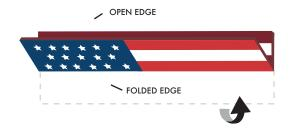
Over time, a triangular shape has become the traditional way to fold the flag and store it in a safe manner. The exact origin of this specific procedure is unknown, but it may trace back to the Gold Star Mothers of America or the United States Air Force Academy.



Hold the flag waist-high with a partner; the flag should be parallel with the ground.



Bring the upper and lower halves of the flag together, folding it lengthwise in half.



Fold the flag lengthwise again, bringing the lower half up to the top. The field of stars should be visible on the left side.



Bring the striped corner of the folded edge up to meet the top edge of the flag, making a small triangle.



Fold the triangle over itself, making the triangle point inward. Continue triangular folding.



The triangular folding continues until the entire length of the flag is folded.

16 | National Committee

2020 Veterans Day National Committee

Honorary Chairman The Honorable Donald Trump President of the United States

Chairman The Honorable Robert Wilkie Secretary of Veterans Affairs Vice Chairman The Honorable James Hutton Assistant Secretary of Public and Intergovernmental Affairs

Members

American G.I. Forum
Blinded Veterans Asso
Congressional Medal
Jewish War Veterans
Marine Corps League
Military Order of the F
Paralyzed Veterans of
The Retired Enlisted A

Air Force Accociation

Blinded Veterans Association
Congressional Medal of Honor Society
Jewish War Veterans of the USA
Marine Corps League
Military Order of the Purple Heart of the USA, Inc.
Paralyzed Veterans of America
The Retired Enlisted Association

AMVETS Catholic War Veterans, USA Disabled American Veterans Korean War Veterans Association Military Chaplains Association of the USA Military Order of the World Wars Polish Legion of American Veterans, USA Veterans of Foreign Wars of the United States

Associate Members

AIF FORCE ASSOCIATION
American Ex-Prisoners of War
American Red Cross
Blue Star Mothers of America
Enlisted Association of the National Guard
The Independence Fund
Marine Corps Reserve Association
Navy Seabee Veterans of America
US Coast Guard Chief Petty Officer Association
Student Veterans of America
Wounded Warrior Project

American Defenders of Bataan & Corregidor *(Emeritus)* American Gold Star Mothers, Inc. Association of the United States Navy Bowlers to Veterans Link Gold Star Wives of America, Inc. Japanese American Veterans Association National Association of State Directors of Veterans Affairs National Association of the State Veterans Homes Reserve Organization of America Women's Army Corps Veterans Association *(Emeritus)*

The Veterans Day Teachers Resource Guide is published in honor of U.S. Veterans by the **VETERANS DAY NATIONAL COMMITTEE** Department of Veterans Affairs Office of Public and Intergovernmental Affairs 810 Vermont Avenue, N.W. Washington, DC 20420

http://www.va.gov/vetsday

Department of Veterans Affairs