

INPATIENT MEDICATIONS

PHARMACIST'S USER MANUAL

Version 5.0 December 1997

(Revised October 2016)

Revision History

Date	Revised Pages	Patch Number	Description
10/2016	<u>i-x</u>	PSJ*5*317	Updated Revision History and Table of Contents
	<u>13</u>		Added Hidden action - 'PD' action.
	<u>27</u>		Added PADE Stock and Ward Stock Items
	<u>51</u>		Added Inpatient Order Entry profile - 'PD' flag.
	<u>80</u>		Added Januari and Orden France and The Added Januari and The Added Januari and Orden France and The Added Januari and The Add
	<u>212</u>		Added Inpatient Order Entry profile - 'PD' flag. Added Drug IEN and PADE Stock Item Indicator
			(S. Soldan PM; R.Walters, Tech Writer)
08/2016	i-x	PSJ*5*315	Updated Revision History and Table of Contents
	9-12		Added Administration History for Orderable Items report and Activity Log Report to section 3.2. Hidden Actions.
	33-34		Added information about new Duration of Administration
			prompt for medications requiring removal related to PSJ OE option.
	190		Added information about new Duration of Administration prompt for medications requiring removal related to PSJ ECO
			option.
	311		Updated Index
0.5/201.5		2011	(D. Connolly, PM; E. Phelps, R. Walters, Tech Writers)
06/2016	i-x	PSJ*5*313	Updated Revision History and Table of Contents
	64		Added Note to Section 4.1.5.7 Finish regarding IV Additive and table showing Multiple IV Additive Orderable Items
	126		Documented section 4.2.4.7 Finish regarding IV additive and table showing Multiple IV Additive Orderable Items
	282-283		Added Examples 3 and 4 showing Inactivation date for IVAdditives and IV Solutions Lookup (A. Zak, Analyst; T. Nixon; L. Ramos, Technical Writer)
05/2016	I	PSJ*5*281	Updated Revision History
	viii-x		Update Table of Contents
	25, 26, 35, 51,		Updated screen captures
	52, 53, 87,		Add/update/remove
	139, 140, 141,		Add OI & DD Enh Order Check
	143, 144, 145,		Add Allergy Order Check
	146, 147, 148,		Edits made in 4.3.1, added sections 4.3.1.1 and 4.3.1.2
	149, 150,		Add Clinical Reminders Order Check
	151, 152,		Update Glossary
	153, 154,		Update Index
	155, 156,		(H. Cross, PM; M.Danneeru, Tech Writer)

i

Date	Revised Pages	Patch Number	Description
	157, 158,		
	161,		
	163,164,		
	167,		
	168, 169,		
	170, 171,		
	172, 173		
	175,176,		
	178, 179,		
	289, 290,		
	299, 301		
03/2014	All	PSJ*5*252	Renumbered all pages
	i-vi, vii-x		Revision History & Table of Contents
	1		Added to the Related Manuals
	18, 23, 28, 32,		Add, remove, update content
	77-78, 123-		
	124, 129, 137,		
	141, 147-151, 271-272		
	79		Added BOTTLE
	42, 52,		Update screen
	138-143, 158,		opulie sereen
	160-164		
	99		Updated hyperlinks
	279, 281, 282		Updated Glossary
	287-291		Updated Index
	166		Added 4.3.8. Dosing Order Checks
	144		Updated last paragraph
	124	PSJ*5*297	Updated IV Fluid text
	125	Remedy	Moved section 4.2.4.8
		Ticket 844215	(C. Powell, PM; S. Heiress, Tech Writer)
12/2013	i-v, 69, 69a-	PSJ*5*279	Added IV Bag Logic, Infusion Rate T@0, Pre-Exchange
	69b, 93a-93f,		Report, and Missing Dose Request Printer functionalities.
	124cc, 124nn- 124oo, 227, 242-243		Updated Glossary and Index
	212 273		(R. Santos, PM; B. Thomas, Tech Writer)

Date	Revised	Patch	Description
Date	Pages	Number	Description
04/2013	i-ix, 11, 12-	PSJ*5*275	Updated Revision History
	12a, 13, 17,		Updated Table of Contents
	63, 64-64a,		Added Clinic Order functionality
	65-66, 117- 118, 124cc-		(R. Singer, PM; B. Thomas, Tech Writer)
	124pp, 153-		(K. Singer, 1 W., D. Thomas, Teen Wheel)
	154, 174, 176,		
	244-245		
01/2013	i	PSJ*5*260,	Updated Revision History
	vii	PSJ*5*268	Updated Table of Contents
	xi, xii		Update Menu Trees
	9		Added DA & CK menu option to table
	10, 21		Corrected label for OCI
	11, 63		Added Check Drug Interaction to the Unit Dose & IV menus.
	15, 15a, 16,		Updated screens for Creatinine Clearance (CrCl) and Body
	17b, 27-28b,		Surface Area (BSA), when available, to the header area of
	35, 36b, 37-		Patient and Medication Profile displays
	38, 40, 45, 53,		
	59, 62, 62b,		
	65, 73, 81-		
	84, 96, 98, 103, 113, 120,		
	120b, 122,		
	124a, 124d,		
	124i, 136,		
	137, 149, 153,		
	158-161, 175,		
	180, 187, 190,		
	195, 196b,		
	203, 206, 210		
	124f-124f2		
	124f2,		Added information regarding clinic orders
	124k-124q		Drug Allergy updates
	124z-124bb		Drug Anergy updates
	224		Added new section for Check Drug Interaction
	225-238		Added Hidden Action DA & CK, and updated OCI
	239-246		Updated Glossary
			Updated Index
			(G. Tucker, PM; S. Heiress, Tech Writer)
09/2012	i-vii, 12, 12a-	PSJ*5*267	Added No Allergy Assessment logic
07/2012	12b, 14, 14a-	155 5 207	1 Added 140 / Micrey / Essessiment Togic
	14b,		
	17, 17a-17b,		
	25b-25d, 27,		
	28, 28a-28b,		Hadada Garada Hadamada aya (Od. D. d. L.C.
	29, 55, 64,		Updated Special Instructions/Other Print Info

Date	Revised Pages	Patch Number	Description
	64a-64b, 66, 66a-66b, 71, 71a-71b, 119, 119a-119b, 231		(R. Singer, PM; B. Thomas, Tech Writer)
01/2012	i, v-vii, 10, 21 25 29 42a, 49, 56, 56a, 75, 89, 99, 106-106b 124c	PSJ*5*254	Updated Table of Contents Added Order Checks/Interventions (OCI) to "Hidden Actions" section Defined OCI Indicator Updated Schedule Type text Updated text under Interventions Menu Updated Pharmacy Interventions for Edit, Renew, and Finish orders for Unit dose and IV
	124f-124g 124k-124l 124x 124y-124z 224, 228, 232, 233, 234 239-244		Added note to Drug-Drug Interactions Added note to Drug-Allergy Interactions Updated Allergy/ADR Example Order Checks Added "Display Pharmacist Intervention" section Defined Historical Overrides/Interventions Updated Glossary
09/2011	58	PSJ*5*235	Updated Index (R. Singer PM, C Bernier Tech Writer) Updated 'Note' section regarding Expected First Dose
07/2011	i, 16 246	PSJ*5*243	Update Revision History Update Index Revised the existing display in the <i>Non-Verified/Pending Orders</i> [PSJU VBW] option from a pure alphabetic listing of patient names, to a categorized listing by priority. Added "priority" to Index. (N. Goyal, PM; E. Phelps/John Owczarzak, Tech Writers)
04/2011	i v-vii 9 15-15b 17 19 20 21 27-28 30 31 32 33	PSJ*5*181	Updated Revision History Updated Table of Contents New: Intervention Menu New: Example: Ward Group Sort option ^OTHER for Patient and Example: Ward Group Sort option ^OTHER for Order Updated: Example: Patient Information Screen Update: "Select DRUG" Note was updated Updated: Example: Dispense Drug with Possible Dosages and Example: Dispense Drug with Local Possible Dosages Updated: Example: New Order Entry Updated: Example: New Intervention Updated: Example: Edit an Intervention Updated: Example: Delete an Intervention Updated: Example: View an Intervention

Date	Revised Pages	Patch Number	Description	
	34		Updated: Example: Print an Intervention	
	35-36b		New: Discontinued Codes and Example of Inpatient Order	
			Entry	
	37		New: Example: Patient Information	
	40		Updated: 4.1.5.1 Discontinue	
	41		Updated: Example: Discontinue an Order (continued)	
	46		Updated: Example: Verify an Order (continued)	
	61-62b		Updated: 4.1.8 Inpatient Profile, Discontinued Codes, & example	
	65		Updated: Example: Patient Information	
	66		Updated: Example: Patient Record	
	67		Updated: Example: Patient Information	
	73-74		Updated: Example: New Order Entry	
	76		Updated: Example: New Intervention	
	77		Updated: Example: Edit an Intervention	
	78		Updated: Example: Delete an Intervention	
	79		Updated: Example: View an Intervention	
	80		Updated: Example: Print an Intervention	
	81		Updated: 4.2.3.5 View Profile	
	83		Updated: Example: Patient Information	
	98		Updated: 4.1.5.4 Hold	
	118		Updated text	
	120-120b		Updated: 4.2.7. Inpatient Profile, Discontinued Codes, & example	
	122		Updated: Example: Inpatient Profile	
	123-124v		Updated: 4.3. Order Checks	
	123-1247		Added Note	
	136		Updated: Example: Extra Units Dispensed Report	
	137		Updated: Example: Reporting Medication Returns	
	153		Updated: Example: Patient Profile	
	190		Updated: Example: Extended Patient Profile Report	
	192a-192b		Updated: 8.1.5. Patients on Specific Drug(s)	
	194-195		Updated: Example: IV Individual Labels	
	196-196d		New: Example: IV Individual Labels (Print New Labels)	
	219-220		New: 10. CPRS Order Checks – How They Work	
	221-222		New: 11. Error Messages	
	223-238		Updated: Glossary page numbering	
	239-246		Updated: Index & page numbering	
			(C. Flegel, developer; S. Heiress, Tech Writer)	
9/2010	i-ii, 174	PSJ*5*232	Deleted paragraph referring to Start/Stop date prompts of	
-			Action Profile #1 option as this is not how the option works.	
			(A. Scott, PM; G. Werner, Tech Writer)	

Date	Revised Pages	Patch Number	Description
06/2010	i-v,	PSJ*5*113	Added new Order Validation Requirements.
	33-34,		Removed Duplicate Order Check Enhancement functionality,
	25a-25d,		(removed in a prior patch).
	124a-124b,		
	124e-124f,		(R. Singer, DM, B. Thomas, Tech Writer)
02/2010	239-241 i-ii, iv-v,	PSJ*5*214	Undeted Table of Contents to include new sections. Added
02/2010	1-11, 1V-V, 192a-b, 214a-	PSJ**5**214	Updated Table of Contents to include new sections. Added new sections 8.1.5 and 8.2.4 to reference <i>Patients on Specific</i>
	b, 239-241		Drug(s) option that is now commonly used by pharmacists
	0, 20, 2.1		who may have been assigned this option directly and not as
			part of the Supervisor's Menu. Added Patients on Specific
			Drug(s) option to the Index.
			(C. Willette, DM; R. Silverman/D. Dertien, Tech Writer)
12/2009	56, 56a, 56b	PSJ*5*222	Added description of warning displayed when finishing a
	iii		Complex Unit Dose Order with overlapping admin times.
			Corrected page numbers in Table of Contents.
			(E. Wright, PM; R. Sutton, Tech Writer)
07/2009	43	PSJ*5*215	When Dispense Drug is edited for an active Unit Dose, an
			entry is added to the activity log.
0.5 (5.0.0.0			(G. Tucker, PM; S. B. Scudder, Tech Writer)
02/2009	226	PSJ*5*196	Update to IV Duration
00/2000	::: 20 27 54	PSJ*5*134	(A. Scott, PM; G. Werner, Tech Writer) Inpatient Medication Route changes added, plus details on IV
08/2008	iii, 20-27, 54, 68-76, 94-95,	PSJ**5*154	type changes for infusion orders from CPRS, pending renewal
	104-106, 236,		functions, and expected first dose changes.
	240-241		(S. Templeton, PM; G. O'Connor, Tech Writer)
10/2007	iii, 124	PSJ*5*175	Modified outpatient header text for display of duplicate orders.
	a-d		Added new functionality to Duplicate Drug and Duplicate
	5, 17-18, 27-		Class Order Check definitions.
	28,	PSJ*5*160	Modifications for remote allergies, to ensure all allergies are
	30-34, 37-38,		included when doing order checks using VA Drug Class;
	65-68,		Analgesic order checks match against specific class only;
	76-80, 83-84, 119-		check for remote data interoperability performed when
	120, 123-124,		entering patient's chart; and list of remote allergies added to
	149-150, 195-		Patient Information screen.
	196,		(R. Singer, PM; E. Phelps/C. Varney, Tech Writer)
	209-210		
07/2007	155a-155b,	PSJ*5*145	On 24-Hour, 7-Day, and 14-Day MAR Reports, added prompt
	162a-162b,		to include Clinic Orders when printing by Ward or Ward
	168a-168b		Group. Also added prompt to include Ward Orders when
			printing by Clinic or Clinic Group. (P. Singar, P.M. F. Pholog, Took, Writer)
05/2007	25	PSJ*5*120	(R. Singer, PM; E. Phelps, Tech. Writer) Modified Inpatient Medications V. 5.0 to consider the duration
03/2007	23	133 3 120	the same way as all other stop date parameters, rather than as
			an override.
			(R. Singer, PM, E. Phelps, Tech. Writer)

Date	Revised Pages	Patch Number	Description	
12/2005	1,	PSJ*5*146	Remote Data Interoperability (RDI) Project: Removed document revision dates in Section 1. Introduction. Updated Section 4.3. Order Checks to include new functionality for checking allergies, drug reactions, and interactions. (E. Williamson, PM; M. Newman, Tech. Writer)	
	124-124b			
03/2005	iv-vii,	PSJ*5*112	Updated TOC to correct Index page number. (p. iv)	
	114-116, 223,		In Unit Dose Menu Tree, changed Clinic Stop Dates to Clinic Definition. (p. v)	
	236-241		In Section 1., Introduction, updated revision dates and added reference to Release Notes. (p. 1)	
			In Sections 4.2.5.1., 4.2.5.3., and 4.2.5.3., added a sentence that refers to the IMO parameter NUMBER OF DAYS UNTIL STOP from the CLINIC DEFINITION file. (p.114-116) Updated Glossary; added definition for CLINIC DEFINITION File. (p. 223) Updated Index; added CLINIC DEFINITION file and Inpatient Medication Orders for Outpatients page number references; reflowed all following Index pages. (p. 236-241)	
			(S. Templeton, PM, R. Singer, PM, M. Newman, Tech. Writer)	
01/2005	All	PSJ*5*111	Reissued entire document to include updates for Inpatient Medication Orders for Outpatients and Non-Standard Schedules.	
			(S. Templeton, PM, R. Singer, PM, M. Newman, Tech. Writer)	

Table of Contents

1.	Introduction	1
2.	Orientation	3
3.	List Manager	5
	3.1. Using List Manager	6
	3.2. Hidden Actions	
4.	Order Options	15
	4.1. Unit Dose Medications Option	
	4.1.1. Order Entry	
	4.1.2. Non-Verified/Pending Orders	
	4.1.3. Inpatient Order Entry	23
	4.1.4. Patient Actions	25
	4.1.5. Order Actions	
	4.1.6. Discontinue All of a Patient's Orders	
	4.1.7. Hold All of a Patient's Orders	
	4.1.8. Inpatient Profile	
	4.1.9. PADE Main Menu Option	
	4.2. IV Menu Option	80
	4.2.1. Order Entry (IV)	81
	4.2.2. Inpatient Order Entry	
	4.2.3. Patient Actions	
	4.2.4. Order Actions	
	4.2.5. IV Types	
	4.2.6. Profile (IV)	
	4.2.7. Inpatient Profile	
	4.3. Order Checks	145
	4.3.1. Allergy Order Checks	
	4.3.2. Clinical Reminder Order Checks	162
	4.3.3. Clinic Orders	
	4.3.4. Inpatient Duplicate Therapy Warning	
	4.3.5. Discontinuing Multiple Inpatient Orders	
	4.3.6. Allergy/ADR Example Order Checks	
	4.3.7. Sample Drug/Drug Interactions	
	4.3.8. Sample Therapeutic Order Check Displays	
	4.3.9. Display of Provider Overrides and Pharmacist Interventions	
	4.3.10. Dosing Order Checks	
	4.4. Check Drug Interactions	
	4.5. Pharmacy - Edit Clinic Med Orders Start Date/Time	
	4.5.1. Search Med Orders Date Entry	
	4.5.2. Search by Clinic, Clinic Group or Patient	
	4.5.3. Select Patient from Clinic	
	4.5.4. View Patient Clinic Order Entry Profile	194

	4.5.5. Entering a New Start Date/Time	198
	4.5.6. Order Entry View with New Start Date	
	4.5.7. New Start Date Update Confirmation	
	4.5.8. Conditional Messages Displaying after New Start Date	
	4.5.9. Conditional Messages Displaying after Selection of Orders	201
5.	Maintenance Options	206
	5.1. Unit Dose	206
	5.1.1. Edit Inpatient User Parameters	
	5.1.2. Edit Patient's Default Stop Date	206
	5.2. IV	207
	5.2.1. Change Report/Label Devices (IV)	
	5.2.2. Change to Another IV Room (IV)	207
6.	PIck List Menu	208
	6.1. PIck List	208
	6.2. ENter Units Dispensed	213
	6.3. EXtra Units Dispensed	215
	6.4. Report Returns	216
	6.5. Reprint Pick List	216
	6.6. Send Pick List To ATC	218
	6.7. Update Pick List	218
7.	Production Options	221
	7.1. Ward List (IV)	221
	7.2. Update Daily Ward List (IV)	222
	7.3. Manufacturing List (IV)	223
	7.4. RETurns and Destroyed Entry (IV)	225
	7.5. Barcode ID – Return and Destroy (IV)	228
8.	Output Options	229
	8.1. Unit Dose	229
	8.1.1. PAtient Profile (Unit Dose)	229
	8.1.2. Reports Menu	
	8.1.3. Align Labels (Unit Dose)	265
	8.1.4. Label Print/Reprint	
	8.1.5. Patients on Specific Drug(s)	266
	8.2. IV	268
	8.2.1. Label Menu (IV)	
	8.2.2. REPorts (IV)	
	8.2.3. SUSpense Functions (IV)	283
9.	Inquiries Options	289
	9.1. Unit Dose	289
	9.1.1 INOuiries Menu	289

13.	Index	312
12.	Glossary	298
	11.1. Error Information	296
11.	Error Messages	
	10.1. Order Check Data Caching	294
10.	CPRS Order Checks – How They Work	294
	9.2.1. Drug Inquiry (IV)	290
	9.2. IV	290
	9.1.2. Dispense Drug Look-Up	289

(This page included for two-sided copying.)

Since the documentation is arranged in a topic oriented format and the screen options are not, a menu tree is provided below for the newer users who may need help finding the explanations to the options.

Unit Dose Menu Tree Topic-Oriented Section

	Align Labels (Unit Dose)	Output Options
	Clinic Definition	Maintenance Options
	Discontinue All of a Patient's Orders	Order Options
EUP	Edit Inpatient User Parameters	Maintenance Options
ESD	Edit Patient's Default Stop Date	Maintenance Options
	Hold All of a Patient's Orders	Order Options
IOE	Inpatient Order Entry	Order Options
IPF	Inpatient Profile	Order Options
	Check Drug Interaction	Order Options
	INQuiries Menu	
	Dispense Drug Look-Up	Inquiries Options
	Standard Schedules	Inquiries Options
	Label Print/Reprint	Output Options
	Non-Verified/Pending Orders	Order Options
	Order Entry	Order Options
	PAtient Profile (Unit Dose)	Output Options
	PIck List Menu	Pick List Menu
	ENter Units Dispensed	Pick List Menu
	EXtra Units Dispensed	Pick List Menu
	PIck List	Pick List Menu
	Report Returns	Pick List Menu
	Reprint Pick List	Pick List Menu
	Send Pick List to ATC	Pick List Menu
	Update Pick List	Pick List Menu
	Reports Menu	Output Options
	7 Day MAR	Output Options
	14 Day MAR	Output Options
	24 Hour MAR	Output Options
	Action Profile #1	Output Options
	Action Profile #2	Output Options
	AUthorized Absence/Discharge Summary	Output Options
	Extra Units Dispensed Report	Output Options
	Free Text Dosage Report	Output Options
	INpatient Stop Order Notices	Output Options
	Medications Due Worksheet	Output Options
	Patient Profile (Extended)	Output Options

IV Menu Tree Topic Oriented Section

CRL	Change Report/Label Devices (IV)	Maintenance Options
CIR	Change to Another IV Room (IV)	Maintenance Options
	Drug Inquiry (IV)	Inquiries Options
IOE	Inpatient Order Entry	Order Options
IPF	Inpatient Profile	Order Options
	Check Drug Interaction	Order Options
	Barcode ID – Return and Destroy (IV)	Production Options
	Label Menu (IV)	Output Options
	Align Labels (IV)	Output Options
	Individual Labels (IV)	Output Options
	Scheduled Labels (IV)	Output Options
	Reprint Scheduled Labels (IV)	Output Options
	Test Control Codes (IV)	Output Options
	Manufacturing List (IV)	Production Options
	Order Entry (IV)	Order Options
	Profile (IV)	Order Options
	REPorts (IV)	Output Options
	Active Order List (IV)	Output Options
	Inpatient Stop Order Notices	Output Options
	IV Drug Formulary Report (IV)	Output Options
	Patient Profile Report (IV)	Output Options
	Renewal List (IV)	Output Options
	RETurns and Destroyed Entry (IV)	Production Options
	SUSpense Functions (IV)	Output Options
	Delete Labels From Suspense (IV)	Output Options
	Individual Order Suspension (IV)	Output Options
	Labels from Suspense (IV)	Output Options
	Manufacturing Record for Suspense (IV)	Output Options
	Reprint Labels from Suspense (IV)	Output Options
	Suspense List (IV)	Output Options
	Update Daily Ward List (IV)	Production Options
	Ward List (IV)	Production Options

1. Introduction

The Inpatient Medications package provides a method of management, dispensing, and administration of inpatient drugs within the hospital. Inpatient Medications combines clinical and patient information that allows each medical center to enter orders for patients, dispense medications by means of Pick Lists, print labels, create Medication Administration Records (MARs), and create Management Reports. Inpatient Medications also interacts with the Computerized Patient Record System (CPRS) and the Bar Code Medication Administration (BCMA) packages to provide more comprehensive patient care.

This user manual is written for the Pharmacy Staff, the Automated Data Processing Application Coordinator (ADPAC), and other healthcare staff for managing, dispensing, and administering medications to the patients within the hospital. The main text of the manual outlines patients' ordering options for new and existing orders, editing options, output options, and inquiry options. It also outlines options available under the Pick List actions.

The Inpatient Medications documentation is comprised of several manuals. These manuals are written as modular components and can be distributed independently and are listed below.

Nurse's User Manual V. 5.0 Pharmacist's User Manual V. 5.0 Supervisor's User Manual V. 5.0 Technical Manual/Security Guide V. 5.0 Pharmacy Ordering Enhancements (POE) Phase 2 Release Notes V. 1.0 Pharmacy Ordering Enhancements (POE) Phase 2 Installation Guide V. 1.0 Dosing Order Check User Manual

VistA to MOCHA Interface Document

(This page included for two-sided copying.)

2. Orientation

Within this documentation, several notations need to be outlined.

• Menu options will be italicized.

Example: *Inpatient Order Entry* indicates a menu option.

• Screen prompts will be denoted with quotation marks around them.

Example: "Select DRUG:" indicates a screen prompt.

• Responses in bold face indicate what the user is to type in.

Example: Printing a MAR report by group (**G**), by ward (**W**), clinic (**C**), or patient (**P**).

• Text centered between epresents a keyboard key that needs to be pressed in order for the system to capture a user response or move the cursor to another field. **Enter>** indicates that the Enter key (or Return key on some keyboards) must be pressed. **Tab>** indicates that the Tab key must be pressed.

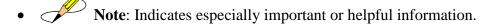
Example: Press **<Tab>** to move the cursor to the next field.

Press **<Enter>** to select the default.

• Text depicted with a black background, displayed in a screen capture, designates reverse video or blinking text on the screen.

Example:

(9) Admin Times: 01-09-15-20
*(10) Provider: PSJPROVIDER, ONE



• Options are locked with a particular security key. The user must hold the particular security key to be able to perform the menu option.

Example: All options under the *PIck List Menu* option are locked with the PSJU PL key.

• Some of the menu options have several letters that are capitalized. By entering in the letters and pressing **Enter**>, the user can go directly to that menu option (the letters do not have to be entered as capital letters).

Example: From the *Unit Dose Medications* option: the user can enter **INQ** and proceed directly into the *INQuiries Menu* option.

- ?, ??, ??? One, two, or three question marks can be entered at any of the prompts for on-line help. One question mark elicits a brief statement of what information is appropriate for the prompt. Two question marks provide more help, plus the hidden actions and three question marks will provide more detailed help, including a list of possible answers, if appropriate.
- ^ Caret (arrow or a circumflex) and pressing **Enter>** can be used to exit the current option.

3. List Manager

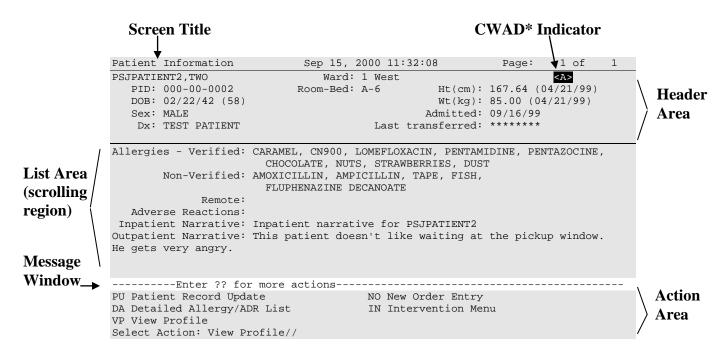
The new screen, which was designed using List Manager, has dramatically changed from the previous release.

This new screen will give the user:

- More pertinent information
- Easier accessibility to vital reports and areas of a patient's chart the user may wish to see.

Please take the time to read over the explanation of the screen and the actions that can now be executed at the touch of a button. This type of preparation before using List Manager is effective in saving time and effort.

Inpatient List Manager



^{*} Crises, Warnings, Allergies, and Directives (CWAD)

Screen Title: The screen title changes according to what type of information List Manager is displaying (e.g., Patient Information, Non-Verified Order, Inpatient Order Entry, etc).

CWAD Indicator: This indicator will display when the crises, warnings, allergies, and directives information has been entered for the patient. (This information is entered via the Text Integration Utilities (TIU) package.) When the patient has Allergy/Adverse Drug Reaction (ADR) data defined, an "<A>" is displayed to the right of the ward location to alert the user of the existence of this information.

Note: This data may be displayed using the Detailed Allergy/ADR List action). Crises, warnings, and directives are displayed respectively, "<C>","<W>","<D>". This data may be displayed using the CWAD hidden action). Any combination of the four indicators can display.

Header Area: The header area is a "fixed" (non-scrollable) area that displays the patient's demographic information. This also includes information about the patient's current admission. The status and type of order are displayed in the top left corner of the heading, and will include the priority (if defined) for pending orders.

List Area: (scrolling region): This is the section that will scroll (like the previous version) and display the information that an action can be taken on. The Allergies/Reactions line includes non-verified and verified Allergy/ADR information as defined in the Allergy package. The allergy data is sorted by type (DRUG, OTHER, FOOD). If no data is found for a category, the heading for that category is not displayed. The Inpatient and Outpatient Narrative lines may be used by the inpatient pharmacy staff to display information specific to the current admission for the patient.

Message Window: This section displays a plus sign (+), if the list is longer than one screen, and informational text (e.g., Enter ?? for more actions). If the plus sign is entered at the action prompt, List Manager will "jump" forward to the next screen. The plus sign is only a valid action if it is displayed in the message window.

Action Area: The list of valid actions available to the user display in this area of the screen. If a double question mark (??) is entered at the "Select Action:" prompt, a "hidden" list of additional actions that are available will be displayed.

3.1. Using List Manager

List Manager is a tool designed so that a list of items can be presented to the user for an action.

For Inpatient Pharmacy, the List Manager gives the user the following:

- Capability to browse through a list of orders
- Capability to take action(s) against those items

- Capability to print MARs, labels, and profiles from within the *Inpatient Order Entry* option
- Capability to select a different option than the one being displayed.

3.2. Hidden Actions

A double question mark (??) can be entered at the "Select Action:" prompt for a list of all actions available. Typing the name(s) or synonym(s) at the "Select Action:" prompt enters the actions.

The following is a list of generic List Manager actions with a brief description. The synonym for each action is shown, followed by the action name and description.

Synonym	<u>Action</u>	<u>Description</u>
+	Next Screen	Move to the next screen
-	Previous Screen	Move to the previous screen
UP	Up a Line	Move up one line
DN	Down a line	Move down one line
FS	First Screen	Move to the first screen
LS	Last Screen	Move to the last screen
GO	Go to Page	Move to any selected page in the list
RD	Re Display Screen	Redisplay the current screen
PS	Print Screen	Prints the header and the portion of the list currently displayed
PT	Print List	Prints the list of entries currently displayed
SL	Search List	Finds selected text in list of entries
Q	Quit	Exits the screen
ADPL	Auto Display (On/Off)	Toggles the menu of actions to be displayed/not displayed automatically
Synonym	<u>Action</u>	<u>Description</u>
>	Shift View to Right	Shifts the view on the screen to the right
<	Shift View to Left	Shifts the view on the screen to the left

The following is a list of Inpatient Medications specific hidden actions with a brief description. The synonym for each action is shown followed by the action name and description.

Synonym	<u>Action</u>	Description
MAR	MAR Menu	Displays the MAR Menu
24	24 Hour MAR	Shows the 24 Hour MAR
7	7 Day MAR	Shows the 7 Day MAR
14	14 Day MAR	Shows the 14 Day MAR
MD	Medications Due Worksheet	Shows the Worksheet

Synonym	Action	<u>Description</u>
LBL	Label Print/Reprint	Displays the Label Print/Reprint Menu
ALUD	Align Labels (Unit Dose)	Aligns the MAR label stock on a printer
LPUD	Label Print/Reprint	Allows print or reprint of a MAR label
ALIV	Align Labels (IV)	Aligns the IV bag label stock on a printer
ILIV	Individual Labels (IV)	Allows print or reprint of an IV bag label
SLIV RSIV	Scheduled Labels (IV)	Allows print of the scheduled IV bag labels
KSIV	Reprint Scheduled Labels (IV)	Allows reprint of scheduled IV bag labels
OTH	Other Pharmacy Options	Displays more pharmacy options
PIC	Pick List Menu	Displays the Pick List Menu
EN	Enter Units Dispensed	Allows entry of the units actually dispensed
		for a Unit Dose order
EX	Extra Units Dispensed	Allows entry of extra units dispensed for a
		Unit Dose order
PL	Pick List	Creates the Pick List report
RRS	Report Returns	Allows the entry of units returned for a Unit
		Dose order
RPL	Reprint Pick List	Allows reprint of a pick list
SND	Send Pick list to ATC	Allows a pick list to be sent to the ATC
		(Automated Tablet Counter)
UP	Update Pick List	Allows an update to a pick list
RET	Returns/Destroyed Menu	Displays the Returns/Destroyed options
RR	Report Returns (UD)	Allows entry of units returned for a Unit
		Dose order
RD	Returns/Destroyed Entry (IV)	Allows entry of units returned or destroyed
		for an order
Synonym	<u>Action</u>	<u>Description</u>
IN	Intervention Menu	Displays, allows actions to be taken on
		orders where interventions are required or
DD O	D .: D . C'I	suggested.
PRO	Patient Profiles	Displays the Patient Profile Menu
IP	Inpatient Medications Profile	Generates an Inpatient Profile for a patient
IV	IV Medications Profile	Generates an IV Profile for a patient
UD OB	Unit Dose Medications Profile	Generates a Unit Dose Profile for a patient
OP	Outpatient Prescriptions	Generates an Outpatient Profile for a patient
AP1	Action Profile #1 Action Profile #2	Generates an Action Profile #1
AP2 EX		Generates an Action Profile #2 Generates an Extended Patient Profile
EX CWAD	Patient Profile (Extended) CWAD Information	
CWAD	CWAD IIIOIIIIation	Displays the crises, warnings, allergies, and directives information on a patient
		unctives information on a patient

<u>Synonym</u>	<u>Action</u>	Description
DA	Display Drug Allergies	displays signs/symptoms of an allergy associated to a med order
CK	Check Interaction	Allows a user to perform order checks against the patient's active medication profile with or without a prospective drug.

The Intervention menu hidden action is available to the Medication Profile and Detailed Order List Manager screens when utilizing the following options:

- *Inpatient Order Entry* [PSJ OE]
- Non-Verified/Pending Orders [PSJU VBW]
- Order Entry [PSJU NE]
- *Order Entry (IV)* [PSJI ORDER]

Administration History for Orderable Items Report

The Administration History for Orderable Items report is available from hidden actions and will show all administrations of an orderable item for all current and previous orders for a patient.

Synonym	<u>Action</u>	<u>Description</u>
AH	Administration History for OI	Displays all administrations of an orderable item for all current and previous orders for a patient.

The hidden action report option displays as "AH Admin History for OI" when two questions marks "??" are entered from the Patient Information or the Unit Dose Order Details screens.

Example: Inpatient Pharmacy Hidden actions

```
The following actions are also available:
+ Next Screen RD Re Display Screen JP Jump to a Patient
- Previous Screen PS Print Screen CO Copy
UP Up a Line PT Print List N Mark Not to be Given
DN Down a Line SL Search List I Mark Incomplete
> Shift View to Right Q Quit DIN Drug Restr/Guide
< Shift View to Left ADPL Auto Display(On/Off) DA Display Drug Allergies
FS First Screen MAR MAR Menu OCI Overrides/Interventions
LS Last Screen LBL Label Print/Reprint IN Intervention Menu
GO Go to Page OTH Other Pharm Options AH Admin History for OI
```

Once the user selects the AH menu selection for Admin History for OI, the report prompts for the number of days to include in the report with a default of 14 days. For example:

"Enter Number of days back to search: (1-99999): 14// ".

The header of the Admin History for OI report will contain the orderable item name and will only print one time at the beginning of the report. The Admin History for OI report body will contain the following:

- date and time of each medication administration
- dosage ordered
- medication route
- schedule
- administration action (i.e., Given, Remove)
- initials of the person who administered or removed the medication
- patient location
- the word "Current" next to the current order.

Example: AH Administration History for OI Report

_	d		Med Route	Schedule	
11/9/2015@08:24 1 PATCH		DRP		ICATION WARD 726-A Q24H-Current	
11/4/2015@07:40 1 PATCH	GIVEN	DRP	7A GENERAL MEDI TRANSDERMAL	ICATION WARD 726-A Q24H-Current	
6/8/2015@14:42 1 PATCH	REMOVE	DRP	7A GENERAL MEDI TRANSDERMAL	ICATION WARD 726-A Q24H	
4/21/2015@14:38 1 PATCH	GIVEN	GN	7A GENERAL MEDI TRANSDERMAL	CATION WARD 726-A Q24H	

Note: running the AH Administration History report will display the following warning message:

"Report not available until install of patch PSB*3.0*83" if the user attempts to run the report prior to the installation of BCMA patch PSB*3.0*83.

Long and Short Activity Log Reports

The user can enter "AL" from the Inpatient Order Entry (PSJ OE option) Active Unit Dose screen to run Short and Long Activity Log reports. These reports will include changes made to the order's Duration of Administration field.

Synonym Action

Description

AL Activity Log

Runs Short and Long Activity Log reports.

Example: Activity Logs Report Option

*(1)Orderable Item: NICOTINE PATCH

Instructions:

*(2)Dosage Ordered: ONE PATCH

Duration: *(3)Start: 11/13/15 09:00

(6) Schedule Type: CONTINUOUS

*(8) Schedule: Q24H (9) Admin Times: 0900 Removal Times: 2100

*(10) Provider: SMITH, JANE [w]

(11) Special Instructions:

__(12) Dispense Drug U/D Inactive Date

+ Enter ?? for more actions

DC Discontinue ED Edit AL Activity Logs

HD Hold RN Renew FL Flag VF (Verify)

Select Item(s): Next Screen// AL Activity Logs

1 - Short Activity Log

2 - Long Activity Log

3 - Dispense Log

4 - History Log

5 - Instructions History

Select LOG to display:

The following screen is an example of a Long or Short Activity Log Report with Duration of Administration changes.

User: SMITH, JANE

Example: Long or Short Activity Log Report

Date: 11/10/15 09:17 User: SMITH, JANE Activity: ORDER VERIFIED BY PHARMACIST

Activity: ORDER EDITED

Date: 11/10/15 09:17

Field: STATUS Old Data: ACTIVE

Date: 11/10/15 09:46 User: SMITH, JANE

Activity: ORDER EDITED Field: STOP DATE/TIME Old Data: 12/01/15 08:00

Date: 11/10/15 09:46 User: SMITH, JANE

Activity: ORDER EDITED

Field: DURATION OF ADMINISTRATION

The following actions are available while in the Unit Dose Order Entry Profile.

Synonym	<u>Action</u>	<u>Description</u>
DC	Speed Discontinue	Speed discontinue one or more orders (This is also available in the <i>Inpatient Order</i>
RN	Speed Renew	Entry and Order Entry (IV) options.) Speed renewal of one or more orders
SF	Speed Finish	Speed finish one or more orders
SV	Speed Verify	Speed verify one or more orders

The following actions are available while viewing an order.

Synonym	Action	<u>Description</u>
CO	Copy an order	Allows the user to copy an active, discontinued, or expired Unit Dose order
DIN	Drug Restriction/Guideline Information	Displays the Drug Restriction/Guideline Information for both the Orderable Item and Dispense Drug
I	Mark Incomplete	Allows the user to mark a Non-Verified Pending order incomplete
JP	Jump to a Patient	Allows the user to begin processing another patient
N	Mark Not to be Given	Allows the user to mark a discontinued or expired order as not to be given
OCI	Overrides/Interventions	Indicates there are associated CPRS Overrides and/or Pharmacist Interventions. When the OCI indicator displays on the Order Detail screen, the user can type "OCI" to display associated CPRS Provider Overrides and/or Pharmacist Interventions.

From the Inpatient Order Entry screen, the user can access PADE Activity via the PD action, which displays all of the PADE transactions.

Example: Hidden Action (PD PADE Activity) Inpatient Order Entry screen display

```
CAPTOPRIL TAB
             Give: 75MG PO TID
                                                                  ? **** **** P WS
          LEVOTHYROXINE TAB
             Give: 0.025MG BY MOUTH *Q8H
             Enter ?? for more actions
PU Patient Record Update NO New Order Entry
Enter RETURN to continue or '^' to exit:
The following actions are also available:
    Next Screen PS Print Screen OTH Other Pharmacy Opt.
Previous Screen PT Print List DC Speed Discontinue
Up a Line SL Search List RN Speed Renew
Down a Line Q Quit SF Speed Finish
First Screen ADPL Auto Display(On/Off) SV Speed Verify
Last Screen MAR MAR Menu CWAD CWAD Information
Go to Page LBL Label Print/Reprint CK Check Interactions
Re Display Screen TP Tump to a Patient TN Intervention Menu
                                                                      OTH Other Pharmacy Options
UP
DN
    Down a Line
FS
LS
GO
      Re Display Screen JP Jump to a Patient IN
RD
                                                                            Intervention Menu
PD PADE Activity
Enter RETURN to continue or '^' to exit:
```

(This page included for two-sided copying.)

4. Order Options

4.1. Unit Dose Medications Option

The *Unit Dose Medications* option is used to access the order entry, patient profiles, and various reports, and is the main starting point for the Unit Dose system.

Example: Unit Dose Menu

```
Select Unit Dose Medications Option: ?
         Align Labels (Unit Dose)
         Discontinue All of a Patient's Orders
   ECO
         Edit Clinic Med Orders Start Date/Time
         Edit Inpatient User Parameters
         Edit Patient's Default Stop Date
         Hold All of a Patient's Orders
   IOE
         Inpatient Order Entry
   IPF
         Inpatient Profile
         Act On Existing Orders
         Check Drug Interaction
         INQuiries Menu ...
         Label Print/Reprint
         Non-Verified/Pending Orders
         Order Entry
         PAtient Profile (Unit Dose)
          PIck List Menu ...
         Reports Menu ...
```

Within the Inpatient Medications package there are three different paths the pharmacist can take to enter a new Unit Dose order or take action on an existing order. They are (1) *Order Entry*, (2) *Non-Verified/Pending Orders*, and (3) *Inpatient Order Entry*. Each of these paths differs by the prompts that are presented. Once the pharmacist has reached the point of entering a new order or selecting an existing order, the process becomes the same for each path.



When the selected order type (non-verified or pending) does not exist (for that patient) while the user is in the *Non-Verified/Pending Orders* option, the user can not enter a new order or take action on an existing order for that patient.

Patient locks and order locks are incorporated within the Inpatient Medications package. When a user (User 1) selects a patient through any of the three paths, *Order Entry*, *Non-Verified/Pending Orders*, or *Inpatient Order Entry*, and this patient has already been selected by another user (User 2), the user (User 1) will see a message that another user (User 2) is processing orders for this patient. This will be a lock at the patient level within the Pharmacy packages. When the other user (User 2) is entering a new order for the patient, the user (User 1) will not be able to access the patient due to a patient lock within the VistA packages. A lock at the order level is issued when an order is selected through Inpatient Medications for any action other than new order entry. Any users attempting to access this patient's order will receive a message that another user is working on this order. This order level lock is within the VistA packages.

The three different paths for entering a new order or taking an action on an existing order are summarized in the following sections.

4.1.1. Order Entry [PSJU NE]

The *Order Entry* [PSJU NE] option allows the pharmacist to create, edit, renew, hold, and discontinue Unit Dose orders while remaining in the Unit Dose Medications module.

The *Order Entry* [PSJU NE] option also allows for processing of clinic orders. New clinic orders cannot be created. Clinic orders are displayed separately from non-clinic orders.

This option functions almost identically to the *Inpatient Order Entry* option, but does not include IV orders on the profile and only Unit Dose orders may be entered or processed.

After selecting the *Order Entry* option from the *Unit Dose Medications* option, the pharmacist will be prompted to select the patient. At the "Select PATIENT:" prompt, the user can enter the patient's name or enter the first letter of the patient's last name and the last four digits of the patient's social security number (e.g., P0001).

Before the Patient Information screen displays, if the patient selected has no allergy assessment on file, the following prompt displays to the pharmacist/user:

"NO ALLERGY ASSESSMENT exists for this patient! Would you like to enter one now?"

- If the pharmacist/user enters 'YES,' he/she is prompted to enter the allergy information.
- If the pharmacist/user enters 'NO,' a pharmacist intervention is created, with a type of 'NO ALLERGY ASSESSMENT.' The pharmacist/user is then prompted for Provider and Recommendation information.



Note: If the selected patient is Sensitive, Discharged, both Sensitive and Discharged, or Deceased, there are minor variations in the Order Entry process and in the prompts that display to the pharmacist/user.

Example: Pharmacist Answers 'Yes' and Enters Allergy Information

```
Now checking the INGREDIENTS (#50.416) file for matches...

...OK? Yes// Y (Yes)

LATEX OK? Yes// (Yes)
```

Example: Pharmacist Answers 'No' and Intervention is Created

```
Select PATIENT: PSJPATIENT1, ONE

NO ALLERGY ASSESSMENT exists for this patient!

Would you like to enter one now? No// N (No)

Now creating Pharmacy Intervention

PROVIDER:

Select one of the following:

1 UNABLE TO ASSESS
2 OTHER

RECOMMENDATION: ^

See 'Pharmacy Intervention Menu' if you want to delete this intervention or for more options.

Press Return to continue...
```

The Patient Information Screen is displayed:

Example: Patient Information Screen

```
Patient Information Sep 11, 2000 16:09:05
   Sep 11, 2000 16:

PATIENT1,ONE Ward: 1 EAST

PID: 000-00-0001 Room-Bed: B-12

DOB: 08/18/20 (80)

Sex: MALE
                                                                       Page:
                                                                                 1 of
PSJPATIENT1,ONE
                                   Ward: 1 EAST
                                                           Ht(cm): _
                                                          Wt(kg): .
   Sex: MALE
                                                        Admitted: 05/03/00
                                              Last transferred: *****
    Dx: TESTING
Allergies/Reactions: No Allergy Assessment
Inpatient Narrative: INP NARR...
Outpatient Narrative:
Enter ?? for more actions

PU Patient Record Update NO New Order Entry
IN Intervention Menu
DA Detailed Allergy/ADR List
VP View Profile
Select Action: View Profile//
```

The pharmacist can now enter a Patient Action at the "Select Action: View Profile//" prompt in the Action Area of the screen.

4.1.2. Non-Verified/Pending Orders [PSJU VBW]

The *Non-Verified/Pending Orders* [PSJU VBW] option allows easy identification and processing of non-verified and/or pending orders. This option will also show pending and pending renewal

orders, which are orders from CPRS that have not been finished by Pharmacy Service. Unit Dose and IV orders are displayed using this option.

The *Non-Verified/Pending Orders* [PSJU VBW] option also allows for processing of clinic orders. New clinic orders cannot be created. Clinic orders are displayed separately from non-clinic orders.

The first prompt is "Display an Order Summary? NO//." A **YES** answer will allow the pharmacist to view an Order Summary of Pending/Non-Verified Order Totals by Ward Group, Clinic Group, and Clinic. The Pending IV, Pending Unit Dose, Non-Verified IV, and Non-Verified Unit Dose totals are then listed by Ward Group, Clinic Group, and Clinic. The pharmacist can then specify whether to display Non-Verified Orders, Pending Orders, or both.

A ward group indicates inpatient nursing units (wards) that have been defined as a group within Inpatient Medications to facilitate processing of orders. A clinic group is a combination of outpatient clinics that have been defined as a group within Inpatient Medications to facilitate processing of orders.

Example: Non-Verified/Pending Orders

Select Unit Dose Medications Option: NON-Verified/Pending Orders Display an Order Summary? NO// YES							
Searching for Pending and Non-Verified orders							
Pending/Non-Verified Order Totals by Ward Group/Clinic Location							
	Pe	ending	Non-Ver	rified			
Ward Group/Clinic Location	IV	UD	IV	UD			
Ward Groups							
SOUTH WING	0	25	6	25			
NORTH WING	5	9	18	11			
GENERAL MEDICINE	2	4	0	0			
ICU	1	26	0	3			
PSYCH / DEPENDENCY	0	3	0	2			
^OTHER	29	16	125	52			
Clinic Groups							
SHOT CLINIC GROUP	10	25	16	15			
CHEMO CLINIC GROUP	13	5	11	3			
ALLERGY CLINIC GROUP	6	10	28	9			
Clinics							
ORTHO CLINIC	0	30	4	28			
DENTAL CLINIC	0	6	0	2			
1) Non-Verified Orders 2) Pending Orders							

Note: The Ward Group of ^OTHER includes all orders from wards that do not belong to a ward group. Use the *Ward Group Sort* option to select ^OTHER.

The next prompt allows the pharmacist to select non-verified and/or pending orders for a group (**G**), ward (**W**), clinic (**C**), patient (**P**), or priority (**PR**). When group is selected, a prompt to select by ward group (**W**) or clinic group (**C**) displays.

If ward or ward groups is selected, patients will be listed by wards, then by priority, then by teams, and then by patient name. Patients that have one or more STAT pending orders will be listed first, followed by patients with one or more ASAP pending orders, and then all other patients that have only ROUTINE pending orders. Within each priority, the patient listing is sorted alphabetically by team and then by patient name.

When priority is selected, only patients with the selected priority will display, listed by team and then by patient name.

After the list of matching patients has been displayed, the pharmacist will then select a patient from the list.

Before the Patient Information screen displays, if the patient selected has no allergy assessment on file, the following prompt displays to the pharmacist/user:

"NO ALLERGY ASSESSMENT exists for this patient! Would you like to enter one now?"

- If the pharmacist/user enters 'YES,' he/she is prompted to enter the allergy information.
- If the pharmacist/user enters 'NO,' a pharmacist intervention is created, with a type of 'NO ALLERGY ASSESSMENT.' The pharmacist/user is then prompted for Provider and Recommendation information.

Note: If the selected patient is Sensitive, Discharged, both Sensitive and Discharged, or Deceased, there are variations in the process and in the prompts that display to the pharmacist/user.

Example: Pharmacist Answers 'Yes' and Enters Allergy Information

```
...OK? Yes// Y (Yes)

LATEX OK? Yes// (Yes)
```

Example: Pharmacist Answers 'No' and Intervention is Created

```
Select PATIENT: PSJPATIENT1, ONE
NO ALLERGY ASSESSMENT exists for this patient!
Would you like to enter one now? No// N (No)
Now creating Pharmacy Intervention
PROVIDER:
     Select one of the following:
        1 UNABLE TO ASSESS
2 OTHER
RECOMMENDATION: ^
See 'Pharmacy Intervention Menu' if you want to delete this
intervention or for more options.
Press Return to continue...
1) Unit Dose Orders
2) IV Orders
Select Package(s) (1-2): 1-2
Select by GROUP (G), WARD (W), CLINIC (C), or PATIENT (P): GROUP <Enter>
Select by WARD GROUP (W) or CLINIC GROUP (C): WARD <Enter>
Select WARD GROUP: SOUTH WING <Enter>
PHARMACY
            HOME
...a few moments, please.....
ORDERS NOT VERIFIED BY A PHARMACIST - 1 EAST
 No. TEAM
                                  PATIENT
  1 TEAM A PSJPATIENT1, ONE (0001)
2 TEAM A PSJPATIENT2, TWO (0002)
3 TEAM B PSJPATIENT3, THREE (0003)
4 TEAM B PSJPATIENT4, FOUR (0004)
Select 1 - 4:
ORDERS NOT VERIFIED BY A PHARMACIST - 2 EAST
 No. TEAM
                                  PATIENT
 1 Not Found PSJPATIENT7, SEVEN (0007)
2 Not Found PSJPATIENT8, EIGHT (0008)
3 Not Found PSJPATIENT9, NINE (0009)
Select 1 - 3: 1
Do you want to print a profile for the patient? NO// YES <Enter>
SHORT, LONG, or NO Profile? SHORT// <Enter> SHORT
```

The next example shows the *Ward Group Sort* option 'OTHER that lists patients for whom orders are available for processing.

20

Example: Ward Group Sort option ^OTHER

```
1) Unit Dose Orders
2) IV Orders

Select Package(s) (1-2): 1-2

Select by GROUP (G), WARD (W), CLINIC (C), or PATIENT (P): GROUP <Enter>

Select by WARD GROUP (W) or CLINIC GROUP (C): WARD <Enter>

Select WARD GROUP: ^OTHER <Enter>

ORDERS NOT VERIFIED BY A PHARMACIST - ^OTHER

No. TEAM PATIENT

1 Not Found PSJPATIENT10, TEN (0010)
2 Not Found PSJPATIENT12, TWELVE (0012)
3 Not Found PSJPATIENT15, FIFTEEN (0015)
4 Not Found PSJPATIENT20, TWENTY (0020)

Select 1 - 4: 1

Do you want to print a profile for the patient? NO// YES <Enter>

SHORT, LONG, or NO Profile? SHORT// <Enter> SHORT
```

Example: After selecting a patient:

```
INPATIENT MEDICATIONS 03/05/10 13:56

VAMC: CAMP MASTER (500)

EIGHT,INPATIENT Ward: 7A GEN MED

PID: 666-00-0808 Room-Bed: 726-B Ht(cm): ____ (____)

DOB: 03/09/45 (64) Wt(kg): ____ (____)
                                                 Admitted: 01/05/09
  Sex: MALE
   Dx: stress
  CrCL: <Not Found>
                                                 BSA (m2): _
Allergies: No Allergy Assessment
  ADR:
 ----ACTIVE-----
     MULTIVITAMINS 2 ML
                                               C 02/25 03/27 H
       in 0.9% SODIUM CHLORIDE 100 ML QID
 ----NON-VERIFIED----
                                                ? **** **** N
  2 CEFAZOLIN INJ
          Give: 1GM/1VIAL IVPB 3ID
View ORDERS (1-2):
```

Example: After selection, an order (if selected):

```
Patient: EIGHT, INPATIENT
                                                     Status: HOLD
*(1) Additives:
                          Order number: 1
                                                       Type: PIGGYBACK
      MULTIVITAMINS 2 ML
(2) Solutions:
      0.9% SODIUM CHLORIDE 100 ML
         Duration:
                                               *(4) Start: 02/25/10 18:51
(3) Infusion Rate: INFUSE OVER 125 MINUTES
                                               *(6) Stop: 03/27/10 23:59
*(5) Med Route: IV
*(7) Schedule: QID
         Schedule: OID
                                                 Last Fill: 02/25/10 19:03
(8) Admin Times: 09-13-17-21
*(9) Provider: PROVIDER,ONE [w]
                                                   Quantity: 1
                                                 Cum. Doses: 1
*(10)Orderable Item: MULTIVITAMINS INJ
Instructions: MULTIVITAMIN INJ
(11) Other Print:
(12) Remarks:
```

```
IV ROOM: ALBANY IV ROOM
Entry By: NURSE, EIGHTEEN Entry Date: 02/25/10 18:51
Enter RETURN to continue or '^' to exit:

Select profile type for order processing.

SHORT, LONG, or NO Profile? SHORT// SHORT
```

After selecting a patient or an order, a profile prompt is displayed asking the pharmacist to choose a profile for the patient. The pharmacist can choose a short, long, or no profile. If **NO** profile is chosen, the orders for the patient selected will be displayed, for finishing or verification, by login date with the earliest date showing first. When a Unit Dose order has a STAT priority, this order will always be displayed first in the order view and will be displayed in blinking reverse video. If a profile is chosen, the orders will be selected from this list for processing (any order may be selected). The following example displays a short profile.

Example: Short Profile

```
Non-Verified/Pending Orders Feb 26, 2002@13:41:21 Page: 1 of
  PSJPATIENT1,ONE
 DOB: 08/18/20 (81)
Sex: MALE
Dx: TESTING
CrCL: <Not Found>
                                              Wt(kg): _
                                             Admitted: 05/03/00
                                     Last transferred: ******
                                             BSA (m2): ____
                -----ACTIVE---
   1 HEPARIN 10000 UNITS
                                                 C 02/26 02/27 A
       in 5% DEXTROSE 1000 ML 125 ml/hr
  2 HEPARIN INJ, SOLN
                                                 O 02/26 02/27 A
        Give: 1000UNT/1ML IV NOW
  3 MORPHINE SULFATE 250 MG
                                                O 02/26 02/27 A
      MORPHINE SULFATE 250 MG
in DEXTROSE 5% 250 ML STAT
       MULTIVITAMIN INJ 10 ML
                                                 O 02/26 02/27 A
       in 5% DEXTROSE 1000 ML 125 ml/hr
        Enter ?? for more actions
ant Information SO Select Order
NO New Order Entry
PI Patient Information
PU Patient Record Update
Select Action: Next Screen// <Enter> NEXT SCREEN
Non-Verified/Pending Orders FeD 20, 2002813 --
PSJPATIENT1,ONE Ward: 1 EAST
PID: 000-00-1001 Room-Bed: B-12 Ht(cm): _
Wt(kg): _
  DOB: 08/18/20 (81)
                                   Wt(kg). ______
Admitted: 05/03/00
   Sex: MALE
                                     Last transferred: ******
   Dx: TESTING
  CrCL: <Not Found>
                                              BSA (m2):
  THEOPHYLLINE TAB, SA
        Give: 500MG PO QID
   6 WARFARIN TAB
                                                                    02/28
        Give: 2 MG PO BID
     PREDNISONE TAB
                                                                   02/28
        Give: 2 MG PO BID
   8 QUINIDINE TAB
                                                                    02/28
         Give: 100 MG PO BID
Enter ?? for more actions
PI Patient Information SO Select Order
PU Patient Record Update NO New Order Entry
Select Action: Next Screen// <Enter> NEXT SCREEN
```

```
Non-Verified/Pending Orders Feb 28, 2002@13:43:11
                                                  Page: 3 of 3
  PATIENTI,ONE Ward: 1 EAST
PID: 000-00-1001 Room-Ped: P.10
PSJPATIENT1,ONE
                       DOB: 08/18/20 (81)
  Sex: MALE
                                 Last transferred: ******
   Dx: TESTING
 CrCL: <Not Found>
                                        BSA (m2):
   -----NON-VERIFIED----
    CEFTAZIDIME 1000 MG
      in 5% DEXTROSE 100 ML Q12H
 10 HALOPERIDOL TAB
                                       C 10/31 01/29 N
       Give: 10MG PO QID
 11 WARFARIN TAB
                                        C 11/01 01/29 N
       Give: 5MG PO QDAILY-WARF
 12 POTASSIUM CHLORIDE 40 MEQ
     in DEXTROSE 5% IN N. SALINE 1000 ML 125
         ml/hr
Enter ?? for more actions
PI Patient Information SO Select Order
PU Patient Record Update NO New Order Entry
Select Action: Quit//
```

The pharmacist can enter a Patient Action at the "Select Action: Quit//" prompt in the Action Area of the screen or choose a specific order or orders.

When the pharmacist holds the PSJ RPHARM key, it will be possible to take any available actions on selected Unit Dose or IV orders.

4.1.3. Inpatient Order Entry [PSJ OE]

The *Inpatient Order Entry* [PSJ OE] option allows the pharmacist to create, edit, renew, hold, and discontinue Unit Dose and IV orders, as well as put existing IV orders on call for any patient, while remaining in the Unit Dose Medications module.

The *Inpatient Order Entry* [PSJ OE] option also allows for processing of clinic orders. New clinic orders cannot be created. Clinic orders are displayed separately from non-clinic orders.

When the user accesses the *Inpatient Order Entry* option from the Unit Dose Medications module for the first time within a session, a prompt is displayed to select the IV room in which to enter orders. When only one active IV room exists, the system will automatically select that IV room. The user is then given the label and report devices defined for the IV room chosen. If no devices have been defined, the user will be given the opportunity to choose them. If this option is exited and then re-entered within the same session, the current label and report devices are shown. The following example shows the option re-entered during the same session.

Example: Inpatient Order Entry

```
Select Unit Dose Medications Option: IOE Inpatient Order Entry

You are signed on under the BIRMINGHAM ISC IV ROOM

Current IV LABEL device is: NT TELNET TERMINAL
```

```
Current IV REPORT device is: NT TELNET TERMINAL
Select PATIENT: PSJPATIENT1
```

At the "Select PATIENT:" prompt, the user can enter the patient's name or enter the first letter of the patient's last name and the last four digits of the patient's social security number (e.g., P0001).

Before the Patient Information screen displays, if the patient selected has no allergy assessment on file, the following prompt displays to the pharmacist/user:

"NO ALLERGY ASSESSMENT exists for this patient! Would you like to enter one now?"

- If the pharmacist/user enters 'YES,' he/she is prompted to enter the allergy information.
- If the pharmacist/user enters 'NO,' a pharmacist intervention is created, with a type of 'NO ALLERGY ASSESSMENT.' The pharmacist/user is then prompted for Provider and Recommendation information.

Note: If the selected patient is Sensitive, Discharged, both Sensitive and Discharged, or Deceased, there are variations in the Order Entry process and in the prompts that display to the pharmacist/user.

Example: Pharmacist Answers 'Yes' and Enters Allergy Information

Example: Pharmacist Answers 'No' and Intervention is Created

```
Select PATIENT: PSJPATIENT1, ONE

NO ALLERGY ASSESSMENT exists for this patient!
```

```
Would you like to enter one now? No// N (No)

Now creating Pharmacy Intervention

PROVIDER:

Select one of the following:

1 UNABLE TO ASSESS
2 OTHER

RECOMMENDATION: ^

See 'Pharmacy Intervention Menu' if you want to delete this intervention or for more options.

Press Return to continue...
```

The Patient Information Screen is displayed:

Example: Patient Information Screen

```
Oct 20, 2010@11:46:54 Page:
  ### DOB: 01/06/47 (63)

OCT 20, 2010@11.10

Ward: W5BI

Room-Bed: | Ht(cm): | | |

Wt(kg): | | |

Admitted: 10/14/09
Patient Information
                                                                            1 of
PSOPATIENT, TWO
                                                                            A
   Dx: CHEST PAIN
                                          Last transferred: ******
 CrCL: <Not Found>
                                             BSA (m2):
Allergies - Verified: ASPIRIN
        Non-Verified:
               Remote:
  Adverse Reactions:
 Inpatient Narrative:
Outpatient Narrative:
          Enter ?? for more actions
PU Patient Record Update NO New Order Entry
DA Detailed Allergy/ADR List IN Intervention Menu
VP View Profile
Select Action: Quit//
```

The pharmacist can now enter a Patient Action at the "Select Action: View Profile//" prompt in the Action Area of the screen.

4.1.4. Patient Actions

The Patient Actions are the actions available in the Action Area of the List Manager Screen. These actions pertain to the patient information and include editing, viewing, and new order entry.

4.1.4.1. Patient Record Update

The Patient Record Update action allows editing of the Inpatient Narrative and the Patient's Default Stop Date and Time for Unit Dose Order entry.

Example: Patient Record Update

```
Patient Information
                           Sep 12, 2000 14:39:07
                                                                  Page:
                                                                           1 of
   PAILENTI,ONE Ward: 1 EAST
PID: 000-00-0001 Room-Bed: B-12
DOB: 08/18/20 (80)
PSJPATIENT1,ONE
                                                      Ht(cm): _
                                                      Wt(kq):
                                               Admitted: 05/03/00
   Sex: MALE
    Dx: TESTING
                                            Last transferred: ******
Allergies/Reactions: No Allergy Assessment
Remote:
Adverse Reactions:
Inpatient Narrative: INP NARR ...
Outpatient Narrative:
          Enter ?? for more actions
PU Patient Record Update NO New Order Entry
DA Detailed Allergy/ADR List IN Intervention Menu
VP View Profile
Select Action: View Profile// PU
INPATIENT NARRATIVE: INP NARR...// Narrative for Patient PSJPATIENT1
UD DEFAULT STOP DATE/TIME: SEP 21,2000@24:00//
```

The "INPATIENT NARRATIVE: INP NARR.../" prompt allows the pharmacist to enter information in a free text format, up to 250 characters.

The "UD DEFAULT STOP DATE/TIME:" prompt is the date and time entry to be used as the default value for the STOP DATE/TIME of the Unit Dose orders during order entry and renewal processes. This value is used only if the corresponding ward parameter is enabled. The order entry and renewal processes will sometimes change this date and time.



Note: If the Unit Dose order, being finished by the pharmacist, is received from CPRS and has a duration assigned, the UD DEFAULT STOP DATE/TIME is displayed as the Calc Stop Date/Time.

When the SAME STOP DATE ON ALL ORDERS parameter is set to Yes, the module will assign the same default stop date for each patient. This date is initially set when the first order is entered for the patient, and can change when an order for the patient is renewed. This date is shown as the default value for the stop date of each of the orders entered for the patient.



Note: If this parameter is not enabled, the user can still edit a patient's default stop date. Unless the parameter is enabled, the default stop date will not be seen or used by the module.

Examples of Valid Dates and Times:

- JAN 20 1957 or 20 JAN 57 or 1/20/57 or 012057.
- T (for TODAY), T+1 (for TOMORROW), T+2, T+7, etc.

- T-1 (for YESTERDAY), T-3W (for 3 WEEKS AGO), etc.
- If the year is omitted, the computer uses CURRENT YEAR. Two-digit year assumes no more than 20 years in the future, or 80 years in the past.
- If only the time is entered, the current date is assumed.
- Follow the date with a time, such as JAN 20@10, T@10AM, 10:30, etc.
- The pharmacist may enter a time, such as NOON, MIDNIGHT, or NOW.
- The pharmacist may enter NOW+3' (for current date and time Plus 3 minutes *Note--the Apostrophe following the number of minutes).
- Time is REQUIRED in this response.

4.1.4.2. New Order Entry

The New Order Entry action allows the pharmacist to enter new Unit Dose or IV orders for the patient, depending upon the order option selected (*Order Entry*, *Non-Verified/Pending Orders*, or *Inpatient Order Entry*). Only one user is able to enter new orders on a selected patient due to the patient lock within the VistA applications. This minimizes the chance of duplicate orders.

For Unit Dose order entry, a response must be entered at the "Select DRUG:" prompt. The pharmacist can select a particular drug or enter a pre-defined order set.

Depending on the entry in the "Order Entry Process:" prompt in the *Inpatient User Parameters Edit* option, the pharmacist will enter a regular or abbreviated order entry process. The abbreviated order entry process requires entry into fewer fields than regular order entry. Beside each of the prompts listed below, in parentheses, will be the word regular, for regular order entry and/or abbreviated, for abbreviated order entry.

PADE Stock and Ward Stock Items

The VistA Pharmacy Inpatient Order Entry Patient Profile screen contains information on whether or not a drug is a PADE stock item.

New display functions include the following:

- PD = PADE stock item (Medication in the PADE inventory file)
- WP = Ward Stock and PADE stock item

Example: Patient Profile Inpatient Order Entry screen display

```
Inpatient Order Entry
                              Mar 03, 2015@13:38:02
BCMAPATIENT, FOUR
                                  Ward: 7A GEN
  PID: 000-00-0001
                                  Room-Bed:
                                                      Ht(cm):
  DOB: 12/25/66 (48)
                                                      Wt(kg):
   Sex: FEMALE
                                                 Admitted: 01/12/09
   Dx: COUGH
                                         Last transferred: ******
  CrCL: <Not Found>
                                                 BSA (m2):
                                                   03/02 03/09 A PD
        ALPRAZOLAM TAB
          Give: 0.25MG PO BID
```

• "Select DRUG:" (Regular and Abbreviated)

Pharmacists select Unit Dose medications directly from the DRUG file. The Orderable Item for the selected drug will automatically be added to the order, and all Dispense Drugs entered for the order must be linked to that Orderable Item. If the Orderable Item is edited, data in the DOSAGE ORDERED field and the DISPENSE DRUG field will be deleted. If multiple Dispense Drugs are needed in an order, they may be entered by selecting the DISPENSE DRUG field from the edit list before accepting the new order. After Dispense Drugs are selected and the order is accepted, they will be checked against the patient's current medications for duplicate therapy, drug-drug/drug-allergy interactions, and the three CPRS order checks that are new. (See Section 4.3 Order Checks for more information.)



Note: No special order checks are performed for specific drugs (e.g., Clozapine). Orders for Clozapine or similar special medications entered through Inpatient Medications will not yield the same results that currently occur when the same order is entered through Outpatient Pharmacy (including eligibility checks and national rollup to National Clozapine Coordinating Center (NCCC) package). Any patients requiring special monitoring should also have an order entered through Outpatient Pharmacy at this time.

The pharmacist can enter an order set at this prompt. An order set is a group of pre-written orders. The maximum number of orders is unlimited. Order sets are created and edited using the *Order Set Enter/Edit* option found under the *Supervisor's Menu*.

Order sets are used to expedite order entry for drugs that are dispensed to all patients in certain medical practices or for certain procedures. Order sets are designed to be used when a recognized pattern for the administration of drugs can be identified. For example:

- A pre-operative series of drugs administered to all patients undergoing a certain surgical procedure.
- A certain series of drugs to be dispensed to all patients prior to undergoing a particular radiographic procedure.
- A certain group of drugs, prescribed by a physician for all patients, that is used for treatment on a certain medical ailment or emergency.

Order sets allow rapid entering of this repetitive information, expediting the whole order entry process. Experienced users might want to set up most of their common orders as order sets.

Order set entry begins like other types of order entry. At the "Select DRUG:" prompt, **S.NAME** should be entered. The **NAME** represents the name of a predefined order set. The characters **S.** tell the software that this will not be a single new order entry for a single drug, but a set of orders for multiple drugs. The **S.** is a required prefix to the name of the order set. When the user types the characters **S.?**, a list of the names of the order sets that are currently available will be displayed. If **S.** (**Spacebar**> and **Enter**>) is typed, the previous order set is entered.

After the entry of the order set, the software will prompt for the Provider's name and Nature of Order. After entry of this information, the first order of the set will be entered automatically. The options available are different depending on the type of order entry process that is enabled—regular, abbreviated, or ward. If regular or abbreviated order entry is enabled, the user will be shown one order at a time, all fields for each order of the order set and then the "Select Item(s): Next Screen//" prompt. The user can then choose to take an action on the order. Once an action is taken or bypassed, the next order of the order set will automatically be entered. After entry of all the orders in the order set, the software will prompt for more orders for the patient. At this point, the user can proceed exactly as in new order entry, and respond accordingly. When a drug is chosen, if an active drug text entry for the Dispense Drug and/or Orderable Item linked to this drug exists, then the prompt, "Restriction/Guideline(s) exist. Display?:" will be displayed along with the corresponding defaults. The drug text indicator will be <DIN> and will be displayed on the right hand corner on the same line as the Orderable Item. This indicator will be highlighted.

If the Dispense Drug or Orderable Item has a non-formulary status, this status will be displayed on the screen as "*N/F*" beside the Dispense Drug or Orderable Item.

Overrides/Interventions (OCI):

When the OCI indicator displays on the Order Detail screen, it indicates there are associated CPRS Provider Overrides and/or Pharmacist Interventions for this order. The Overrides/Interventions **OCI**> will display on the same line as the Orderable Item field, to the left of the drug text indicator **OIN**> (if it exists).

```
*(1)Orderable Item: METRONIDAZOLE TAB
                                                                         <OCI><DIN>
      Instructions: 250MG
*(2)Dosage Ordered: 250MG
         Duration:
                                                        (3)Start: 07/11/11 15:33
                                                 REQUESTED START: 07/11/11 16:00 (5) Stop: 07/25/11 15:33
*(4)
        Med Route: ORAL
(6) Schedule Type: CONTINUOUS
         Schedule: Q36H
(9) Admin Times: *(10) Provider:
      Provider: PSJPROVIDER,ONE[es]
 (11) Special Instructions:
 (12) Dispense Drug
                                                       U/D
                                                                   Inactive Date
     METRONIDAZOLE 250MG TAB
                                                       1
       Enter ?? for more actions
          Enter ?? for more actions
ED Edit
                                         AC ACCEPT
Select Item(s): Next Screen// AC ACCEPT
```

If the OCI indicator displays on the Order Detail screen, the user can type "OCI" to display the current CPRS Provider Overrides and/or Pharmacist Interventions associated with the order, as well as any historical overrides and interventions, if applicable.

• "DOSAGE ORDERED:" (Regular and Abbreviated)

To allow pharmacy greater control over the order display shown for Unit Dose orders on profiles, labels, MARs, etc., the DOSAGE ORDERED field is not required if only one Dispense Drug exists in the order. If more than one Dispense Drug exists for the order, then this field is required.

When a Dispense Drug is selected, the selection list/default will be displayed based on the Possible Dosages and Local Possible Dosages.

Example: Dispense Drug with Possible Dosages

```
Select DRUG: BACLOFEN 10MG TABS MS200
...OK? Yes// <Enter> (Yes)

Now doing allergy checks. Please wait...

Now processing Clinical Reminder Order Checks. Please wait...

Now Processing Enhanced Order Checks! Please wait...

Press Return to continue...

Available Dosage(s)

1. 10MG
2. 20MG

Select from list of Available Dosages or Enter Free Text Dose: 1 10MG

You entered 10MG is this correct? Yes// <Enter>
```

All Local Possible Dosages will be displayed within the selection list/default.

Example: Dispense Drug with Local Possible Dosages

```
Select DRUG: GENTAMICIN CREAM 15GM DE101 DERM CLINIC ONLY ...OK? Yes// <Enter> (Yes)

Now doing allergy checks. Please wait...

Now processing Clinical Reminder Order Checks. Please wait ...

Now Processing Enhanced Order Checks! Please wait...

Press Return to continue...

Available Dosage(s)

1. SMALL AMOUNT
2. THIN FILM

Select from list of Available Dosages or Enter Free Text Dose: 2 THIN FILM

You entered THIN FILM is this correct? Yes// <Enter>
```



Note: If an order contains multiple Dispense Drugs, Dosage Ordered should contain the total dosage of the medication to be administered.

The user has the flexibility of how to display the order view on the screen. When the user has chosen the drug and when no Dosage Ordered is defined for an order, the order will be displayed as:

Example: Order View Information when Dosage Ordered is not Defined

```
DISPENSE DRUG NAME
Give: UNITS PER DOSE MEDICATION ROUTE SCHEDULE
```

When the user has chosen the drug and Dosage Ordered <u>is</u> defined for the order, it will be displayed as:

Example: Order View Information when Dosage Ordered is Defined

```
ORDERABLE ITEM NAME DOSE FORM
Give: DOSAGE ORDERED MEDICATION ROUTE SCHEDULE
```

The DOSAGE ORDERED and the UNITS PER DOSE fields are modified to perform the following functionality:

- Entering a new backdoor order:
 - 1. If the Dosage Ordered entered is selected from the Possible Dosages or the Local Possible Dosages, the user will not be prompted for the Units Per Dose. Either the BCMA Units Per Dose or the Dispense Units Per Dose, defined under the Dispense Drug, will be used as the default for the Units Per Dose.
 - 2. If a free text dose is entered for the Dosage Order, the user will be prompted for the Units Per Dose. A warning message will display when the entered Units Per Dose does not seem to be compatible with the Dosage Ordered. The user will continue with the next prompt.
- Finishing a pending order:
 - 1. If the Dosage Ordered was selected from the Possible Dosages or the Local Possible Dosages, either the BCMA Units Per Dose or the Dispense Units Per Dose, defined under the Dispense Drug, will be used as the default for the Units Per Dose.
 - 2. If a free text dose was entered for the pending order, the UNITS PER DOSE field will default to 1. A warning message will display when the Units Per Dose does not seem to be compatible with the Dosage Ordered when the user is finishing/verifying the order.
- Editing an order:
 - 1. Any time the DOSAGE ORDERED or the UNITS PER DOSE field is edited, a check will be performed and a warning message will display when the Units Per Dose does not seem to be compatible with the Dosage Ordered. Neither field will be automatically updated.

Note: There will be no Dosage Ordered check against the Units Per Dose if a Local Possible Dosage is selected.

• "UNITS PER DOSE:" (Regular)

This is the number of units (tablets, capsules, etc.) of the Dispense Drug selected to be given when the order is administered.

When a selection is made from the dosage list provided at the "DOSAGE ORDERED:" prompt, then this "UNITS PER DOSE:" prompt will not be displayed unless the selection list/default contains Local Possible Dosages. If a numeric dosage is entered at the "DOSAGE ORDERED:" prompt, but not from the selection list, then the default for "UNITS PER DOSE:" will be calculated as follows: DOSAGE ORDERED/STRENGTH = UNITS PER DOSE and will not be displayed.

If free text or no value is entered at the "DOSAGE ORDERED:" prompt, the "UNITS PER DOSE:" prompt will be displayed. When the user presses **Enter**> past the "UNITS PER DOSE:" prompt, without entering a value, a "1" will be stored. A warning message will be generated when free text is entered at the "DOSAGE ORDERED:" prompt and no value or an incorrect value is entered at the "UNITS PER DOSE:" prompt.

• "MED ROUTE:" (Regular and Abbreviated)

Inpatient Medications uses the medication route provided by CPRS as the default when finishing an IV order, and transmits any updates to an order's medication route to CPRS.

Inpatient Medications determines the default medication route for a new order entered through Inpatient Medications, and sends the full Medication Route name for display on the BCMA VDL.

This is the administration route to be used for the order. If a Medication Route is identified for the selected Orderable Item, it will be used as the default for the order. Inpatient Medications applies the Medication Route provided by CPRS as the default when finishing an IV order.

- If no medication route is specified, Inpatient Medications will use the Medication Route provided by CPRS as the default when finishing an IV order.
- If updates are made to the medication route, Inpatient Medications will transmit any updates to an order's Medication Route to CPRS.
- Inpatient Medications determines the default Medication Route for a new order.
- Inpatient Medications sends the full Medication Route name for display on the BCMA VDL.

• Sequence of Schedule Type and Schedule Prompts

Prior to PSJ*5*113, the order of the prompts in Inpatient Medications order entry was Schedule Type followed by Schedule. The sequence of the prompts was changed so that the Schedule prompt falls before the Schedule Type prompt.

- Schedule Validation Requirement One When a schedule is selected at the Schedule Field, the system shall default the Schedule Type for the schedule entered from the Administration Schedule File into the order.
- Schedule Validation Requirement Two
 If the user changes the schedule, a warning message will be generated stating that the
 administration times and the schedule type for the order will be changed to reflect the
 defaults for the new schedule selected. The warning message: "This change in schedule
 also changes the ADMIN TIMES and SCHEDULE TYPE of this order" shall appear.
- Schedule Validation Check Three
 If the schedule type is changed from Continuous to PRN during an edit, the system shall automatically remove any administration times that were associated with the schedule so that the order will not include administration times.

• "SCHEDULE:" (Regular and Abbreviated)

This defines the frequency the order is to be administered. Schedules must be selected from the ADMINISTRATION SCHEDULE file, with the following exceptions:

- Schedule containing PRN: (Ex. TID PC PRN). If the schedule contains PRN, the base schedule must be in the ADMINISTRATION SCHEDULE file.
- Day of week schedules (Ex. MO-FR or MO-FR@0900)
- Admin time only schedules (Ex. 09-13)

While entering a new order, if a Schedule is defined for the selected Orderable Item, that Schedule is displayed as the default for the order.



Note: Order entry will permit the entry of a Day-of-Week schedule in the following format: days@schedule name (e.g. MO-WE-FR@BID, TU@Q6H).



Note: Inpatient Medications will translate a Day of Week schedule into appropriate administration times. For example: "MO-WE-FR@BID" is translated to "MO-WE-FR@10-22". The schedule after the "@" will be a valid schedule from the ADMINISTRATION SCHEDULE file (#51.1).

• "SCHEDULE TYPE:" (Regular)

This defines the type of schedule to be used when administering the order. If the Schedule Type entered is One-time, the ward parameter, DAYS UNTIL STOP FOR ONE-TIME, is accessed to determine the stop date. When the ward parameter is not available, the system parameter, DAYS UNTIL STOP FOR ONE-TIME, will be used to determine the stop date. When neither parameter has been set, one-time orders will use the ward parameter, DAYS UNTIL STOP DATE/TIME, to determine the stop date instead of the start and stop date being equal. When a

new order is entered or an order entered through CPRS is finished by pharmacy, the default Schedule Type is determined as described below:

- If no Schedule Type has been found and a Schedule Type is defined for the selected Orderable Item, that Schedule Type is used for the order.
- If no Schedule Type has been found and the schedule contains PRN, the Schedule Type is PRN.
- Schedules meant to cause orders to display as ON CALL in BCMA must be defined in the ADMINISTRATION SCHEDULE (#51.1) file with a schedule type equal to "ON CALL."
- For all others, the Schedule Type is CONTINUOUS.



Note: During backdoor order entry, the Schedule Type entered is used unless the schedule is considered a ONE-TIME schedule. If so, the Schedule Type is changed to ONE TIME.

• "ADMINISTRATION TIME:" (Regular)

This defines the time(s) of day the order is to be given. Administration times must be entered in a two or four digit format . If multiple administration times are needed, they must be separated by a dash (e.g., 09-13 or 0900-1300). This field must be left blank for odd schedules, e.g., Q16H. If the schedule for the order contains "PRN", all Administration Times for the order will be ignored. In new order entry, the default Administration Times are determined as described below:

- If Administration Times are defined for the selected Orderable Item, they will be shown as the default for the order.
- If Administration Times are defined in the INPATIENT WARD PARAMETERS file for the patient's ward and the order's schedule, they will be shown as the default for the order.
- If Administration Times are defined for the Schedule, they will be shown as the default for the order.

• "ADMINISTRATION TIME:" (Medications Requiring Removal)

When a medication order requiring removal is being finished, the system may prompt the pharmacist to enter the Duration of Administration for the order, based on the value of the Prompt for Removal in BCMA flag for the Oderable Item. Administration times and Removal times should be based on the comments entered by the provider in CPRS. The Removal Times display in the Inpatient Medications Patient Profile Order Details screen. When the Prompt for Removal in BCMA flag has been set, a Duration of Administration prompt appears and calculates the appropriate removal times for medications requiring removal. The calculation is based on the Medication free period in hours indicated by the Physician. A display will appear for verification of the Administration and Removal times. The Prompt for Removal in BCMA field can be set for Orderable Items that require removal to the following values:

NULL/0 = No Removal Required ← Duration of Administration in BCMA does not display

- 1 = Removal at Next Administration ← Duration of Administration field does not display when Pharmacist is finishing the order. This is consistent with existing functionality for tablets, capsules, and other unit dose medications not requiring removal.
- 2 = Removal Period Optional Prior to Next Administration ← Pharmacist is prompted for Duration of Administration when finishing the order; however, this field is optional/not required to finish the order.
- 3 = Removal Period Required Prior to Next Administration ← Pharmacist is prompted for Duration of Administration, which is required to finish the order.

The following four fields control the removal process:

- DURATION OF ADMINISTRATION
- REMOVE TIMES
- REMOVE PERIOD
- BCMA PROMPT FOR REMOVAL FLAG



Note: The Pharmacy Data Management patch PSS*1*191 is required for these fields to be active. The full functionality will not be available until BCMA patches PSB*3*83 and PSB*3*87 are installed. Pre-existing orders remain unaffected with installation.

Example: Help Text - Duration of Administration for Medication Requiring Removal

The Duration of Administration is the period of time the medication remains on the patient before removal. If this medication order requires a drug-free period prior to the next administration, enter a Duration of Administration here.

If this medication order does not require a drug-free period prior to the next administration, this field should be left blank.

Enter the number of hours the medication will remain on the patient in the Duration of Administration field. The BCMA user will be prompted to remove the medication after the Duration of Administration period.

The Duration of Administration cannot match or exceed the order frequency (the period of time between two Admin Times), except for BID, TID, and QID schedules.

For medications requiring removal with Continuous type schedules that are BID, TID, or QID, the Duration of Administration value entered (in hours) cannot be less than the difference between the Admin Times for the medication order. If the pharmacist enters a value for the Duration of Administration (in hours) that is less than the difference between the Admin Times for the medication order, a message displays indicating that fact, and the Duration of Administration field re-displays.

Example: Typical 12 hour Medication Free period with first Administration at 0900

ADMIN TIMES: 09//

```
DURATION OF ADMINISTRATION: 12 12 HOURS

Expected First Dose: APR 15,2015@09:00

Verify Admin and removal times

(A)DMINISTRATION -(R)EMOVAL TIMES

0900(A)-2100(R)

Is this correct? //

(Y)es or (N)o response required

Is this correct? // Y
```

• Order Validation Checks:

The following order validation checks will apply to Unit Dose orders and to intermittent IV orders.

Note: IV orders do not have Schedule Type.

• Order Validation Check One

For intermittent IV orders, references to an order's Schedule Type will refer to either the TYPE OF SCHEDULE from the Administration Schedule file (#51.1), or PRN for schedule names in PRN format, or CONTINUOUS for schedule names in Day of Week format.

• Order Validation Check Two

The system shall use the schedule type of the schedule from the Administration Schedule file independent of the schedule name when processing an order to determine if administration times are required for a particular order.

• Order Validation Check Three

If an order has the Schedule Type of Continuous, the Schedule entered is NOT in Day of Week (Ex. MO-FR) or PRN (Ex. TID PC PRN) format, and the frequency associated with the schedule is one day (1440 minutes) or less, the system will not allow the number of administration times associated with the order to be greater than the number of administration times calculated for that frequency. The system will allow for the number of administration times to be LESS than the calculated administration times for that frequency but not less than one administration time. (For example, an order with a schedule of BID is associated with a frequency of 720 minutes. The frequency is divided into 1440 minutes (24 hours) and the resulting calculated administration time is two. For this order, the number of administration times allowed may be no greater than two, but no

less than one. Similarly, a schedule frequency of 360 minutes must have at least one administration time but cannot exceed four administration times.)

If an order has the Schedule Type of Continuous, the Schedule entered is NOT in Day of Week (Ex. MO-FR) or PRN (Ex. TID PC PRN) format, and the frequency associated with the schedule is **greater than one day** (1440 minutes) and evenly divisible by 1440, only one administration time is permitted. (For example, an order with a schedule frequency of 2880 minutes must have ONLY one administration time. If the frequency is greater than 1440 minutes and not evenly divisible by 1440, no administration times will be permitted.)

The system shall present warning/error messages to the user if the number of administration times is less than or greater than the maximum admin times calculated for the schedule or if no administration times are entered. If the number of administration times entered is less than the maximum admin times calculated for the schedule, the warning message: "The number of admin times entered is fewer than indicated by the schedule." shall appear. In this case, the user will be allowed to continue after the warning. If the number of administration times entered is greater than the maximum admin times calculated for the schedule, the error message: "The number of admin times entered is greater than indicated by the schedule." shall appear. In this case, the user will not be allowed to continue after the warning. If no admin times are entered, the error message: "This order requires at least one administration time." shall appear. The user will not be allowed to accept the order until at least one admin time is entered.

Order Validation Check Four

If an order has a Schedule Type of Continuous and is an Odd Schedule {a schedule whose frequency is not evenly divisible by or into 1440 minutes (1 day)}, the system shall prevent the entry of administration times. For example, Q5H, Q17H – these are not evenly divisible by 1440. In these cases, the system shall prevent access to the administration times field. No warning message is presented.

• Order Validation Check Five

If an order has a Schedule Type of Continuous with a non-odd frequency of greater than one day, (1440 minutes) the system shall prevent more than one administration time, for example, schedules of Q72H, Q3Day, and Q5Day.

If the number of administration times entered exceeds one, the error message: "This order requires one admin time" shall appear. If no administration times are entered, the error message: "This order requires at least one administration time." shall appear. The user will not be allowed to accept the order until at least one admin time is entered.

Order Validation Check Six

If an order has a Schedule Type of One Time, or if an order is entered with a schedule that is defined in the schedule file as One Time, the system shall prevent the user from entering more than one administration time.

If more than one administration time is entered, the error message: "This is a One Time Order - only one administration time is permitted." shall appear. No administration times are required.

Order Validation Check Seven

For an order with a Schedule Type of Continuous where no doses/administration times are scheduled between the order's Start Date/Time and the Stop Date/Time, the system shall present a warning message to the user and not allow the order to be accepted or verified until the Start/Stop Date Times, schedule, and/or administration times are adjusted so that at least one dose is scheduled to be given.

If the stop time will result in no administration time between the start time and stop time, the error message: "There must be an admin time that falls between the Start Date/Time and Stop Date/Time." shall appear.

• "SPECIAL INSTRUCTIONS:" (Regular and Abbreviated)

These are the Special Instructions (using abbreviations whenever possible) needed for the administration of this order. This field allows unlimited characters. For new order entry, when Special Instructions are added, the user is prompted whether to flag this field for display in a BCMA message box. Should the pharmacist choose to copy and flag these comments for display in a BCMA message box on the Virtual Due List (VDL), an exclamation mark "!" will appear in the order next to this field.

The following menu choices regarding copying of provider comments are available:

- Y Yes (copy) This will copy Provider Comments into the Special Instructions field.
- N No (don't copy) This will bypass copying Provider Comments
- ! Copy and flag for display in a BCMA Message Box This will copy Provider Comments into the Special Instructions field and flag for display in a BCMA Message Box.
- E Copy and Edit This will copy Provider Comments into the Special Instructions field and open in a word processing window for editing.

Example: Special Instructions

```
PROVIDER COMMENTS:
This text is Provider Comments.

Select one of the following:

Y Yes (copy)
N No (don't copy)
! Copy and flag for display in a BCMA Message Box
E Copy and Edit

Copy the Provider Comments into Special Instructions (Yes/No/!/E): e Copy and Edit

SPECIAL INSTRUCTIONS:
This text is Provider Comments.

EDIT? NO// y YES
```

Note: For "DONE" Orders (CPRS Med Order) <u>only</u>, the Provider Comments are automatically placed in the Special Instructions. If the Provider Comments are greater than 180 characters, Special Instructions will display "REFERENCE PROVIDER COMMENTS IN CPRS FOR INSTRUCTIONS."

Note: The up arrow character "^" is not allowed in Special Instructions. If detected, the following prompts appear:

Example: Prompts when "^" is detected in Special Instructions

• "START DATE/TIME:" (Regular and Abbreviated)

This is the date and time the order is to begin. For Inpatient Medications orders, the Start Date/Time is initially assigned to the CLOSEST ADMINISTRATION TIME, NEXT ADMINISTRATION TIME or NOW (which is the login date/time of the order), depending on the value of the DEFAULT START DATE CALCULATION field in the INPATIENT WARD PARAMETERS file. Start Date/Time may not be entered prior to 7 days from the order's Login Date.

• "STOP DATE/TIME:" (Regular)

This is the date and time the order will automatically expire. The system calculates the default Stop Date/Time for order administration based on the STOP TIME FOR ORDER site parameter.

The default date shown is the least of (1) the <IV TYPE> GOOD FOR HOW MANY DAYS site parameter (where <IV TYPE> is LVPs, PBs, etc.), (2) the NUMBER OF DAYS FOR IV ORDER field (found in the IV ADDITIVES file) for all additives in this order, (3) the DAY (nD) or DOSE (nL) LIMIT field (found in the PHARMACY ORDERABLE ITEM file) for the orderable item associated with this order or (4) the duration received from CPRS (if applicable). The Site Manager or Application Coordinator can change any field except duration.

For a one-time order, the ward parameter, DAYS UNTIL STOP FOR ONE-TIME, is accessed. When this parameter is not available, the system parameter, DAYS UNTIL STOP FOR ONE-TIME, will be used to determine the stop date. When neither parameter has been set, the ward parameter, DAYS UNTIL STOP DATE/TIME, will be used instead of the start and stop date being equal.

• "PROVIDER:" (Regular and Abbreviated)

This identifies the provider who authorized the order. Only users identified as active Providers, who are authorized to write medication orders, may be selected.

• "SELF MED:" (Regular and Abbreviated)

Identifies the order as one whose medication is to be given for administration by the patient. This prompt is only shown if the 'SELF MED' IN ORDER ENTRY field of the INPATIENT WARD PARAMETERS file is set to On.

• "NATURE OF ORDER:"

This is the method the provider used to communicate the order to the user who entered or took action on the order. Nature of Orders is defined in CPRS. Written will be the default for new orders entered. When a new order is created due to an edit, the default will be Service Correction. The following table shows some Nature of Order examples.

Nature of Order	Description	Prompted for Signature in CPRS?	Chart Copy Printed?
Written	The source of the order is a written doctor's order	No	No
Verbal	A doctor verbally requested the order	Yes	Yes
Telephoned	A doctor telephoned the service to request the order	Yes	Yes
Service Correction	The service is discontinuing or adding new orders to carry out the intent of an order already received	No	No
Duplicate	This applies to orders that are discontinued because they are a duplicate of another order	No	Yes
Policy	These are orders that are created as a matter of hospital policy	No	Yes

The Nature of Order abbreviation will display on the order next to the Provider's Name. The abbreviations will be in lowercase and enclosed in brackets. Written will display as [w], telephoned as [p], verbal as [v], policy as [i], electronically entered as [e], and service correction as [s]. If the order is electronically signed through the CPRS package <u>AND</u> the CPRS patch OR*3*141 is installed on the user's system, then [es] will appear next to the Provider's Name instead of the Nature of Order abbreviation.

Example: New Order Entry

```
Dec 11, 2012@15:30:31 Page: 1 of 1
Patient Information
IPDCHLDTESTA, ANGUS Ward: ICU-M
PID: 666-11-0022 Room-Bed: 2114-1
DOB: 03/05/78 (34)
                                              Ht(cm): 182.88 (10/10/12)
                                    Wt(kg): 86.36 (10/10/12)
  Sex: MALE
   Dx: UNKNOWN OBJECT IN ARM Last transferred: *******
 Allergies/Reactions: NKA
 Inpatient Narrative:
Outpatient Narrative:
         Enter ?? for more actions
         Enter ?? for more actions
DA Detailed Allergy/ADR List
                                   NO New Order Entry
                                   IN Intervention Menu
VP View Profile
Select Action: View Profile// View Profile
Inpatient Order Entry Dec 11, 2012@15:31:18
IPDCHLDTESTA,ANGUS Ward: ICU-M
PID: 666-11-0022 Room-Bed: 2114-1 Ht(c
                                                       Page: 1 of
                                           Ht(cm): 182.88 (10/10/12)
Wt(kg): 86.36 (10/10/12)
  DOB: 03/05/78 (34)
                                       Wc(Ag), 28/09
Admitted: 10/28/09
  Sex: MALE
   Dx: UNKNOWN OBJECT IN ARM Last transferred: *****
  CrCL: 114.2(est.) (CREAT:1.0mg/dL 10/10/12) BSA (m2): 2.09
   - - - - - - - - - - - - - A C T I V E - - - -
  1 THEOPHYLLINE (INWOOD) TAB, SA
                                            C 11/26 12/26 A
        Give: 100mg PO TID
        C 12/11 01/10 N
   2 DUODERM GEL
        Give: SMALL AMOUNT TOP BID
  3 MASTISOL LIQUID, TOP
                                            C 12/10 01/09 N NF
        Give: ONE VIAL TOP QD-(EVERY DAY)
   4 ACETAMINOPHEN TAB
                                            P 10/24 11/23 N
        Give: 325MG PO Q4H PRN
        Enter ?? for more actions
PI Patient Information
                                    SO Select Order
PU Patient Record Update
                                   NO New Order Entry
Select Action: Next Screen// no New Order Entry
Select DRUG: insulin
     Lookup: VA DRUG CLASS CLASSIFICATION
INSULIN HS501
   TNSIILTN
    Lookup: DRUG NATIONAL DRUG CLASS
    1 HS501 INSULIN HUMULIN 50/50 (NPH/REG) INJ LILY
                                                          HS501
                                                      HS501
    2 HS501 INSULIN LISPRO HUMAN 100 UNIT/ML HUMALOG
       HS501 INSULIN LISPRO HUMAN 100 UNIT/ML NOVOLIN R HS501 INSULIN REG HUMAN 100 UNIT/ML INJ HS501
                                                          HS501
                                                                    N/F
                                                                      N
    4 HS501 INSULIN, ASPART, HUMAN 100 UNIT/ML INJ
                                                                     VISN
```

```
5 HS501 INSULIN, GLARGINE, HUMAN 100 UNIT/ML INJ
Press <RETURN> to see more, '^' to exit this list, '^^' to exit all lists, OR
CHOOSE 1-5: 4 INSULIN, ASPART, HUMAN 100 UNIT/ML INJ HS501 VISN Restriction/Guideline(s) exist. Display? : (N/D): No// NO
Enter RETURN to continue or '^' to exit:
Now doing allergy checks. Please wait. . .
Now processing Clinical Reminder Order Checks. Please wait ...
Now Processing Enhanced Order Checks! Please wait...
Enhanced Order Checks cannot be performed for Local Drug: THEOPHYLLINE
(INWOOD) 100MG SA TAB
  Reason: Drug not matched to NDF
Press Return to continue...
DOSAGE ORDERED: sliding scale
You entered sliding scale is this correct? Yes// YES
UNITS PER DOSE: 1//
MED ROUTE: SUBCUTANEOUS// SO SO
SCHEDULE: tid
  (TID)
     1 TID 09-13-17
2 TID PRN
     3 TID-AC
                     07-11-16
     4 TID-PC 09-13-18
5 TID-SS 07-11-16
Press <RETURN> to see more, '^' to exit this list, OR
CHOOSE 1-5: 1 09-13-17
SCHEDULE TYPE: CONTINUOUS// CONTINUOUS
ADMIN TIMES: 09-13-17//
SPECIAL INSTRUCTIONS:
 1>
START DATE/TIME: DEC 11,2012@15:34// DEC 11,2012@15:34
STOP DATE/TIME: JAN 10,2013@18:00// JAN 10,2013@18:00
Expected First Dose: DEC 11,2012@17:00

      PROVIDER: YARBER, KIM//
      3232323

      NON-VERIFIED UNIT DOSE
      Dec 11, 2012@15:34:21

      IPDCHLDTESTA, ANGUS
      Ward: ICU-M

      PID: 666-11-0022
      Room-Bed: 2114-1

                                                                     Page: 1 of
                                                              Ht(cm): 182.88 (10/10/12)
   DOB: 03/05/78 (34)
                                                              Wt(kg): 86.36 (10/10/12)
 (1)Orderable Item: INSULIN ASPART (NOVOLOG) INJ
                                                                                      <DIN>
      Instructions:
 (2)Dosage Ordered: sliding scale
          Duration:
                                                             (3)Start: 12/11/12 15:34
         Med Route: SUBCUTANEOUS
                                                              (5) Stop: 01/10/13 18:00
 (6) Schedule Type: CONTINUOUS
 (8) Schedule: TID
 (9) Admin Times: 09-13-17
(10) Provider: YARBER,KIM
  (11) Special Instructions:
                                                             U/D
 (12) Dispense Drug
                                                                       Inactive Date
      INSULIN, ASPART, HUMAN 100 UNIT/ML INJ
                                                             1
           Enter ?? for more actions
           Enter ?? for more actions
ED Edit
                                             AC ACCEPT
Select Item(s): Next Screen// ac ACCEPT
NATURE OF ORDER: WRITTEN// W
```

```
NON-VERIFIED UNIT DOSE
                          Dec 11, 2012@15:34:27
                                                         Page:
                                                                  1 of
IPDCHLDTESTA, ANGUS
                             Ward: ICU-M
  PID: 666-11-0022
                            Room-Bed: 2114-1
                                                  Ht(cm): 182.88 (10/10/12)
  DOB: 03/05/78 (34)
                                                   Wt(kg): 86.36 (10/10/12)
*(1)Orderable Item: INSULIN ASPART (NOVOLOG) INJ
                                                                      <DIN>
     Instructions:
*(2)Dosage Ordered: sliding scale
                                                   (3)Start: 12/11/12 15:34
        Duration:
*(4) Med Route: SUBCUTANEOUS
                                                   (5) Stop: 01/10/13 18:00
 (6) Schedule Type: CONTINUOUS
*(8) Schedule: TID
 (9) Admin Times: 09-13-17
*(10)
      Provider: YARBER, KIM [w]
 (11) Special Instructions:
 (12) Dispense Drug
                                                  U/D
                                                            Inactive Date
     INSULIN, ASPART, HUMAN 100 UNIT/ML INJ
                                                  1
        Enter ?? for more actions
    INSULIN, ASPART, HUMAN 100 UNIT/ML INJ
                                                  1
        Enter ?? for more actions
DC Discontinue
                       ED Edit
                                                AL Activity Logs
HD (Hold)
                       RN (Renew)
                       VF Verify
FL Flag
Select Item(s): Next Screen// vf Verify
...a few moments, please.....
Pre-Exchange DOSES:
ORDER VERIFIED.
Enter RETURN to continue or '^' to exit:
```

4.1.4.3. Detailed Allergy/ADR List

The Detailed Allergy/ADR List action displays a detailed listing of the selected item from the patient's Allergy/ADR List. Entry to the *Edit Allergy/ADR Data* option is provided with this list also.

Enter/Edit Allergy/ADR Data

Provides access to the Adverse Reaction Tracking (ART) package to allow entry and/or edit of allergy adverse reaction data for the patient. See the Allergy package documentation for more information on Allergy/ADR processing.

Select Allergy

Allows the user to view a specific allergy.

4.1.4.4. Intervention Menu

This option is only available to those users who hold the PSJ RPHARM key.

The Intervention Menu action allows entry of new interventions and existing interventions to be edited, deleted, viewed, or printed. Each kind of intervention will be discussed and an example will follow.



Note: Interventions can also be dynamically created in response to Order Checks for critical drug-drug interactions and allergy/ADRs. Refer to <u>Section 4.3 Order Checks</u>.

If a change is made to an intervention associated to an inpatient order made in response to critical drug-drug and/or allergy/ADR, the changes are reflected and displayed whenever interventions display.

New interventions entered via the Intervention Menu are at the patient level and are not associated with a particular order. Consequently, new entries made through this menu are not reflected in the OCI listing, the BCMA Display Order detail report, and do not cause highlighting in BCMA.

New: This option is used to add an entry into the APSP INTERVENTION file.

Example: New Intervention

```
Patient Information Sep 22, 2000 08:03:07
PSJPATIENT2,TWO Ward: 1 West
PID: 000-00-0002 Room-Bed: A-6 Ht(cm): 1
                                                                           Page: 1 of
                                                                                   <A>
                                                            Ht(cm): 167.64 (04/21/99)
Wt(kg): 85.00 (04/21/99)
   DOB: 02/22/42 (58)
                                                          Admitted: 09/16/99
   Sex: MALE
    Dx: TEST PATIENT
                                                 Last transferred: *****
Allergies - Verified: CARAMEL, CN900, LOMEFLOXACIN, PENTAMIDINE, PENTAZOCINE,
                            CHOCOLATE, NUTS, STRAWBERRIES, DUST
          Non-Verified: AMOXICILLIN, AMPICILLIN, TAPE, FISH,
                             FLUPHENAZINE DECANOATE
                Remote:
   Adverse Reactions:
 Inpatient Narrative: Inpatient narrative
Outpatient Narrative: This is the Outpatient Narrative. This patient doesn't
like waiting at the pickup window. He gets very angry.
Enter ?? for more actions
PU Patient Record Update NO New Order Entry
DA Detailed Allergy/ADR List IN Intervention Menu
VP View Profile
Select Action: View Profile// IN Intervention Menu
                                 --- Intervention Menu ---
DI Delete Pharmacy Intervention PO Print Pharmacy Intervention ED Edit Pharmacy Intervention VP View Pharmacy Intervention NE Enter Pharmacy Intervention
Select Item(s): NE Enter Pharmacy Intervention
Select APSP INTERVENTION INTERVENTION DATE: T SEP 22, 2000
  Are you adding 'SEP 22, 2000' as a new APSP INTERVENTION (the 155TH)? No// Y
   (Yes)
    APSP INTERVENTION PATIENT: PSJPATIENT2, TWO 02-22-42
                                                                             000000002 N
SC VETERAN
    APSP INTERVENTION DRUG: WAR
     1 WARFARIN 10MG BL100 TAB
2 WARFARIN 10MG U/D BL100 TAB **AUTO STOP 2D**
3 WARFARIN 2.5MG BL100 TAB
4 WARFARIN 2.5MG U/D BL100 TAB **AUTO STOP 2D
5 WARFARIN 2MG BL100 TAB
                                                          TAB **AUTO STOP 2D**
Press <RETURN> to see more, '^' to exit this list, OR
CHOOSE 1-5: 1 WARFARIN 10MG BL100
PROVIDER: PSJPROVIDER, ONE PROV
                                                               TAB
INSTITUTED BY: PHARMACY// <Enter> PHARMACY
INTERVENTION: ALLERGY
RECOMMENDATION: NO CHANGE
```

```
WAS PROVIDER CONTACTED: N NO
RECOMMENDATION ACCEPTED: Y YES
FINANCIAL COST:
REASON FOR INTERVENTION:
 1>
ACTION TAKEN:
 1 >
CLINICAL IMPACT:
 1>
FINANCIAL IMPACT:
 1>
Select Item(s):
```

Edit: This option is used to edit an existing entry in the APSP INTERVENTION file.

Example: Edit an Intervention

```
Patient Information
                           Sep 22, 2000 08:03:07
                                                            Page: 1 of
                               Ward: 1 West
PSJPATIENT2, TWO
                                                                  <A>
  JPATIENT2,TWO
PID: 000-00-0002
                           Room-Bed: A-6
                                                  Ht(cm): 167.64 (04/21/99)
   DOB: 02/22/42 (58)
                                                 Wt(kg): 85.00 (04/21/99)
   Sex: MALE
                                                Admitted: 09/16/99
                                        Last transferred: *****
    Dx: TEST PATTENT
Allergies - Verified: CARAMEL, CN900, LOMEFLOXACIN, PENTAMIDINE, PENTAZOCINE,
                       CHOCOLATE, NUTS, STRAWBERRIES, DUST
        Non-Verified: AMOXICILLIN, AMPICILLIN, TAPE, FISH,
                       FLUPHENAZINE DECANOATE
             Remote:
  Adverse Reactions:
 Inpatient Narrative: Inpatient narrative
Outpatient Narrative: This is the Outpatient Narrative. This patient doesn't
like waiting at the pickup window. He gets very angry.
         Enter ?? for more actions
PU Patient Record Update
PU Patient Record Update
DA Detailed Allergy/ADR List
                                      NO New Order Entry
                                     IN Intervention Menu
VP View Profile
Select Action: View Profile// IN Intervention Menu
                           --- Intervention Menu ---
DI Delete Pharmacy Intervention
                                      PO Print Pharmacy Intervention
ED Edit Pharmacy Intervention
                                      VP View Pharmacy Intervention
NE Enter Pharmacy Intervention
Select Item(s): ED Edit Pharmacy Intervention
Select INTERVENTION: T SEP 22, 2000
                                          PSJPATIENT2, TWO WARFARIN 10MG
INTERVENTION DATE: SEP 22,2000// <Enter>
PATIENT: PSJPATIENT2, TWO// <Enter>
PROVIDER: PSJPROVIDER, ONE // <Enter>
PHARMACIST: PSJPHARMACIST, ONE // <Enter>
DRUG: WARFARIN 10MG// <Enter>
INSTITUTED BY: PHARMACY// <Enter>
INTERVENTION: ALLERGY// <Enter>
OTHER FOR INTERVENTION:
RECOMMENDATION: NO CHANGE// <Enter>
OTHER FOR RECOMMENDATION:
WAS PROVIDER CONTACTED: NO// <Enter>
PROVIDER CONTACTED:
RECOMMENDATION ACCEPTED: YES// <Enter>
AGREE WITH PROVIDER: <Enter>
FINANCIAL COST:
REASON FOR INTERVENTION:
 1>
ACTION TAKEN:
```

```
1>
CLINICAL IMPACT:
1>
FINANCIAL IMPACT:
1>
```

• **Delete:** This option is used to delete an entry from the APSP INTERVENTION file. The pharmacist may only delete an entry that was entered on the same day.

Example: Delete an Intervention

```
Patient Information
                             Sep 22, 2000 08:03:07
                                                             Page: 1 of
                              Ward: 1 West
PSJPATIENT2,TWO
   PID: 000-00-0002
                          Room-Bed: A-6
                                                  Ht(cm): 167.64 (\overline{04/21/99})
   DOB: 02/22/42 (58)
                                                  Wt(kg): 85.00 (04/21/99)
   Sex: MALE
                                                Admitted: 09/16/99
   Dx: TEST PATIENT
                                        Last transferred: **
Allergies - Verified: CARAMEL, CN900, LOMEFLOXACIN, PENTAMIDINE, PENTAZOCINE,
                       CHOCOLATE, NUTS, STRAWBERRIES, DUST
        Non-Verified: AMOXICILLIN, AMPICILLIN, TAPE, FISH,
                       FLUPHENAZINE DECANOATE
             Remote:
  Adverse Reactions:
 Inpatient Narrative: Inpatient narrative
Outpatient Narrative: This is the Outpatient Narrative. This patient doesn't
like waiting at the pickup window. He gets very angry.
          Enter ?? for more actions
PU Patient Record Update
                                       NO New Order Entry
DA Detailed Allergy/ADR List
                                      IN Intervention Menu
VP View Profile
Select Action: View Profile// IN Intervention Menu
                           --- Intervention Menu ---
   Delete Pharmacy Intervention
                                       PO Print Pharmacy Intervention
DI
   Edit Pharmacy Intervention
                                      VP View Pharmacy Intervention
NE Enter Pharmacy Intervention
Select Item(s): DI Delete Pharmacy Intervention
You may only delete entries entered on the current day.
Select APSP INTERVENTION INTERVENTION DATE: T SEP 22, 2000
                                                                  PSJPATIENT2, TWO
   WARFARIN 10MG
SURE YOU WANT TO DELETE THE ENTIRE ENTRY? YES
```

• View: This option is used to display Pharmacy Interventions in a captioned format.

Example: View an Intervention

```
Patient Information
                          Sep 22, 2000 08:03:07
                                                                   1 of
                             Ward: 1 West
PSJPATIENT2, TWO
  JPATIENT2,TWO
PID: 000-00-0002
                                                                 <A>
                          Room-Bed: A-6
                                                 Ht(cm): 167.64 (04/21/99)
  DOB: 02/22/42 (58)
                                                Wt(kg): 85.00 (04/21/99)
  Sex: MALE
                                               Admitted: 09/16/99
   Dx: TEST PATIENT
                                       Last transferred: *****
Allergies - Verified: CARAMEL, CN900, LOMEFLOXACIN, PENTAMIDINE, PENTAZOCINE,
                      CHOCOLATE, NUTS, STRAWBERRIES, DUST
       Non-Verified: AMOXICILLIN, AMPICILLIN, TAPE, FISH,
                      FLUPHENAZINE DECANOATE
             Remote:
  Adverse Reactions:
Inpatient Narrative: Inpatient narrative
Outpatient Narrative: This is the Outpatient Narrative. This patient doesn't
like waiting at the pickup window. He gets very angry.
```

```
Enter ?? for more actions
PU Patient Record Update
                                       NO New Order Entry
DA Detailed Allergy/ADR List
                                      IN Intervention Menu
VP View Profile
Select Action: View Profile// IN Intervention Menu
                           --- Intervention Menu ---
DI Delete Pharmacy Intervention
                                       PO Print Pharmacy Intervention
ED Edit Pharmacy Intervention
                                      VP View Pharmacy Intervention
    Enter Pharmacy Intervention
Select Item(s):VP View Pharmacy Intervention
Select APSP INTERVENTION INTERVENTION DATE: T SEP 22, 2000
                                                                  PSJPATIENT2, TWO
   WARFARIN 10MG
ANOTHER ONE: <Enter>
INTERVENTION DATE: SEP 22, 2000 PATIENT: PSJPATIENT2, TWO
PROVIDER: PSJPROVIDER, ONE PHARMACIST: PSJPHARMACIST
                                      PHARMACIST: PSJPHARMACIST, ONE
  DRUG: WARFARIN 10MG
                                        INSTITUTED BY: PHARMACY
                                       RECOMMENDATION: NO CHANGE
  INTERVENTION: ALLERGY
 WAS PROVIDER CONTACTED: NO RECOMMENDATION ACCEPTED: YES
```

• **Print:** This option is used to obtain a captioned printout of Pharmacy Interventions for a certain date range. It will print out on normal width paper and can be queued to print at a later time.

Example: Print an Intervention

```
Sep 22, 2000 08:03:07 Page:
Patient Information
                                                                   1 of
   PATIENT2,TWO
PID: 000-00-0002
PSJPATIENT2, TWO
                             Ward: 1 West
                                                                 <A>
                          Room-Bed: A-6
                                                Ht(cm): 167.64 (04/21/99)
   DOB: 02/22/42 (58)
                                                 Wt(kg): 85.00 (04/21/99)
                                               Admitted: 09/16/99
   Sex: MALE
   Dx: TEST PATIENT
                                      Last transferred: ******
Allergies - Verified: CARAMEL, CN900, LOMEFLOXACIN, PENTAMIDINE, PENTAZOCINE,
                      CHOCOLATE, NUTS, STRAWBERRIES, DUST
        Non-Verified: AMOXICILLIN, AMPICILLIN, TAPE, FISH,
                      FLUPHENAZINE DECANOATE
            Remote:
   Adverse Reactions:
 Inpatient Narrative: Inpatient narrative
Outpatient Narrative: This is the Outpatient Narrative. This patient doesn't
like waiting at the pickup window. He gets very angry.
         Enter ?? for more actions
PU Patient Record Update
DA Detailed Allergy/ADR List
                                     NO New Order Entry
                                      IN Intervention Menu
VP View Profile
Select Action: View Profile// IN Intervention Menu
                          --- Intervention Menu ---
DI Delete Pharmacy Intervention PO Print Pharmacy Intervention
ED Edit Pharmacy Intervention
                                     VP View Pharmacy Intervention
    Enter Pharmacy Intervention
Select Item(s): PO
                    Print Pharmacy Intervention
  * Previous selection: INTERVENTION DATE equals 7/2/96
 START WITH INTERVENTION DATE: FIRST// T (SEP 22, 2000)
 GO TO INTERVENTION DATE: LAST// T (SEP 22, 2000)
DEVICE: <Enter> NT/Cache virtual TELNET terminal
                                                   Right Margin: 80//
PHARMACY INTERVENTION LISTING
                                           SEP 22,2000 09:20 PAGE 1
INTERVENTION: ALLERGY
```

INTERVENTION DATE: SEP 22,2000	PATIENT: PSJPATIENT2, TWO
PROVIDER: PSJPROVIDER, ONE	PHARMACIST: PSJPHARMACIST, ONE
DRUG: WARFARIN 10MG	INSTITUTED BY: PHARMACY
RECOMMENDATION: NO CHANGE	
WAS PROVIDER CONTACTED: NO	RECOMMENDATION ACCEPTED: YES
PROVIDER CONTACTED:	
SUBTOTAL	1
SUBCOUNT	1
TOTAL	1
COUNT	1

4.1.4.5. View Profile

The View Profile action allows selection of a Long, Short, or NO profile for the patient. The profile displayed in the *Inpatient Order Entry* and *Non-Verified/Pending Orders* options will include IV and Unit Dose orders. The long profile shows all orders, including discontinued and expired orders. The short profile displays recently discontinued/expired orders based on HOURS OF RECENTLY DC/EXPIRED parameter values found in the system and ward parameter files.

Example: Profile View

PSJPATII PID: DOB: Sex: Dx:		Jun 12, 2006@23 Ward: 2ASM Room-Bed: 102-1 Last	Adr trans	Ht(c Wt(k mitted: Eerred:	m): g): 12/11/	(01 01)
		A C T I V :	E				
	CEFAZOLIN 1 GM in 5% DEXTROSE 50 ML	08н	С	06/12	06/22	Н	
2		£	C	06/12	07/12	A	
3	FUROSEMIDE TAB		C	06/01	06/15	HP	
	Give: 40MG PO QAM	ON-VERIF	IED				
4	CAPTOPRIL TAB Give: 25MG PO BID		С	06/14	06/28	N	
		- PENDIN	G				
5	HEPARIN/DEXTROSE INJ, Give: IV	SOLN	?	****	****	Р	
6	LACTULOSE SYRUP		?	****	****	P NF	
	Give: 10GM/15ML PO	BID PRN					
7	LACTULOSE SYRUP Give: 10GM/15ML PO	BID PRN	?	****	****	P NF	
RECENTLY DISCONTINUED/EXPIRED (LAST 8 HOURS)							
	FOLIC ACID TAB	i bibcontinond, n.			06/12		
	Give: 1MG PO QAM						
9	GENTAMICIN 80 MG	0011	С	06/12	06/12	DE	
10	in 5% DEXTROSE 100 ML ISONIAZID TAB	Q8H	С	06/12	06/12	DF	
	Give: 300MG PO QD		ŭ	00,12	00,11	21	
11	POTASSIUM CHLORIDE 10		C	06/12	06/12	DA	
12	in 5% DEXTROSE 1000 M POTASSIUM CHLORIDE 40	~	a	06/12	06/12	DD	
12	in 5% DEXTROSE 250 ML		C	00/12	00/12	עע	
13	PROPRANOLOL TAB	·	С	06/12	06/12	DP	
1.4	Give: 40MG PO Q6H		G	06/10	06/10	-	
14	THIAMINE TAB Give: 100MG PO BID		Ċ	06/12	06/12	E	

	Enter ?? for more actions		
PI	Patient Information	SO	Select Order
PU	Patient Record Update	NO	New Order Entry

The HOURS OF RECENTLY DC/EXPIRED field (#7) has been created in the INPATIENT WARD PARAMETERS file (#59.6). The Inpatient Medications profiles will display the recently discontinued/expired orders that fall within the number of hours specified in this field. The value defined in this field will take precedence over the Inpatient System parameter. The inpatient ward parameter allows for a minimum value of one (1) hour and a maximum value of one hundred twenty (120) hours. The Inpatient Ward Parameters Edit [PSJ IWP EDIT] option allows the user to edit this new ward parameter. If this parameter is not set the software will use the value in the HOURS OF RECENTLY DC/EXPIRED field (#26.8) in the PHARMACY SYSTEM file (#59.7). If neither parameter is set the software will default to twenty-four (24) hours.

The HOURS OF RECENTLY DC/EXPIRED field (#26.8) has been created in the PHARMACY SYSTEM file (#59.7). The Inpatient Medications profiles will display the recently discontinued/expired orders that fall within the number of hours specified in this field. This parameter allows for a minimum value of one (1) hour and a maximum value of one hundred twenty (120) hours. The Systems Parameters Edit [PSJ SYS EDIT] option includes the ability for a user to edit this inpatient site parameter. If neither parameter is set the software will default to twenty-four (24) hours.

On the medication profile in the status column, the codes and the action they represent are as follows:

Order Status: The current status of the order. These statuses include:

- A Active
- N Non-Verified
- O On Call (IV orders only)
- I Incomplete
- HP Placed on hold by provider through CPRS
- H Placed on hold via backdoor Pharmacy
- E Expired
- DP Discontinued by provider through CPRS
- DE Discontinued due to edit via backdoor Pharmacy (Unit Dose orders only)
- D Discontinued via backdoor Pharmacy (IV & UD); discontinued due to edit via backdoor Pharmacy (IV)

The Status column will also display some additional discontinue type actions performed on the order. The codes and the action they represent are as follows:

- DF Discontinued due to edit by a provider through CPRS
- DD Auto discontinued due to death
- DA Auto discontinued due to patient movements

Sets of Complex Orders with a status of "Pending" or "Non-Verified" will be grouped together in the Profile View. They appear as one numbered list item, as shown in the following examples. Once these orders are made active, they will appear individually in the Profile View, with a status of "Active".

If a Unit Dose order has been verified by nursing but has not been verified by pharmacy, it will be listed under the ACTIVE heading with an arrow (->) to the right of its number. A CPRS Med Order will have a "DONE" priority and will display a "d" to the right of the number on all profiles. These orders will display with active orders under the Active header until the pharmacist verifies them.

Orders may be selected by choosing the Select Order action, or directly from the profile using the number displayed to the left of the order. Multiple orders may be chosen by entering the numbers for each order to be included, separated by commas (e.g., 1,2,3), or a range of numbers using the dash (e.g., 1-3).



Note: The START DATE and DRUG sort may be reversed using the INPATIENT PROFILE ORDER SORT field in the INPATIENT USER PARAMETERS file.

Example: Pending Complex Order in Profile View

```
Inpatient Order Entry Mar 07, 2004@13:03:55 Page: 1 of 1
   Mar U7, 2004@13:03

JPATIENT1,ONE Ward: 1 EAST

PID: 000-00-0001 Room-Bed: B-12

DOB: 08/18/20 (81)

Sex: MALT
PSJPATIENT1, ONE
                                                      Ht(cm): ____ (_
Wt(kg): ____ (_
  Sex: MALE
                                                   Admitted: 03/03/04
    Dx: TESTING
                                            Last transferred: ******
  CrCL: <Not Found>
                                                    BSA (m2):
         ------ PENDING COMPLEX ---
                                                     ? **** **** p
     CAPTOPRIL TAB
          Give: 25MG PO ODAILY
        CAPTOPRIL TAB
          CAPTOPRIL TAB
Give: 50MG PO BID
                                                     ? **** **** P
        CAPTOPRIL TAB
          Give: 100MG PO TID
Enter ?? for more actions
PI Patient Information SO Select Order
PU Patient Record Update NO New Order Entry
Select Action: Next Screen//
```

Example: Non-Verified Complex Order in Profile View

```
Inpatient Order Entry Mar 07, 2004@13:03:55
                       Page:
                                                         1 of
PSJPATIENT1,ONE
 JPATIENT1,ONE
PID: 000-00-0001 Ro
DOB: 08/18/20 (81)
Sex: MALE
Dr: TESTING
                      Room-Bed: B-12
                                        Admitted: 03/03/04
  Dx: TESTING
                                Last transferred: ******
 CrCL: <Not Found>
                                       BSA (m2): __
       ---- NON-VERIFIED COMPLEX---
 1 CAPTOPRIL TAB
                                        C 03/26 03/27 N
       Give: 25MG PO QDAILY
```

```
CAPTOPRIL TAB C 03/28 03/29 N
Give: 50MG PO BID
CAPTOPRIL TAB C 03/30 03/31 N
Give: 100MG PO TID

Enter ?? for more actions
PI Patient Information SO Select Order
PU Patient Record Update NO New Order Entry
Select Action: Next Screen//
```

Example: Active Complex Order in Profile View

```
Inpatient Order Entry Mar 07, 2004@15:00:05
                                                      Page:
                                                               1 of
PSJPATIENT1,ONE
  PID: 000-00-0001
DOB: 08/18/20 (81)
                           Ward: 1 EAST
                                            Ht(cm): _
                        Room-Bed: B-12
                                            Wt(kg): _
  Sex: MALE
                                           Admitted: 03/03/04
                                    Last transferred: ******
   Dx: TESTING
 CrCL: <Not Found>
                                           BSA (m2):
                       ----ACTIVE----
     CAPTOPRIL TAB
                                            C 03/26 03/27 A
        Give: 25MG PO QDAILY
 2
      CAPTOPRIL TAB
                                            C 03/28 03/29 A
        Give: 50MG PO BID
 3
      CAPTOPRIL TAB
                                            C 03/30 03/31 A
        Give: 100MG PO TID
        Enter ?? for more actions
                                  SO Select Order
PI Patient Information
PU Patient Record Update
                                  NO New Order Entry
Select Action: Next Screen//
```

Orders that are dispensed via Pharmacy Automated Dispensing Equipment (PADE) will display a 'PD' flag to the right of the order status. If an order is dispensed via PADE and is also a Ward Stock item, the 'WP' flag will display.

Example: PD and WP Flags for PADE / Ward Stock Items

```
Inpatient Order Entry Dec 16, 2015@16:51:41
                                            Page: 1 of 10
MONPATNM, MARILYN
                         Ward: GENERAL
                                                      CAD
  PID: 666-00-0195
                       Room-Bed: GENSUR-2
                                            Ht(cm): ___
  DOB: 07/07/67 (48)
                                            Wt(kg): _
                                       Admitted: 08/29/11
  Sex: FEMALE
-----ACTIVE-----
  1 ACETAMINOPHEN 160MG/5ML LIQUID, ORAL
                                       C 12/02 12/16 A
       Give: 650MG=20.3ML(1 UD CUP) PO Q12H
                                       C 12/03 12/17 A PD
    FAMCICLOVIR TAR
       Give: 250MG PO Q12H
      HALOPERIDOL TAR
                                       C 10/28 12/21 A WP
       Give: 20.25MG PO 024H
PI Patient Information
                               SO Select Order
PU Patient Record Update
                               NO New Order Entry
Select Action: Next Screen//
```

4.1.4.6. Patient Information

The Patient Information screen is displayed for the selected patient. This header contains the patient's demographic data, while the list area contains the Allergy/Adverse Reaction data, and Pharmacy Narratives. If an outpatient is selected, all future appointments in clinics that allow Inpatient Medications unit dose orders will display in the list area, too.

Example: Patient Information

```
Page:

BCMA, EIGHTYNINE-PATIENT

PID: 666-33-0089

DOB: 04/07/35 (75)

Sex: PRACE:

Red: 28, 2011@09:15:52

Page:

Ward: BCMA

Ht(cm):

PID: 666-33-0089

Room-Bed: 13-A

Ht(cm):
                                                                                  1 of
                                                     Admitted: 02/08/02
   Sex: FEMALE
    Dx: BROKEN LEG
                                                Last transferred: ******
Allergies - Verified: STRAWBERRIES
         Non-Verified:
                Remote: No remote data available
  Adverse Reactions:
 Inpatient Narrative:
Outpatient Narrative:
           Enter ?? for more actions
PU Patient Record Update
                                             NO New Order Entry
DA Detailed Allergy/ADR List
                                              IN Intervention Menu
VP View Profile
Select Action: View Profile//
```

4.1.4.7. Select Order

The Select Order action is used to take action on a previously entered order by selecting it from the profile, after the patient is selected and length of profile is chosen.

Example: Selecting and Displaying an Order

```
Inpatient Order Entry Mar 07, 2002@13:10:28
                                             Page: 1 of
PSJPATIENT1,ONE
                       Ward: 1 EAST
 Ht(cm): ____(_
                                     Wt(kg): _
                                    Admitted: 05/03/00
  Sex: MALE
                              Last transferred: ******
  Dx: TESTING
 CrCL: <Not Found>
                                     BSA (m2): _
   ----ACTIVE----
  2 ASPIRIN CAP,ORAL
                                    C 03/07 03/08 A
       Give: 325MG PO QID
     CEPHAPIRIN 1 GM
                                     C 03/04 03/09 A
  in DEXTROSE 5% IN N. SALINE 1000 ML QID
----PENDING ----
                                     ? **** **** P
     in DEXTROSE 10% 1000 ML 125 ml/hr
       Enter ?? for more actions
                           SO Select Order
PI Patient Information
PU Patient Record Update
                             NO New Order Entry
Select Action: Quit// 2
ACTIVE UNIT DOSE Mar 07, 2002@13:10:46
PSJPATIENT1,ONE Mard: 1
                                             Page:
                                                    1 of
 PID: 000-00-0001 Room-Bed: B-12
                                      Ht(cm): _
  DOB: 08/18/20 (81)
                                      Wt(kg): ___
*(1)Orderable Item: ASPIRIN CAP,ORAL
                                                        <DTN>
    Instructions:
*(2)Dosage Ordered: 325MG
       Duration:
                                        *(3)Start: 03/07/02 13:10
      Med Route: ORAL
BCMA ORDER LAST ACTION: 03/07/02 13:09 Given*
                                       *(5) Stop: 03/08/02 24:00
```

```
(6) Schedule Type: CONTINUOUS
*(8) Schedule: QID
     Admin Times: 09-13-17-21
 (9)
*(10) Provider: PSJPROVIDER, ONE [es]
 (11) Special Instructions:
 (12) Dispense Drug
                                              U/D
                                                        Inactive Date
    ASPIRIN BUFFERED 325MG TAB
                                              1
      Enter ?? for more actions
DC Discontinue ED Edit
                                             AL Activity Logs
HD Hold VF (Verify)
Select Item(s): Next Screen//
```

Example: Order View For An Outpatient With Inpatient Orders

```
ACTIVE UNIT DOSE
                               Nov 28, 2003@10:55:47
                                                               Page:
                                                                        1 of 2
PSJPATIENT3, THREE
PID: 000-00-0003 Cl
                             Clinic: CLINIC (PAT)
                        Clinic Date: 10/31/03 08:00 Ht(cm): _____
   DOB: 02/01/55 (48)
                                                        Wt(kg): __
*(1)Orderable Item: CAPTOPRIL TAB
                                                                             <DIN>
      Instructions:
*(2)Dosage Ordered: 25MG
                                                       *(3)Start: 10/31/03 08:00
*(4)
         Med Route: ORAL (BY MOUTH)
                                                       *(5) Stop: 11/29/03 12:56
 (6) Schedule Type: CONTINUOUS
*(8) Schedule: BID
(9) Admin Times: 08-20
*(10) Provider: PSJPROVIDER,ONE [s]
                                                       DURATION:
 (11) Special Instructions:
 (12) Dispense Drug
                                                      U/D
                                                                  Inactive Date
   CAPTOPRIL 25MG TABS
                                                      1
        Enter ?? for more actions
DC Discontinue ED Edit
HD Hold RN Renew
FL Flag VF (Verify)
                                                     AL Activity Logs
Select Item(s): Next Screen//
```

The list area displays detailed order information and allows actions to be taken on the selected Unit Dose order. A number displayed to the left of the field name identifies fields that may be edited. If a field, marked with an asterisk (*) next to its number, is edited, it will cause this order to be discontinued and a new one created. If a pending order is selected, the system will determine any default values for fields not entered through CPRS and display them along with the data entered by the provider.

The BCMA ORDER LAST ACTION field will only display when an action has been performed through BCMA on this order. This information includes the date and time of the action and the BCMA action status. If an asterisk (*) appears after the BCMA status, this indicates an action was taken on the prior order that is linked to this order. Actions, displayed in the Action Area, enclosed in parenthesis are not available to the user. In the example above, the action Verify is not available to the user since it was previously verified. If an order was placed for an Outpatient for a clinic appointment date/time for an appropriate clinic, the Order View screen will display the Clinic Date and Time.

Only users with the appropriate keys will be allowed to take any available actions on the Unit Dose or IV order. (See p. 69 under IV.)

4.1.5. Order Actions

The Order Actions are the actions available in the Action Area of the List Manager Screen. These actions pertain to the patient's orders and include editing, discontinuing, verifying, etc.

4.1.5.1. Discontinue

When an order is discontinued, the order's Stop Date/Time is changed to the date/time the action is taken. An entry is placed in the order's Activity Log recording who discontinued the order and when the action was taken. Pending and Non-verified orders are deleted when discontinued and will no longer appear on the patient's profile. Please see the Patient Profile section of this document for more discussion about the discontinued statuses available and screen captures of how they appear.



Note: Any orders placed through the Med Order Button cannot be discontinued.

Example: Discontinue an Order

```
DOB: 08/18/20 (80)

SEP 28, 2000 13:3

Ward: 1 EAST

Room-Bed: B-12

Sex: MAI.F
                      Sep 28, 2000 13:32:18
Inpatient Order Entry
                                                      Page:
                                                              1 of
                         Ward: 1 EAST
PSJPATIENT1,ONE
                                             Ht(cm): ____(__
                                            Wt(kg): _
                                    Admitted: 05/03/00
  Sex: MALE
  Dx: TESTING
                                   Last transferred: ******
                                          BSA (m2): _
 CrCL: <Not Found>
         - - - - - - - - - - - A C T I V E - - - - -
  1 MULTIVITAMINS 1 ML
                                          C 09/27 10/02 A
      in 0.9% NACL 500 ML QID PRN
      2 AMPICILLIN CAP
        Give: 500MG PO QID
  3 AMPICILLIN INJ
       Give: 1MG IVPB QID
     PROPRANOLOL TAB
        Give: 10MG PO TID
        Enter ?? for more actions
PU Patient Record Update
                                  NO New Order Entry
Select Action: Quit// 2
PENDING UNIT DOSE (ROUTINE) Sep 28, 2000 13:33:17
                                                     Page: 1 of
  JPATIENT1,ONEWard: 1 EASTPID: 000-00-0001Room-Bed: B-12
                          Ward: 1 EAST
PSJPATIENT1, ONE
  PID: 000-00-0001
DOB: 08/18/20 (80)
Sex: MALE
                                            Ht(cm): _____
                                            Wt(kg): _
                                          Admitted: 05/03/00
   Dx: TESTING
                                    Last transferred: ******
*(1)Orderable Item: AMPICILLIN CAP
     Instructions:
 *(2)Dosage Ordered: 500MG
                                               (3)Start: 09/27/00 15:00
       Duration:
                                       REQUESTED START: 09/27/00 09:00
*(4) Med Route: ORAL
                                          (5) Stop: 10/11/00 24:00
 (6) Schedule Type: CONTINUOUS
*(8) Schedule: QID
     Admin Times: 01-09-15-20
 (9)
*(10)
      Provider: PSJPROVIDER,ONE [w]
 (11) Special Instructions:
(12) Dispense Drug
                                              II/D
                                                       Inactive Date
     AMPICILLIN 500MG CAP
        Enter ?? for more actions
DC Discontinue ED Edit
                                              AL Activity Logs
```

```
HD (Hold) RN (Renew)

FL Flag VF Verify

Select Item(s): Next Screen// DC Discontinue

Do you want to discontinue this order? Yes// <Enter> (Yes)

NATURE OF ORDER: WRITTEN// <Enter>

Requesting PROVIDER: PSJPROVIDER,ONE // <Enter> PROV ...ORDER DISCONTINUED!

Select DRUG:
```

When an action of DC (Discontinue) is taken on one child order that is part of a Complex Order, a message will display informing the user that the order is part of a Complex Order, and the user is prompted to confirm that the action will be taken on all of the associated child orders.

Example: Discontinue a Complex Order

```
Feb 25, 2004@21:25:50
ACTIVE UNIT DOSE
                                                            Page: 1 of
  JPATIENT1,ONE
PID: 000-00-0001
PSJPATIENT1, ONE
                             Ward: 1 EAST
                                                 Ht(cm): ____(_
Wt(kg): ____(_
                           Room-Bed: B-12
   DOB: 08/18/20 (80)
*(1)Orderable Item: ASPIRIN TAB
                                                                         <DIN>
      Instructions:
 *(2)Dosage Ordered: 650MG
        Duration:
                                                    *(3)Start: 03/26/01 14:40
 *(4) Med Route: ORAL
                                                   *(5) Stop: 03/28/01 24:00
 (6) Schedule Type: CONTINUOUS
 *(8) Schedule: QDAILY
      Admin Times: 1440
Provider: PSJPROVIDER,ONE [es]
 (9)
*(10)
 (11) Special Instructions:
 (12) Dispense Drug
                                                    U/D
                                                              Inactive Date
   ASPIRIN BUFFERED 325MG TAB
                                                    2.
        Enter ?? for more actions
DC Discontinue ED (Edit)
HD Hold RN Renew
                                                   AL Activity Logs
FL Flag
                       VF (Verify)
Select Item(s): Next Screen//
Select Item(s): Next Screen// DC Discontinue
This order is part of a complex order. If you discontinue this order the
following orders will be discontinued too (unless the stop date has already
been reached).
Press Return to continue... <Enter>
       CAPTOPRIL TAR
                                               C 03/26 03/27 N
        Give: 25MG PO QDAILY
        CAPTOPRIL TAB
                                               C 03/26 03/29 N
       Give: 100MG PO TID
Press Return to continue... <Enter>
Do you want to discontinue this series of complex orders? Yes//
```

4.1.5.2. Edit

This action allows modification of any field shown on the order view that is preceded by a number in parenthesis (#).

Example: Edit an Order

```
PSJPATIENT1, ONE
                                  Ward: 1 EAST
   PID: 000-00-0001
                             Room-Bed: B-12
                                                      Ht(cm): ____(
   DOB: 08/18/20 (80)
                                                      Wt(kg): _
*(1)Orderable Item: AMPICILLIN CAP
       Instructions:
 *(2)Dosage Ordered: 500MG
 Duration:
*(4) Med Route: ORAL
                                                        *(3)Start: 09/07/00 15:00
                                                        *(5) Stop: 09/21/00 24:00
  (6) Schedule Type: CONTINUOUS
 *(8) Schedule: QID
(9) Admin Times: 01-0
       Admin Times: 01-09-15-20
Provider: PSJPROVIDER,ONE [es]
 (10)
 (11) Special Instructions:
 (12) Dispense Drug
                                                        U/D
                                                                   Inactive Date
   AMPICILLIN 500MG CAP
                                                        1
       Enter ?? for more actions
DC Discontinue ED Edit
HD Hold RN Renew
FL Flag VF Verify
                                                       AL Activity Logs
                         VF Verify
FL Flag
Select Item(s): Next Screen//
```

If a field marked with an asterisk (*) to the left of the number is changed, the original order will be discontinued, and a new order containing the edited data will be created. The Stop Date/Time of the original order will be changed to the date/time the new edit order is accepted. The old and new orders are linked and may be viewed using the History Log function. When the screen is refreshed, the field(s) that was changed will now be shown in **reverse video** and "This change will cause a new order to be created" will be displayed in the message window.

Note: The first time a field marked with an asterisk (*) is selected for editing, if CPRS Provider Overrides and/or Pharmacist Interventions exist for the order, entering Y (Yes) at the prompt: "Order Check Overrides/Interventions exist for this order. Display? (Y/N)? Y//" displays the following:

Heading information first, followed by a summary of the Current CPRS Order Checks overridden by the Provider, as well as the Overriding Provider, plus title, Override Entered By, plus title, Date/Time Entered, and the Override Reason.

Example: Edit an Order with Provider Overrides/Interventions

```
______
     ** Current Provider Overrides for this order **
______
Overriding Provider: PSJPROVIDER, ONE (PROVIDER)
Override Entered By: PSJPROVIDER, ONE (PROVIDER)
 Date/Time Entered: 07/11/11 09:45
   Override Reason: testing functionality of PO & PI
 CRITICAL drug-drug interaction: TAMOXIFEN CITRATE 10MG TAB and WARFARIN NA
 (GOLDEN STATE) 1MG TAB [ACTIVE] - The concurrent use of tamoxifen or
 toremifene may increase the effects of anticoagulants. - Monograph Available
 SIGNIFICANT drug-drug interaction: TAMOXIFEN CITRATE 10MG TAB and
 THIORIDAZINE HCL 10MG TAB [UNRELEASED] - Concurrent use of inhibitors of CYP
 P-450-2D6 may decrease the effectiveness of tamoxifen in preventing breast
 cancer recurrence. Concurrent use of amiodarone or thioridazine may increase
 the risk of potentially life-threatening cardiac arrhythmias, including
 torsades de pointes. - Monograph Available
```

Once a Complex Order is made active, the following fields may not be edited:

- ADMINISTRATION TIME
- Any field where an edit would cause a new order to be created. These fields are denoted with an asterisk in the Detailed View of a Complex Order.

If a change to one of these fields is necessary, the Complex Order must be discontinued and a new Complex Order must be created.

Example: Edit an Order

```
NON-VERIFIED UNIT DOSE Sep 13, 2000 15:26:46
                                                         Page: 1 of 2
  JPATIENT1,ONE Ward: 1 EAST
PID: 000-00-0001 Room-Bed: B-12
                           Ward: 1 EAST
PSJPATIENT1,ONE
                                                 Ht(cm): ____
  DOB: 08/18/20 (80)
                                                Wt(kg): _____
 *(1)Orderable Item: AMPICILLIN CAP
      Instructions:
 *(2)Dosage Ordered: 500MG
 Duration:
*(4) Med Route: ORAL
                                                   *(3)Start: 09/13/00 20:00
                                                   *(5) Stop: 09/27/00 24:00
 (6) Schedule Type: CONTINUOUS
 *(8) Schedule: QID
(9) Admin Times: 01-09-15-20
      Provider: PSJPROVIDER,ONE
 (10)
 (11) Special Instructions:
 (12) Dispense Drug
                                                   U/D
                                                            Inactive Date
     AMPICILLIN 500MG CAP
        This change will cause a new order to be created.
                            AC ACCEPT
ED Edit
Select Item(s): Next Screen//
```

If the ORDERABLE ITEM or DOSAGE ORDERED fields are edited, the Dispense Drug data will not be transferred to the new order. If the Orderable Item is changed, data in the DOSAGE ORDERED field will not be transferred. New Start Date/Time, Stop Date/Time, Login Date/Time, and Entry Code will be determined for the new order. Changes to other fields (those without the asterisk) will be recorded in the order's activity log.

If the Dispense Drug or Orderable Item has a non-formulary status, this status will be displayed on the screen as "*N/F*" beside the Dispense Drug or Orderable Item.

If the DISPENSE DRUG is edited, an entry in the order's activity log is made to record the change.

If an Orderable Item or any starred fields are edited, enhanced order checking is performed. Changing the Dispense Drug will not trigger enhanced order checking.

```
Ht(cm): _____ (___
Wt(kg): _____ (___
  DOB: 12/11/48 (63)
                                  Sex: MALE
   Dx: ADM TO TEST DIETETICS EXTRACT Last transferred: *******
                                         BSA (m2): __
 CrCL: <Not Found>
        1 HALOPERIDOL TAB
                                         C 09/11 09/13 A
       Give: 1MG PO NOW
    MAXIDE 50/75 TAB
                                         C 09/11 09/13 A
       Give: 50MG PO BID-NOON
    WARFARIN TAB
                                         C 09/11 09/13 A
       Give: 2MG PO BID
    AMIKACIN INJ, SOLN
                                         P 09/11 09/13 A
      Give: 500MG/2ML PO BID2 PRN
       --- RECENTLY DISCONTINUED/EXPIRED (LAST 120 HOURS) -----
                                        P 09/11 09/11 DE
  5 AMIKACIN INJ, SOLN
+ Enter ?? for more actions
PU Patient Record Update NO New Order Entry
Select Action:Next Screen// SO Select Order
Select ORDERS (1-5): 1
                       Sep 11, 2012@07:23:07
ACTIVE UNIT DOSE
                                                  Page: 1 of 2
                         Ward: GEN MED
FROPATNM, MISTER
  PID: 666-00-0728
                       Room-Bed: A-5
                                             Ht(cm): _____ (___
Wt(kg): ____ (___
  DOB: 12/11/48 (63)
*(2)Dosage Ordered: 1MG
        Duration:
                                             *(3)Start: 09/11/12 07:20
       Med Route: ORAL (BY MOUTH)
                                             *(5) Stop: 09/13/12 24:00
(6) Schedule Type: CONTINUOUS
*(8) Schedule: NOW
    Admin Times:
*(10) Provider: VARGAS, ALBERTO [w]
(11) Special Instructions:
(12) Dispense Drug
                                             U/D
                                                     Inactive Date
   HALOPERIDOL 1MG S.T. Sep 11, 2012@07:23:18 1
     Enter ?? for more actions
DC Discontinue ED Edit
                                          AL Activity Logs
HD Hold
                     RN Renew
FL Flag
                     VF (Verify)
Select Item(s): Next Screen// ED Edit
Select FIELDS TO EDIT: 2
Available Dosage(s)
    1. 1MG
Select from list of Available Dosages or Enter Free Text Dose: 1MG// 2 2MG
You entered 2MG is this correct? Yes// YES
                                                  Page: 1 of 2
NON-VERIFIED UNIT DOSE
                         Sep 11, 2012@07:23:18
  DPATNM, MISTER Ward: GEN MED
PID: 666-00-0728 Room-Bed: A-5
                          Ward: GEN MED
FROPATNM, MISTER
                                             Ht(cm): ____ (____
Wt(kg): ____ (____
  DOB: 12/11/48 (63)
                                         Admitted: 12/21/98
Sex: MALE
```

```
Dx: ADM TO TEST DIETETICS EXTRACT Last transferred: *******
  CrCL: <Not Found>
                                                BSA (m2): ___
*(1)Orderable Item: HALOPERIDOL TAB
     Instructions:
*(2)Dosage Ordered: 2MG
                                                    *(3)Start: 09/11/12 07:23
         Duration:
       Med Route: ORAL (BY MOUTH)
                                                    *(5) Stop: 09/13/12 24:00
 (6) Schedule Type: CONTINUOUS
*(8) Schedule: NOW
(9) Admin Times: *(10) Provider:
      Provider: VARGAS, ALBERTO
(11) Special Instructions:
         This change will cause a new order to be created.
ED Edit
                                     AC ACCEPT
Select Item(s): Next Screen// AC ACCEPT
Now doing allergy checks. Please wait...
Now processing Clinical Reminder Order Checks. Please wait ...
Now Processing Enhanced Order Checks! Please wait...
Press Return to continue...
NATURE OF ORDER: SERVICE CORRECTION//
...discontinuing original order...
...creating new order...(you will now work on this new order).
```

4.1.5.3. Verify

Orders must be accepted and verified before they can become active and are included on the pick list, BCMA VDL, etc. If AUTO-VERIFY is enabled for the pharmacist, new orders immediately become active after entry or finish (pending orders entered through CPRS). Orders verified by nursing prior to pharmacy verification are displayed on the profile under the active header marked with an arrow (->) to the right of the order number.

When an action of VF (Verify) is taken on one child order that is part of a Complex Order, a message will display informing the user that the order is part of a Complex Order, and the user is prompted to confirm that the action will be taken on all of the associated child orders.

Note: Orders that have been accepted by the pharmacist will appear on the BCMA VDL if verified by a nurse.

Note: AUTO-VERIFY is controlled by the ALLOW AUTO-VERIFY FOR USER field in the INPATIENT USER PARAMETERS file. For more information on the Auto-Verify function, see the Edit User Parameters section of the Pharmacy Supervisor Manual.

Note: The user will not be allowed to finish an order that contains a schedule that is considered to be non-standard. Schedules must be selected from the ADMINISTRATION SCHEDULE file, with the following exceptions:

- a. Schedule containing PRN: (Ex. TID PC PRN). If the schedule contains PRN, the base schedule must be in the ADMINISTRATION SCHEDULE file.
- b. Day of week schedules (Ex. MO-FR or MO-FR@0900)
- c. Admin time only schedules (Ex. 09-13)

If the Dispense Drug or Orderable Item has a non-formulary status, this status will be displayed on the screen as "*N/F*" beside the Dispense Drug or Orderable Item.

Example: Verify an Order

```
Inpatient Order Entry Mar 07, 2002@13:03:55 Page: 1 of 1
PSJPATIENT1,ONE Ward: 1 EAST

PID: 000-00-0001 Room-Bed: B-12 Ht(cm): _____ (_____)

DOB: 08/18/20 (81) Wt(kg): _____ (_____)
                          Sex: MALE
   Dx: TESTING
                                       Last transferred: ******
  CrCL: <Not Found>
                                                BSA (m2):
  ----ACTIVE----
  2 CEPHAPIRIN 1 GM in DEXTROSE 5% IN N. SALINE 1000 ML QID
                              O 03/07 03/07 E
  3 d->ASPIRIN CAP,ORAL
    Give: 650MG PO NOW
          4 in DEXTROSE 10% 1000 ML 125 ml/hr ? **** ***** P
Enter \ref{thm:property} for more actions SO Select Order PU Patient Record Update NO New Order Entry
Select Action: Quit// 3
EXPIRED UNIT DOSE (DONE) Mar 07, 2002@13:05:07
PSJPATIENT1,ONE Ward: 1 EAST
PID: 000-00-0001 Room-Bed: B-12 Ht(cm):
DOB: 08/18/20 (81) Wt(kg):
                                                           Page: 1 of 2
                                                  Ht(cm): ____(_
Wt(kg): ____(_
*(1)Orderable Item: ASPIRIN CAP,ORAL
                                                                         <DIN>
     Instructions: 650MG
*(2)Dosage Ordered: 650MG
Duration:
                                                  *(3)Start: 03/07/02 12:57
        Med Route: ORAL (BY MOUTH)
BCMA ORDER LAST ACTION: 03/07/02 12:59 Given *(5) Stop: 03/07/02 12:57
(6) Schedule Type: ONE TIME
*(8) Schedule: NOW
(9) Admin Times:
*(10) Provider: PSJPROVIDER,ONE [es]
 (11) Special Instructions:
                                                  U/D Inactive Date
 (12) Dispense Drug
   ASPIRIN BUFFERED 325MG TAB
       Enter ?? for more actions
DC (Discontinue) ED (Edit)
HD (Hold) RN (Renew)
FL Flag VF Verify
                                                  AL Activity Logs
                         RN (Renew)
```

```
Select Item(s): Next Screen// VF Verify

WARNING: Dosage Ordered and Dispense Units do not match.
Please verify Dosage.

Would you like to continue verifying the order? No//
...a few moments, please....

Pre-Exchange DOSES: 0// <Enter>

ORDER VERIFIED.

Enter RETURN to continue or '^' to exit: <Enter>
```

When orders have been verified, the pharmacist must provide information for the Pre-Exchange Units Report. After verifying an order, the user is prompted to identify the number of units required before the next cart exchange (pre-exchange units). Information will be requested for each order that has been verified. When the user finishes entering new orders, a Pre-Exchange Report will be printed. The report lists the patients' name, ward location, room and bed, Orderable Item, Dispense Drug, and pre-exchange needs for each order. This report can be printed to the screen or queued to print on a printer. It is advisable that the user prints a copy on the printer. The default device for the Pre-Exchange Units Report is the PRE-EXCHANGE REPORT DEVICE field in the INPATIENT WARD PARAMETER file. If the pharmacist enters an output device that is different from the device in this file, an option to override the field and define a temporary device for the remainder of this session is displayed. Once the user exits this option, the report cannot be reprinted.



Note: The user will have the ability to enter a Progress Note for a "DONE" priority order.

4.1.5.4. Hold

Only active orders may be placed on hold. Orders placed on hold will continue to show under the ACTIVE heading on the profiles until removed from hold. Any orders placed on hold through the pharmacy options cannot be released from hold using any of the CPRS options. An entry is placed in the order's Activity Log recording the user who placed/removed the order from hold and when the action was taken.

If the Dispense Drug or Orderable Item has a non-formulary status, this status will be displayed on the screen as "*N/F*" beside the Dispense Drug or Orderable Item.

Example: Place an Order on Hold

```
Feb 25, 2001@21:25:50
ACTIVE UNIT DOSE
                                                       Page:
                                                               1 of
PSJPATIENT1, ONE
                           Ward: 1 EAST
  PID: 000-00-0001
                                              Ht(cm): _
                         Room-Bed: B-12
  DOB: 08/18/20 (80)
                                              Wt(kg): _
*(1)Orderable Item: ASPIRIN TAB
                                                                   <DIN>
     Instructions:
*(2)Dosage Ordered: 650MG
        Duration:
                                                *(3)Start: 02/26/01 14:40
*(4) Med Route: ORAL
                                                *(5) Stop: 02/28/01 24:00
 (6) Schedule Type: CONTINUOUS
*(8) Schedule: QDAILY
```

```
(9) Admin Times: 1440
*(10) Provider: PSJPROVIDER, ONE [es]
 (11) Special Instructions:
 (12) Dispense Drug
                                           U/D
                                                    Inactive Date
    ASPIRIN BUFFERED 325MG TAB
                                           2
     Enter ?? for more actions
DC Discontinue
                   ED Edit
                                         AL Activity Logs
HD Hold
                    RN Renew
FL Flag
                    VF (Verify)
Select Item(s): Next Screen// HD Hold
Do you wish to place this order 'ON HOLD'? Yes// <Enter> (Yes)
NATURE OF ORDER: WRITTEN// <Enter>
COMMENTS:
 1>TESTING
 2>
EDIT Option: . <Enter>
Enter RETURN to continue or '^' to exit: <Enter>
-----report continues------
```

Notice that the order shows a status of "H" for hold in the right side of the Aspirin Tablet order below.

Example: Place an Order on Hold (continued)

```
HOLD UNIT DOSE
                            Feb 25, 2001@21:27:57 Page: 1 of 2
  JPATIENT1,ONE
PID: 000-00-0001
PSJPATIENT1,ONE
                             Ward: 1 EAST
                                                   Ht(cm): _
                            Room-Bed: B-12
   DOB: 08/18/20 (80)
                                                   Wt(kg): ____(
 *(1)Orderable Item: ASPIRIN TAB
                                                                           <DIN>
      Instructions:
 *(2)Dosage Ordered: 650MG
          Duration:
                                                     *(3)Start: 02/26/01 14:40
 *(4) Med Route: ORAL
                                                     *(5) Stop: 02/28/01 24:00
 (6) Schedule Type: CONTINUOUS
 *(8) Schedule: QDAILY
(9) Admin Times: 1440
(9) Admin Times: 1440
*(10) Provider: PSJPROVIDER,ONE [es]
 (11) Special Instructions:
 (12) Dispense Drug
                                                     II/D
                                                               Inactive Date
  ASPIRIN BUFFERED 325MG TAB
                                                    2
        Enter ?? for more actions
DC Discontinue ED (Edit)
HD Hold RN (Renew)
FI Flag VF (Verify)
                                             AL Activity Logs
                        VF (Verify)
FL Flag
Select Item(s): Next Screen// <Enter>
                            Feb 25, 2001@21:28:20
Ward: 1 EAST
HOLD UNIT DOSE
  PID: 000-00-0001 Room-Bed: B-12
DOB: 08/18/20 (80)
                                                            Page: 2 of 2
PSJPATIENT1,ONE
                                                   Ht(cm): _
                                                   Wt(kg): _
(7)Self Med: NO
Entry By: PSJPROVIDER, ONE
                                               Entry Date: 02/25/01 21:25
(13) Comments:
 TESTING
          Enter ?? for more actions
DC Discontinue ED (Edit)
HD Hold RN (Renew
                                                  AL Activity Logs
HD Hold
                         RN (Renew)
```

```
VF (Verify)
FL Flag
 Select Item(s): Ouit// <Enter>
Unit Dose Order Entry Feb 25, 2001@21:30:15 
                                                                                                                                                                                                                                                                                              Page: 1 of 1
                                                                                                                                                                                                Admitted: 05/03/00
              Sex: MALE
                 Dx: TESTING
                                                                                                                                                                                             Last transferred: ******
      -----ACTIVE-----
                                                                                                                                                                                                                                 C 02/26 02/28 H
              1 ASPIRIN TAB
                                              Give: 650MG ORAL QDAILY
                                              Enter ?? for more actions
                                                                                                                                                                                SO Select Order
PI Patient Information
PU Patient Record Update
Select Action: Out to
                                                                                                                                                                                       NO New Order Entry
 Select Action: Quit//
```

4.1.5.5. Renew

Medication orders (referred to in this section as orders) that may be renewed include the following:

- All non-complex active Unit Dose and IV orders.
- Orders that have been discontinued due to ward transfer or treating specialty change.
- Expired orders containing an administration schedule (Unit Dose and scheduled IV orders) that have not had a scheduled administration time since the last BCMA action was taken.
- Expired orders not containing an administration schedule (continuous IV orders) that
 have had an expired status less than the time limit defined in the EXPIRED IV TIME
 LIMIT field in the PHARMACY SYSTEM file.

Note: Complex Orders may only be renewed if all associated child orders are renewable.

Renewing Orders with CPRS Overrides/Pharmacist Interventions

When renewing an order, if CPRS Provider Overrides and/or Pharmacy Interventions exist for the order, entering Y (Yes) at the prompt: "Order Check Overrides/Interventions exist for this order. Display? (Y/N)? Y//" displays the heading information first, followed by a summary of the Current CPRS Order Checks overridden by the Provider.

If current Pharmacist Interventions exist, they will display with the following fields (if populated), Heading, Intervention Date/Time, Provider, Pharmacist, Drug, Instituted By, Intervention, Recommendation, and Originating Package.

Example: Renew an Order with Provider Overrides/Interventions

63

```
Override Entered By: PSJPROVIDER, ONE (PROVIDER)
 Date/Time Entered: 07/11/11 09:45
   Override Reason: testing functionality of PO & PI
 CRITICAL drug-drug interaction: TAMOXIFEN CITRATE 10MG TAB and WARFARIN NA
  (GOLDEN STATE) 1MG TAB [ACTIVE] - The concurrent use of tamoxifen or
 toremifene may increase the effects of anticoagulants. - Monograph Available
 SIGNIFICANT drug-drug interaction: TAMOXIFEN CITRATE 10MG TAB and
 THIORIDAZINE HCL 10MG TAB [UNRELEASED] - Concurrent use of inhibitors of CYP
 P-450-2D6 may decrease the effectiveness of tamoxifen in preventing breast
 cancer recurrence. Concurrent use of amiodarone or thioridazine may increase
 the risk of potentially life-threatening cardiac arrhythmias, including
 torsades de pointes. - Monograph Available
Press RETURN to Continue or '^' to Exit:
______
      ** Current Pharmacist Interventions for this order **
Intervention Date/Time: 07/11/11 09:50
Pharmacist: PSJPHARMACIST, ONE
                                         Drug: TAMOXIFEN CITRATE 10MG TAB
 Instituted By: PHARMACY
Intervention: CRITICAL DRUG INTERACTION
Originating Package: INPATIENT
```

Note: When Renewing an Order in Inpatient Medications, if Current CPRS Provider Overrides do not exist and Pharmacist Interventions do exist for the order, the following displays:

Renewing Active Orders

The following applies when the RN (Renew) action is taken on any order with a status of "Active":

- A new Default Stop Date/Time is calculated for the order using the same calculation applied to new orders. The starting point of the Default Stop Date/Time calculation is the date and time that the order was signed in CPRS or the date and time that the RN (Renew) action was taken in Inpatient Medications.
- The RN (Renew) action does not create a new order.
- The Start Date/Time is not available for editing when an order is renewed.

Note: Orders having a schedule type of One-Time or On Call must have a status of "Active" in order to be renewed.

Renewing Discontinued Orders

IV and Unit Dose orders that have been discontinued, either through the (DC) Discontinue action or discontinued due to edit, cannot be renewed.

IV and Unit Dose medication orders that have been discontinued due to ward transfer or treating specialty change will allow the (RN) Renew action.

Renewing Expired Unit Dose Orders

The following applies to expired Unit Dose orders having a schedule type of Continuous or PRN.

- 1. The RN (Renew) action will not be available on an order with a status of "Expired" if either of the following two conditions exist:
 - a. If the difference between the current system date and time and the last scheduled administration time is greater than the frequency of the schedule. This logic will be used for schedules with standard intervals (for example, Q7H).
 - b. If the current system date and time is greater than the time that the next dose is due. This logic is used for schedules with non-standard intervals (for example, Q6H 0600-1200-1800-2400).
- 2. A new Default Stop Date/Time is calculated for the order using the same calculation applied to new orders. The starting point of the Default Stop Date/Time calculation is the date and time that the order was signed in CPRS or the date and time that the RN (Renew) action was taken in Inpatient Medications.
- 3. The (RN) Renew action does not create a new order.
- 4. The Start Date/Time is not available for editing when an order is renewed.
- 5. The renewed order has a status of "Active."

Renewing Expired Scheduled IV Orders

The following applies to only IV orders that have a scheduled administration time.

- 1. The RN (Renew) action is not available on a scheduled IV order with a status of "Expired" if either of the following two conditions exist:
 - a. If the difference between the current system date and time and the last scheduled administration time is greater than the frequency of the schedule. This logic is used for schedules with standard intervals (for example, Q7H).
 - b. If the current system date and time is greater than the time that the next dose is due. This logic is used for schedules with non-standard intervals (for example, Q6H 0600-1200-1800).

- 2. A new Default Stop Date/Time is calculated for the order using the same calculation applied to new orders. The starting point of the Default Stop Date/Time calculation is the date and time that the order was signed in CPRS or the date and time that the RN (Renew) action was taken in Inpatient Medications.
- 3. The RN (Renew) action does not create a new order.
- 4. The Start Date/Time is not available for editing when an order is renewed.
- 5. The renewed order has a status of "Active."

Renewing Expired Continuous IV Orders

The following applies to IV orders that do not have a scheduled administration time.

- 1. For Continuous IV orders having a status of "Expired," the "Expired IV Time Limit" system parameter controls whether or not the RN (Renew) action is available. If the number of hours between the expiration date/time and the current system date and time is less than this parameter, the RN (Renew) action is allowed. This parameter has a range of 0 to 24 hours, and may be changed using the *PARameters Edit Menu* option.
- 2. If the RN (Renew) action is taken on a continuous IV order, a new Default Stop Date/Time is calculated using existing Default Stop Date/Time calculations. The starting point of the Default Stop Date/Time calculation is the date and time that the order was signed in CPRS or the date and time that the RN (Renew) action was taken in Inpatient Medications.
- 3. The RN (Renew) action does not create a new order.
- 4. The Start Date/Time is not available for editing when an order is renewed.
- 5. The renewed order has a status of "Active."

Renewing Complex Orders

When an action of RN (Renew) is taken on one child order that is part of a Complex Order, a message will display informing the user that the order is part of a Complex Order, and the user is prompted to confirm that the action will be taken on all of the associated child orders.



Notes:

- 1. Only Complex Orders created with the conjunction AND will be available for renewal.
- 2. Orders created by checking the "Give additional dose now" box in CPRS, when ordered in conjunction with a Complex Order, will not be available for renewal.

Example: Renew a Complex Order

```
Instructions:
 *(2)Dosage Ordered: 650MG
                                                  *(3)Start: 03/26/01 14:40
         Duration:
 *(4) Med Route: ORAL
                                                 *(5) Stop: 03/28/01 24:00
 (6) Schedule Type: CONTINUOUS
 *(8) Schedule: QDAILY
 (9) Admin Times: 1440
*(10)
      Provider: PSJPROVIDER,ONE [es]
 (11) Special Instructions:
 (12) Dispense Drug
                                                 U/D
                                                           Inactive Date
    ASPIRIN BUFFERED 325MG TAB
      Enter ?? for more actions
DC Discontinue ED (Edit)
                                                AL Activity Logs
HD Hold RN FL Flag VF (Verify)
                       RN Renew
Select Item(s): Next Screen// RN Renew
This order is part of a complex order. If you RENEW this order the
following orders will be RENEWED too.
Press Return to continue... <Enter>
       DIGOXIN TAB
                                             C 03/26 03/29 A
       Give: 200MG PO BID
       DIGOXIN TAB
                                              C 03/26 03/28 A
       Give: 100MG PO TID
Press Return to continue... <Enter>
RENEW THIS COMPLEX ORDER SERIES? YES//
```

Viewing Renewed Orders

The following outlines what the user may expect following the renewal process:

- 1. The patient profile will contain the most recent renewal date in the Renewed field.
- 2. The patient detail will contain the most recent renewal date and time in the Renewed field.
- 3. The Activity Log will display the following:
 - ORDER EDITED activity, including the previous Stop Date/Time and the previous Provider (if a new Provider is entered at the time the order is renewed).
 - ORDER RENEWED BY PHARMACIST activity, including the pharmacist that renewed the order and the date and time that the RN (Renew) action was taken.

Example: Renewed Order in Profile View

```
Enter ?? for more actions
PI Patient Information SO Select Order
PU Patient Record Update NO New Order Entry
Select Action: Quit// 1
```

Example: Renewed Order in Detailed Order View

```
ACTIVE UNIT DOSE
                            Feb 25, 2004@21:25:50
                                                                     1 of 2
                                                            Page:
  PSJPATIENT1,ONE
  DOB: 08/18/20 (80)
                                                 Wt(kg): _____ (____
*(1)Orderable Item: ASPIRIN TAB
                                                                          <DIN>
     Instructions:
 *(2)Dosage Ordered: 650MG
          Duration:
                                                   *(3)Start: 03/26/04 14:40
 Duration:
*(4) Med Route: ORAL
                                                      Renewed: 03/27/04 11:00
                                                    *(5) Stop: 03/28/04 24:00
 (6) Schedule Type: CONTINUOUS
 *(8) Schedule: QDAILY
 (9) Admin Times: 1440
(10) Provider: PSJPROVIDER,ONE [es]
*(10)
 (11) Special Instructions:
 (12) Dispense Drug
                                                   U/D
                                                               Inactive Date
    ASPIRIN BUFFERED 325MG TAB
                                                    2.
        Enter ?? for more actions
DC Discontinue ED (Edit)
HD Hold RN Renew
FL Flag VF (Verify)
                                                    AL Activity Logs
                        VF (Verify)
FL Flag
Select Item(s): Next Screen//
ACTIVE UNIT DOSE Feb 25, 2004@21:28:20
PSJPATIENT1,ONE Ward: 1 EAST
PID: 000-00-0001 Room-Bed: B-12 Ht(cm): DOB: 08/18/20 (80) Wt(kg):
                                                             Page: 2 of
                                                  Ht(cm): ____(_
                                                   Wt(kg): ____
(7)Self Med: NO
Entry By: PSJPROVIDER, ONE
                                                 Entry Date: 03/25/04 21:25
Renewed By: PSJPROVIDER, ONE
(13) Comments:
 TESTING
         Enter ?? for more actions
DC Discontinue ED (Edit)
HD Hold RN (Renew)
                                                   AL Activity Logs
                         RN (Renew)
                         VF (Verify)
FL (Flag)
Select Item(s): Quit// <Enter>
```

Discontinuing a Pending Renewal

When a pharmacist attempts to discontinue a pending renewal, the following message displays.

```
This order has a pending status. If this pending order is discontinued, the original order will still be active.
```

If this occurs, a pharmacist may discontinue a pending order, both orders, or exit the discontinue function. When a pending renewal is discontinued, the order will return to its previous status.

Orders That Change Status During Process of Renew

Orders that are active during the renewal process but become expired during the pharmacy finishing process follow the logic described in Renewing Expired Unit Dose Orders, Renewing Expired Scheduled IV Orders, and Renewing Expired Continuous IV Orders.

4.1.5.6. Activity Log

This action allows viewing of a long or short activity log, dispense log, history log, or instructions history of the order. A short activity log only shows actions taken on orders and does not include field changes. The long activity log shows actions taken on orders and does include the requested Start and Stop Date/Time values. If a history log is selected, it will find the first order, linked to the order where the history log was invoked from, then show an order view of each order associated with it, in the order that they were created. If an instructions history log is selected, it will find the first order linked to the order where the history log was invoked from, then show each incremental change to the instructions in the order they were created. When a dispense log is selected, it shows the dispensing information for the order.

Example: Activity Log

```
ACTIVE UNIT DOSE Sep 21, 2000 12:44:25
                                                           Page:
                                                                   1 of
                             Ward: 1 EAST
PSJPATIENT1,ONE
  JPATIENT1,ONE Ward: 1 EAST PID: 000-00-0001 Room-Bed: B-12
                                                Ht(cm): _
   DOB: 08/18/20 (80)
                                                 Wt(kg): ____
*(1)Orderable Item: AMPICILLIN CAP
     Instructions:
 *(2)Dosage Ordered: 500MG
          Duration:
                                                   *(3)Start: 09/07/00 15:00
 *(4) Med Route: ORAL
                                                   *(5) Stop: 09/21/00 24:00
 (6) Schedule Type: CONTINUOUS
 *(8) Schedule: QID
(9) Admin Times: 01-09-15-20
*(10) Provider: PSJPROVIDER,ONE [es]
 (11) Special Instructions:
 (12) Dispense Drug
                                                   U/D
                                                             Inactive Date
   AMPICILLIN 500MG CAP
        Enter ?? for more actions
DC Discontinue ED Edit
                                                 AL Activity Logs
HD Hold RN VF Verify
Select Item(s): Next Screen// AL Activity Logs
   1 - Short Activity Log
   2 - Long Activity Log
   3 - Dispense Log
   4 - History Log
   5 - Instructions History
Select LOG to display: 2 Long Activity Log
   Date: 09/07/00 14:07 User: PSJPHARMACIST,ONE
Activity: ORDER VERIFIED BY PHARMACIST
   Date: 09/07/00 14:07 User: PSJPHARMACIST,ONE
Activity: ORDER VERIFIED
   Field: Requested Start Date
Old Data: 09/07/00 09:00
    Date: 09/07/00 14:07
                             User: PSJPHARMACIST, ONE
Activity: ORDER VERIFIED
   Field: Requested Stop Date
Old Data: 09/07/00 24:00
```

4.1.5.7. Finish

When an order is placed or renewed by a provider through CPRS, the nurse or pharmacist needs to accept, finish, and/or verify this order. The same procedures are followed to finish the renewed order as to finish a new order with the following exceptions:

The PENDING RENEWAL orders may be speed finished. The user may enter an **F**, for finish, at the "Select ACTION or ORDERS:" prompt and then select the pending renewals to be finished. A prompt is issued for the Stop Date/Time. This value is used as the Stop Date/Time for the pending renewals selected. All other fields will retain the values from the renewed order.

Note: The user will not be allowed to finish an order that contains an IV Additive if there is more than one dispense drug matched to the selected Orderable Item. They must select the correct item for the order from the displayed list. If there are multiple additives contained on the single order, the Pharmacist must select each of the correct additives for the order. (See example below.) The lists of additive will be displayed as follows:

Print Name Additive Strength: Strength

When there are Multiple IV Additive Orderable Items, each IV additive must be selected from the displayed list.

```
More than one dispense IV Additives are available for:
       Orderable Item: PIPERACILLIN/TAZOBACTAM
          Ordered Dose: 5 GM
Please select the correct dispense IV Additive below for this order:
     1 PIPERACILLIN/TAZOBACTAM Additive Strength: 3.375
2 PIPERACILLIN/TAZOBACTAM Additive Strength: 2.25
     3 PIPERACILLIN/TAZOBACTAM
                                               Additive Strength: 4.5
Select (1 - 3): 2
More than one dispense IV Additives are available for:
    Orderable Item: CIPROFLOXACIN
       Ordered Dose: 2 MG
Please select the correct dispense IV Additive below for this order:
     1 CIPROFLOXACIN 200MG
                                                Additive Strength: N/A
     2 CIPROFLOXACIN 400MG
                                               Additive Strength: N/A
Select (1 - 2): 2
More than one dispense IV Additives are available for:
    Orderable Item: CEFAZOLIN
       Ordered Dose: 2 GM
Please select the correct dispense IV Additive below for this order:
      1 CEFAZOLIN
                                                 Additive Strength: N/A
      2 CEFAZ2
                                                    Additive Strength: N/A
      3 CEFAZ3
                                                    Additive Strength: N/A
Select (1 - 3): 1
```



Note: Order Checks happen during the finish process – refer to the <u>Notes and Screen</u> Example below.

When an action of FN (Finish) is taken on one child order that is part of a Complex Order, a message will display informing the user that the order is part of a Complex Order, and the user is prompted to confirm that the action will be taken on all of the associated child orders.



Note: Complex orders cannot be speed finished because it may not be appropriate to assign the same stop date to all components of a complex order.

Example: Complex Unit Dose Orders with Overlapping Administration Times

When finishing (FN) a complex unit dose drug order with overlapping admin times, after you select the order, a warning message is displayed with the warning and the overlapping admin times.

```
**WARNING**

The highlighted admin times for these portions of this complex order overlap.

Part 1 has a schedule of BID and admin time(s) of 10-22.

AND

Part 2 has a schedule of QDAY and admin time(s) of 10.

Please ensure the schedules and administration times are appropriate.

Press Return to continue...

Enter ?? for more actions

PI Patient Information SO Select Order

PU Patient Record Update NO New Order Entry

Select Action: Next Screen//
```

To finish the order, you must correct the order so that there are no overlapping admin times.

Example: Finish an Order

```
PENDING UNIT DOSE (ROUTINE) Feb 25, 2001@21:37:08
                                                                 Page:
                                                                           1 of
  JPATIENT1,ONE Ward: 1 EAST
PID: 000-00-0001 Room-Bed: B-12
DOB: 08/18/20 (80)
PSJPATIENT1,ONE
                                                      Ht(cm): _
                                                      Wt(kg): _
 *(1)Orderable Item: MULTIVITAMINS TAB
      Instructions: 1 TABLET
 *(2)Dosage Ordered: 1 TABLET
                                                  (3)Start: 02/26/01 14:40 REQUESTED START: 02/26/01 14:40
          Duration:
 *(4) Med Route: PO
                                                  (5) Stop: 02/28/01 24:00
 (6) Schedule Type: FILL on REQUEST
 *(8) Schedule: QDAILY
(9) Admin Times: 1440
 (10)
       Provider: PSJPROVIDER,ONE [es]
 (11) Special Instructions:
 (12) Dispense Drug
                                                         U/D
                                                                    Inactive Date
     MULTIVITAMIN TABLETS
```

```
+ Enter ?? for more actions
BY Bypass FL Flag
DC Discontinue FN Finish
Select Item(s): Next Screen// FN Finish
COMPLETE THIS ORDER AS IV OR UNIT DOSE? UNIT DOSE// <Enter>
```



Note: When finishing an order, if CPRS Order Checks/Provider Overrides and Pharmacist Interventions exist, they will display during the finish process. Heading information displays first, followed by a summary of the Current CPRS Order Checks overridden by the Provider, as well as the Overriding Provider, plus title, Override Entered By, plus title, Date/Time Entered, and the Override Reason.

Example: Finish an Order with Provider Overrides/Interventions

```
** Current Provider Overrides for this order **

Overriding Provider: PSJPROVIDER,ONE (PROVIDER)

Override Entered By: PSJPROVIDER,ONE (PROVIDER)

Date/Time Entered: 07/11/11 17:40

Override Reason: Provider gave permission to administer

CRITICAL drug-drug interaction: METRONIDAZOLE 250MG TAB and WARFARIN NA

(GOLDEN STATE) 1MG TAB [ACTIVE] - Concurrent use of anticoagulants with

metronidazole or tinidazole may result in reduced prothrombin activity and/or
increased risk of bleeding. - Monograph Available
```

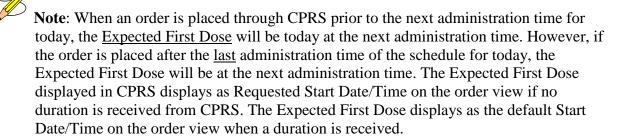
Note: If no Current CPRS Provider Overrides were entered at the time the order was created in CPRS, they will NOT display during finishing, and no heading or messages will display when finishing the Pending order in Inpatient Medications.

Example: Finish an Order (continued)

```
NON-VERIFIED UNIT DOSE
                             Feb 25, 2001@21:38:29
PSJPATIENT1, ONE
  PID: 000-00-0001
                              Ward: 1 EAST
                                                  Ht(cm): ____
                            Room-Bed: B-12
  DOB: 08/18/20 (80)
                                                  Wt(kg): __
 *(1)Orderable Item: MULTIVITAMINS TAB
      Instructions: 1 TABLET
 *(2)Dosage Ordered: 1 TABLET
                                            (3)Start: 02/26/01 14:40
REQUESTED START: 02/26/01 14:40
          Duration:
        Med Route: PO
                                              (5) Stop: 02/28/01 24:00
 (6) Schedule Type: FILL on REQUEST
 *(8) Schedule: ODAILY
 (9)
       Admin Times: 1440
*(10)
        Provider: PSJPROVIDER,ONE [es]
 (11) Special Instructions:
 (12) Dispense Drug
                                                    II/D
                                                              Inactive Date
     MULTIVITAMIN TABLETS
         Enter ?? for more actions
                                      AC ACCEPT
Select Item(s): Next Screen// AC ACCEPT
```

```
...accepting order.....
Page:
                                                  Ht(cm): _
                            Room-Bed: B-12
   DOB: 08/18/20 (80)
                                                  Wt(kg): _
 *(1)Orderable Item: MULTIVITAMINS TAB
      Instructions: 1 TABLET
 *(2)Dosage Ordered: 1 TABLET
                                             (3)Start: 02/26/01 14:40
REQUESTED START: 02/26/01 14:40
          Duration:
 *(4)
         Med Route: PO
                                                    (5) Stop: 02/28/01 24:00
 (6) Schedule Type: FILL on REQUEST
 *(8) Schedule: QDAILY
(9) Admin Times: 1440
      Provider: PSJPROVIDER,ONE [es]
 (10)
 (11) Special Instructions:
 (12) Dispense Drug
                                                   II/D
                                                              Inactive Date
   MULTIVITAMIN TABLETS
                                                   1
         Enter ?? for more actions
DC Discontinue ED Edit
HD (Hold) RN (Renew)
FL Flag VF Verify
                                                  AL Activity Logs
Select Item(s): Next Screen// VF Verify
...a few moments, please.....
Pre-Exchange DOSES: <Enter>
ORDER VERIFIED.
Enter RETURN to continue or '^' to exit:
```

The requested Start date/time is added to the order view to indicate the date/time requested by the provider to start the order. This date/time is the CPRS Expected First Dose when no duration is received from CPRS.



If the Dispense Drug or Orderable Item has a non-formulary status, this status will be displayed on the screen as "*N/F*" beside the Dispense Drug or Orderable Item.

Note: When the CPRS patch, OR*3*141, is installed on the user's system <u>AND</u> the order is electronically signed through the CPRS package, the electronically signed abbreviation, [es], will appear next to the Provider's Name on the order.

A prompt has been added to the finishing process, "COMPLETE THIS ORDER AS IV OR UNIT DOSE?" to determine if the user should complete the order as either an IV or Unit Dose

order. The prompt will be displayed only if the user selected the *Inpatient Order Entry* option to finish the order. Also, the prompt will appear only if the correct combination of the entry in the IV FLAG in the MEDICATION ROUTES file and the entry in the APPLICATION PACKAGES' USE field in the DRUG file for the order's Dispense Drug are found. The following table will help explain the different scenarios:

IV FLAG in the MEDICATION ROUTES file	Dispense Drug's Application Use	Which Order View screen will be displayed to the user	Special Processing
IV	IV	IV	None
IV	Unit Dose	Unit Dose	Prompt user to finish order as IV or Unit Dose
IV	IV and Unit Dose	IV	Prompt user to finish order as IV or Unit Dose
Non-IV	IV	IV	Prompt user to finish order as IV or Unit Dose
Non-IV	Unit Dose	Unit Dose	None
Non-IV	IV and Unit Dose	Unit Dose	Prompt user to finish order as IV or Unit Dose

4.1.5.8. Flag

This option is only available to those users who hold the PSJ RPHARM key.

The flag action is available to alert the users that the order is incomplete or needs clarification. Flagging is applied to any orders that need more information or corrections from the clinician. When the user flags the order, an alert is sent to the specified user defining the information that is needed to process the medication order. The specified user can send a return alert with the needed information. The Activity Log will record the flagging activities including acknowledgement that the alert was viewed. The flag action can be performed in either CPRS or in Inpatient Medications.

When a flagged order appears on the order view, the order number on the left hand side will be highlighted using reverse video. The nurse, or any user without the PSJ RPHARM key, does not have the ability to flag or un-flag orders; however, they can view the flagged or un-flagged comments via the Activity Log.

Example: Flagged Order

```
Unit Dose Order Entry Aug 22, 2002@07:44:06
                                                       Page:
                                                               1 of
  PID: 000-00-0001 Room-Bed: B-5
DOB: 02/14/54 (48)
PSJPATIENT1,ONE
                               Ward: 1 EAST
                                           Ht(cm): ____ (_
                                             Wt(kg): __
                                            Admitted: 03/26/99
  Sex: MALE
                                     Last transferred: ******
   Dx: Sick
 CrCL: <Not Found>
                                            BSA (m2): _
                     - - - - - A C T I V E -
  1 DOXEPIN CAP, ORAL
                                            C 08/09 11/05 A
       Give: 200MG PO Q8H
       WARFARIN TAB
                                            C 08/07 11/05 A
        Give: 4MG PO TU-TH@2000
```

74

3 WARFARIN TAB
Give: 7MG PO QPM

Enter ?? for more actions
PI Patient Information
PU Patient Record Update
Select Action: Quit//

Select Action: Quit//

4.1.5.9. Speed Actions

From the list of orders in the patient's profile, the pharmacist can select one or more of the orders on which to take action. The pharmacist can quickly discontinue this patient's orders by selecting Speed Discontinue, or quickly renewing an order by selecting Speed Renew. Other "quick" selections include Speed Finish and Speed Verify.



Note: Any orders placed through the Med Order Button cannot be Speed Discontinued.



Note: Complex orders cannot be speed finished because it may not be appropriate to assign the same stop date to all components of a complex order.

4.1.6. Discontinue All of a Patient's Orders [PSJU CA]

The *Discontinue All of a Patient's Orders* option allows a pharmacist or nurse to discontinue all of a patient's orders. Also, it allows a ward clerk to mark all of a patient's orders for discontinuation. If the ALLOW USER TO D/C ORDERS parameter is turned on to take action on active orders, then the ward clerk will also be able to discontinue orders. This ALLOW USER TO D/C ORDERS parameter is set using the *Inpatient User Parameter's Edit* option under the *PARameter's Edit Menu* option, which is under the *Supervisor's Menu*.

This option is then used to discontinue the selected orders. If a non-verified or pending order is discontinued, it is deleted completely from the system.

4.1.7. Hold All of a Patient's Orders [PSJU HOLD ALL]

The *Hold All of a Patient's Orders* option allows a pharmacist to place all of a patient's active orders on hold in order to temporarily stop the medication from being dispensed, or take all of the patient's orders off of hold to restart the dispensing of the medication.

The option will not take action on individual orders that it finds already on hold. When this option is used to put all orders on hold, the system will print labels, for each medication order newly put on hold, indicating on the label that the medication is on hold. Also, the profile will notify the user that the patient's orders have been placed on hold; the letter **H** will be placed in the Status/Info column on the profile for each formerly active order.

When the option is used to take all orders off of hold, the system will reprint labels for the medication orders that were taken off hold and indicate on the label that the medication is off hold. Again, this option will take no action on individual orders that it finds were not on hold. The profile will display to the user that the patient's orders have been taken off hold.

Example 1: Hold All of a Patient's Orders

To take the orders off of hold, choose this same option and the following will be displayed:

Example 2: Take All of a Patient's Orders Off of Hold

```
Select Unit Dose Medications Option: HOld All of a Patient's Orders

Select PATIENT: PSJPATIENT2,TWO 000-00-0002 02/22/42 A-6

THIS PATIENT'S ORDERS ARE ON HOLD.

DO YOU WANT TO TAKE THIS PATIENT'S ORDERS OFF OF HOLD? Yes// <Enter> (Yes)......

.....DONE!
```

Note: Individual orders can be placed on hold or taken off of hold through the *Order Entry* and *Non–Verified/Pending Orders* options.

4.1.8. Inpatient Profile [PSJ PR]

The *Inpatient Profile* option allows the user to view the Unit Dose and IV orders of a patient simultaneously. The user can conduct the Inpatient Profile search by ward group, ward, or patient. If the selection to sort is by ward, the administration teams may be specified. The default for the administration team is ALL and multiple teams may be entered. If selecting by ward or ward group, the profile may be sorted by patient name or room-bed. To print Outpatients, the user should select the ward group ^OTHER or print by Patient.

When the user accesses this option from the Unit Dose Medications module for the first time within a session, a prompt is displayed to select the IV room. When only one active IV room exists, it will be selected automatically. The user is then given the label and report devices defined for the IV room chosen. If no devices have been defined, the user will be given the opportunity to choose them. If this option is exited and then re-entered within the same session, the current label and report devices are shown.

In the following description, viewing a profile by patient is discussed; however, ward and ward group are handled similarly. The orders on the profile are sorted first by status (ACTIVE, NON-VERIFIED, NON-VERIFIED COMPLEX, PENDING RENEWALS, PENDING COMPLEX, PENDING, RECENTLY DISCONTINUED/EXPIRED)then alphabetically by SCHEDULE TYPE.

The HOURS OF RECENTLY DC/EXPIRED field (#7) has been created in the INPATIENT WARD PARAMETERS file (#59.6). The Inpatient Medications profiles will display the recently discontinued/expired orders that fall within the number of hours specified in this field. The value defined in this field will take precedence over the Inpatient System parameter. The inpatient ward parameter allows for a minimum value of one (1) hour and a maximum value of one hundred twenty (120) hours. The Inpatient Ward Parameters Edit [PSJ IWP EDIT] option allows the user to edit this new ward parameter. If this parameter is not set the software will use the value in the HOURS OF RECENTLY DC/EXPIRED field (#26.8) in the PHARMACY SYSTEM file (#59.7). If neither parameter is set the software will default to twenty-four (24) hours.

The HOURS OF RECENTLY DC/EXPIRED field (#26.8) has been created in the PHARMACY SYSTEM file (#59.7). The Inpatient Medications profiles will display the recently discontinued/expired orders that fall within the number of hours specified in this field. This parameter allows for a minimum value of one (1) hour and a maximum value of one hundred twenty (120) hours. The Systems Parameters Edit [PSJ SYS EDIT] option includes the ability for a user to edit this inpatient site parameter. If neither parameter is set the software will default to twenty-four (24) hours.

On the medication profile in the status column, the codes and the action they represent are as follows:

Order Status: The current status of the order. These statuses include:

- A Active
- N Non-Verified
- O On Call (IV orders only)
- I Incomplete
- HP Placed on hold by provider through CPRS
- H Placed on hold via backdoor Pharmacy
- E Expired
- DP Discontinued by provider through CPRS
- DE Discontinued due to edit via backdoor Pharmacy (Unit Dose orders only)
- D Discontinued via backdoor Pharmacy (IV & UD); discontinued due to edit via backdoor Pharmacy (IV)

The Status column will also display some additional discontinue type actions performed on the order. The codes and the action they represent are as follows:

- DF Discontinued due to edit by a provider through CPRS
- DD Auto discontinued due to death
- DA Auto discontinued due to patient movements

CrCL	: <not found=""></not>		BSA	A (m2):		_	
	AC	т т т					
1	CEFAZOLIN 1 GM in 5% DEXTROSE 50 ML O8H	1 1 \			06/22	Н	
2	CIMETIDINE TAB Give: 300MG PO BID		С	06/12	07/12	A	
3	FUROSEMIDE TAB Give: 40MG PO OAM		С	06/01	06/15	НР	
4	CAPTOPRIL TAB Give: 25MG PO BID		С	06/14	06/28	N	
	PEN	DII	N G				
5	HEPARIN/DEXTROSE INJ,SOLN Give: IV		?	****	****	P	
6	LACTULOSE SYRUP Give: 10GM/15ML PO BID PRN Give: IV		?	****	****	P NF	
7	LACTULOSE SYRUP Give: 10GM/15ML PO BID PRN		?	****	****	P NF	
8	FOLIC ACID TAB C 06	/14	06/16 D				
	Give: 1MG PO QAM						
9	GENTAMICIN 80 MG in 5% DEXTROSE 100 ML Q8H		C	06/12	06/12	DE	
10	ISONIAZID TAB Give: 300MG PO QD		С	04/03	04/17	DF	
11	POTASSIUM CHLORIDE 10MEQ		C	06/12	06/12	DA	
12	in 5% DEXTROSE 1000 ML Q8H 12 POTASSIUM CHLORIDE 40 MEO		C	06/10	06/12	DD	
12	in 5% DEXTROSE 250 ML 120 ml/hr		C	06/12	06/12	עע	
13	PROPRANOLOL TAB		С	06/15	06/20	DP	
1.4	Give: 40MG PO Q6H THIAMINE TAB		C	04/03	04/17	P	
14	Give: 100MG PO BID		C	04/03	04/1/	E	
Enter ?? for more actions							
PI Patient Information SO Select Order PU Patient Record Update NO New Order Entry							

After the user selects the patient for whom a profile view is needed, the length of profile is chosen. The user can choose to view a long or short profile or, if the user decides not to view a profile for the chosen patient, "**NO Profile**" can be selected. When "**NO Profile**" is chosen, the system will return to the "Select PATIENT:" prompt and the user may choose a new patient.

Once the length of profile is chosen, the user can print the patient profile (by accepting the default or typing **P** at the "SHOW PROFILE only, EXPANDED VIEWS only, or BOTH: Profile//" prompt), an expanded view of the patient profile (by typing **E**), or both (by typing **B**). The expanded view lists the details of each order for the patient. The activity logs of the orders can also be printed when the expanded view or both, the expanded view and profile, are chosen.

The advantage of this option is that by viewing the combined Unit Dose/IV profile of a patient, the user can quickly determine if any corrections or modifications need to be made for existing or future orders based on Unit Dose or IV medications already being received by the patient. Sometimes the pharmacist must revise a prospective order for a patient based on the Unit Dose or IV medications already prescribed for the patient.



Note: For Unit Dose orders, the long activity log shows all activities of an order, while the short activity log excludes the field changes, and shows only the major activities.

Example: Inpatient Profile

```
Select Unit Dose Medications Option: IPF Inpatient Profile
Select by WARD GROUP (G), WARD (W), or PATIENT (P): Patient <Enter>
Select PATIENT: PSJPATIENT1, ONE
                                          000-00-0001 08/18/20 1 EAST
Select another PATIENT: <Enter>
SHORT, LONG, or NO Profile? SHORT// <Enter> SHORT
Show PROFILE only, EXPANDED VIEWS only, or BOTH: PROFILE// BOTH
Show SHORT, LONG, or NO activity log? NO// SHORT
Select PRINT DEVICE: 0;80 NT/Cache virtual TELNET terminal
              INPATIENT MEDICATIONS 09/21/00 12:33
                    SAMPLE HEALTHCARE SYSTEM
PSJPATIENT1,ONE Ward: 1 EAST PID: 000-00-0001 Room-Bed: B-12
                                              Ht(cm): _____(___
  DOB: 08/18/20 (80)
                                             Wt(kg): _____ (____
  Sex: MALE
                                            Admitted: 05/03/00
   Dx: TESTING
 CrCL: <Not Found>
                                           BSA (m2): ___
Allergies:
    ADR:
-----ACTIVE---
  1 -> AMPICILLIN CAP
                                           C 09/07 09/21 A
       Give: 500MG PO QID
Give: 500MG PO QID
 2 DOXEPIN CAP, ORAL
      Give: 100MG PO Q24H
Patient: PSJPATIENT1,ONE
                                Status: ACTIVE
Orderable Item: AMPICILLIN CAP
 Instructions:
Dosage Ordered: 500MG
                                         Start: 09/07/00 15:00
    Duration:
   Med Route: ORAL (PO)
                                           Stop: 09/21/00 24:00
Schedule Type: CONTINUOUS
    Schedule: OID
  Admin Times: 01-09-15-20
    Provider: PSJPROVIDER,ONE [es]
                                         Units Units Inactive
Dispense Drugs
                                     U/D Disp'd Ret'd Date
                                     1 0
AMPICILLIN 500MG CAP
ORDER NOT VERIFIED
Entry By: PSJPROVIDER, ONE
                                             Entry Date: 09/07/00 13:37
Enter RETURN to continue or '^' to exit:

Date: 09/07/00 14:07 User: PSJPHARMACIST,ONE
Activity: ORDER VERIFIED BY PHARMACIST
Patient: PSJPATIENT1, ONE
                                       Status: NON-VERIFIED
Orderable Item: DOXEPIN CAP,ORAL
Instructions:
Dosage Ordered: 100MG
```

```
Duration:
                                             Start: 09/20/00 09:00
    Med Route: ORAL (PO)
                                             Stop: 10/04/00 24:00
 Schedule Type: NOT FOUND
     Schedule: Q24H
   (No Admin Times)
     Provider: PSJPROVIDER, ONE [es]
Special Instructions: special for DOXEPIN
                                            Units Units Inactive
 Dispense Drugs
                                       U/D Disp'd Ret'd Date
                                                 0
 DOXEPIN 100MG U/D
                                        1 0
                                                    Ω
 DOXEPIN 25MG U/D
                                        1 0
ORDER NOT VERIFIED
Self Med: NO
Entry By: PSJPROVIDER, ONE
                                             Entry Date: 09/19/00 09:55
```

4.1.9. PADE Main Menu Option

A new menu option, the PADE Main Menu, has been added to Unit Dose Medications. The PADE menu option allows the user to transmit inpatient medication orders to PADE so that the user has the most current information necessary to manage and dispense medications.

This menu has the following four options:

```
SA PADE Send Area Setup
SS PADE System Setup
IN PADE Inbound Inventory Setup
SC PADE Send Surgery Cases
```

4.2. IV Menu Option [PSJI MGR]

The *IV Menu* option is used to access the order entry, patient profiles, and various reports and is the main starting point for the IV system.

Example: IV Menu

```
Select IV Menu Option: ?
        Change Report/Label Devices (IV)
  CIR Change to Another IV Room (IV)
         Drug Inquiry (IV)
       Edit Clinic Med Orders Start Date/Time
  ECO
  IOE Inpatient Order Entry
         Inpatient Profile
        Barcode ID - Return and Destroy (IV)
         Check Drug Interaction
         Label Menu (IV) ...
         Manufacturing List (IV)
         Order Entry (IV)
         Profile (IV)
         REPorts (IV) ...
         RETurns and Destroyed Entry (IV)
         SUPervisor's Menu (IV) ...
         SUSpense Functions (IV) ..
         Update Daily Ward List (IV)
         Ward List (IV)
```

Within the Inpatient Medications package, there are two different paths that the pharmacist can take to enter a new IV order or take action on an existing order. They are (1) *Order Entry (IV)* and (2) *Inpatient Order Entry*. Each of these paths differs by the prompts that are presented. Once the pharmacist has reached the point of entering a new order or selecting an existing order, the process becomes the same for each path.

Patient locks and order locks are incorporated within the Inpatient Medications package. When a user (User 1) selects a patient through either of the two paths, *Order Entry (IV) or Inpatient Order Entry*, and this patient has already been selected by another user (User 2), the user (User 1) will see a message that another user (User 2) is processing orders for this patient. This will be a lock at the patient level within the Pharmacy packages. When the other user (User 2) is entering a new order for the patient, the user (User 1) will not be able to access the patient due to a patient lock within the VistA packages. A lock at the order level is issued when an order is selected through Inpatient Medications for any action other than new order entry. Any users attempting to access this patient's order will receive a message that another user is working on this order. This order level lock is within the VistA packages.

The two different paths for entering a new order or taking an action on an existing order are summarized below.

4.2.1. Order Entry (IV) [PSJI ORDER]

The *Order Entry (IV)* [PSJI ORDER] option allows the pharmacist to complete, edit, renew, and discontinue orders and to place existing orders on hold or on call. This option also allows the user to create new orders and new labels. A long profile can be chosen to review all of the patient's IV orders, or the user can bypass the profile by selecting NO Profile, and proceed directly to order entry. The profile is essentially the same as that generated by the *Profile (IV)* option. The long profile shows all orders, including discontinued and expired orders. The short profile omits the discontinued and expired orders.

The *Order Entry (IV)* [PSJI ORDER] option also allows for processing of clinic orders. New clinic orders cannot be created. Clinic orders are displayed separately from non-clinic orders.

After selecting the *Order Entry (IV)* option from the *IV Menu* option, the pharmacist will be prompted to select the patient. At the "Select PATIENT:" prompt, the user can enter the patient's name or enter the first letter of the patient's last name and the last four digits of the patient's social security number (e.g., P0001). The Patient Information Screen is displayed, as shown in the following example.

Before the Patient Information screen displays, if the patient selected has no allergy assessment on file, the following prompt displays to the pharmacist/user:

"NO ALLERGY ASSESSMENT exists for this patient! Would you like to enter one now?"

• If the pharmacist/user enters 'YES,' he/she is prompted to enter the allergy information.

• If the pharmacist/user enters 'NO,' a pharmacist intervention is created, with a type of 'NO ALLERGY ASSESSMENT.' The pharmacist/user is then prompted for Provider and Recommendation information.

Note: If the selected patient is Sensitive, Discharged, both Sensitive and Discharged, or Deceased, there are variations in the Order Entry process and in the prompts that display to the pharmacist/user.

Example: Pharmacist Answers 'Yes' and Enters Allergy Information

Example: Pharmacist Answers 'No' and Intervention is Created

```
Select PATIENT: PSJPATIENT1, ONE

NO ALLERGY ASSESSMENT exists for this patient!

Would you like to enter one now? No// N (No)

Now creating Pharmacy Intervention

PROVIDER:

Select one of the following:

1 UNABLE TO ASSESS
2 OTHER

RECOMMENDATION: ^

See 'Pharmacy Intervention Menu' if you want to delete this intervention or for more options.

Press Return to continue...
```

Example: Patient Information

```
Patient Information Feb 28, 2011@09:15:52

BCMA,EIGHTYNINE-PATIENT Ward: BCMA

PID: 666-33-0089 Room-Bed: 13-A Ht(cm

DOB: 04/07/35 (75)

Sev: FFMATA
                                                                       Page:
                                                                                1 of
                                  Sex: FEMALE
    Dx: BROKEN LEG
                                             Last transferred: ******
                                                       BSA (m2): _
  CrCL: <Not Found>
Allergies - Verified: STRAWBERRIES
        Non-Verified:
                Remote: No remote data available
   Adverse Reactions:
 Inpatient Narrative:
Outpatient Narrative:
           Enter ?? for more actions
PU Patient Record Update
DA Detailed Allergy/ADR List
                                             NO New Order Entry
IN Intervention Menu
VP View Profile
Select Action: View Profile//
```

The pharmacist can now enter a Patient Action at the "Select Action: View Profile//" prompt in the Action Area of the screen.

4.2.2. Inpatient Order Entry [PSJ OE]

The *Inpatient Order Entry* [PSJ OE] option allows the pharmacist to complete, create, edit, renew, and discontinue IV and Unit Dose orders, as well as put existing IV and Unit Dose orders on hold for any patient, while remaining in the IV module. The IV orders can also be put on call. This option expedites order entry since the pharmacist is not required to change modules to enter IV and Unit Dose orders.

The *Inpatient Order Entry* [PSJ OE] option also allows for processing of clinic orders. New clinic orders cannot be created. Clinic orders are displayed separately from non-clinic orders.

When the user accesses the *Inpatient Order Entry* [PSJ OE] option for the first time within a session, a prompt is displayed to select the IV room in which to enter orders. When only one active IV room exists, the system will automatically select that IV room. The user is then given the label and report devices defined for the IV room chosen. If no devices have been defined, the user will be given the opportunity to choose them. If this option is exited and then re-entered within the same session, the current label and report devices are shown. The following example shows the option re-entered during the same session.

Example: Inpatient Order Entry

```
Select IV MENU Option: IOE Inpatient Order Entry

You are signed on under the BIRMINGHAM ISC IV ROOM

Current IV LABEL device is: NT TELNET TERMINAL

Current IV REPORT device is: NT TELNET TERMINAL
```

```
Select PATIENT: PSJPATIENT1, ONE
```

At the "Select PATIENT:" prompt, the user can enter the patient's name or enter the first letter of the patient's last name and the last four digits of the patient's social security number (e.g., P0001).

Before the Patient Information screen displays, if the patient selected has no allergy assessment on file, the following prompt displays to the pharmacist/user:

"NO ALLERGY ASSESSMENT exists for this patient! Would you like to enter one now?"

- If the pharmacist/user enters 'YES,' he/she is prompted to enter the allergy information.
- If the pharmacist/user enters 'NO,' a pharmacist intervention is created, with a type of 'NO ALLERGY ASSESSMENT.' The pharmacist/user is then prompted for Provider and Recommendation information.

Note: If the selected patient is Sensitive, Discharged, both Sensitive and Discharged, or Deceased, there are variations in the Order Entry process and in the prompts that display to the pharmacist/user.

Example: Pharmacist Answers 'Yes' and Enters Allergy Information

Example: Pharmacist Answers 'No' and Intervention is Created

```
Select PATIENT: PSJPATIENT1, ONE

NO ALLERGY ASSESSMENT exists for this patient!

Would you like to enter one now? No// N (No)

Now creating Pharmacy Intervention
```

```
PROVIDER:
     Select one of the following:
                    UNABLE TO ASSESS
          2
                    OTHER
RECOMMENDATION: ^
See 'Pharmacy Intervention Menu' if you want to delete this
intervention or for more options.
Press Return to continue...
```

The Patient Information Screen is displayed:

Example: Patient Information

```
MA, EIGHTYNINE-PATIENT Ward: BCMA
PID: 666-33-0089 Room-Bed: 13-A
DOB: 04/07/35 (75)
Sex: FEMALE
Patient Information
                                                                        1 of
                                                               Page:
BCMA, EIGHTYNINE-PATIENT
                                                      Ht(cm): _
                                                       Wt(kg):
                                                  Admitted: 02/08/02
                                          Last transferred: ******
    Dx: BROKEN LEG
Allergies - Verified: STRAWBERRIES
       Non-Verified:
             Remote: No remote data available
   Adverse Reactions:
Inpatient Narrative:
Outpatient Narrative:
          Enter ?? for more actions
                                        NO New Order Entry
PU Patient Record Update
DA Detailed Allergy/ADR List
                                        IN Intervention Menu
VP View Profile
Select Action: View Profile//
```

The pharmacist can now enter a Patient Action at the "Select Action: View Profile//" prompt in the Action Area of the screen.

4.2.3. Patient Actions

The Patient Actions are the actions available in the Action Area of the List Manager Screen. These actions pertain to the patient information and include editing, viewing, and new order entry.

Patient Record Update 4.2.3.1.

The Patient Record Update action allows editing of the Inpatient Narrative and the Patient's Default Stop Date and Time for Unit Dose Order entry.

Example: Patient Record Update

```
Patient Information
                             Feb 28, 2011@09:15:52
                                                           Page:
                             Ward: BCMA
Room-Bed: 13-A Ht(cm):
BCMA, EIGHTYNINE-PATIENT
                                                                   Α
  PID: 666-33-0089
                            Room-Bed: 13-A
  DOB: 04/07/35 (75)
                                                   Wt(kg): _
  Sex: FEMALE
                                               Admitted: 02/08/02
```

```
Dx: BROKEN LEG Last transferred: *******

Allergies - Verified: STRAWBERRIES
    Non-Verified: Remote: No remote data available

Adverse Reactions:
Inpatient Narrative:
Outpatient Narrative:

Enter ?? for more actions

PU Patient Record Update NO New Order Entry
DA Detailed Allergy/ADR List IN Intervention Menu

VP View Profile
Select Action: View Profile//
```

The "INPATIENT NARRATIVE: INP NARR...//" prompt allows the pharmacist to enter information in a free text format, up to 250 characters.

The "UD DEFAULT STOP DATE/TIME:" prompt accepts the date and time entry to be used as the default value for the STOP DATE/TIME of the Unit Dose orders during order entry and renewal processes. This value is used only if the corresponding ward parameter is enabled. The order entry and renewal processes will sometimes change this date and time.



Note: If the Unit Dose order, being finished by the pharmacist, is received from CPRS and has a duration assigned, the UD DEFAULT STOP DATE/TIME is displayed as the Calc Stop Date/Time.

When the SAME STOP DATE ON ALL ORDERS parameter is set to Yes, the module will assign the same default stop date for each patient. This date is initially set when the first order is entered for the patient, and can change when an order for the patient is renewed. This date is shown as the default value for the stop date of each of the orders entered for the patient.



Note: If this parameter is not enabled, the user can still edit a patient's default stop date. Unless the parameter is enabled, the default stop date will not be seen or used by the module.

Examples of Valid Dates and Times:

- JAN 20 1957 or 20 JAN 57 or 1/20/57 or 012057.
- T (for TODAY), T+1 (for TOMORROW), T+2, T+7, etc.
- T-1 (for YESTERDAY), T-3W (for 3 WEEKS AGO), etc.
- If the year is omitted, the computer uses CURRENT YEAR. Two-digit year assumes no more than 20 years in the future, or 80 years in the past.
- If only the time is entered, the current date is assumed.
- Follow the date with a time, such as JAN 20@10, T@10AM, 10:30, etc.

- The pharmacist may enter a time, such as NOON, MIDNIGHT, or NOW.
- The pharmacist may enter NOW+3' (for current date and time Plus 3 minutes *Note-the Apostrophe following the number of minutes).
- <u>Time is REQUIRED in this response.</u>

4.2.3.2. New Order Entry

The New Order Entry action, from the *Inpatient Order Entry* option, allows the pharmacist to enter new Unit Dose and IV orders for the patient. Only one user is able to enter new orders on a selected patient due to the patient lock within the VistA applications. This minimizes the chance of duplicate orders.

For IV order entry, the pharmacist must bypass the "Select DRUG:" prompt (by pressing **<Enter>**) and then choosing the IV Type at the "Select IV TYPE:" prompt. The following are the prompts that the pharmacist can expect to encounter while entering a new IV order for the patient.

• "Select IV TYPE:"

IV types are admixture, piggyback, hyperal, syringe, and chemotherapy. An admixture is a Large Volume Parenteral (LVP) solution intended for continuous parenteral infusion. A piggyback is a small volume parenteral solution used for intermittent infusion. Hyperalimentation (hyperal) is long-term feeding of a protein-carbohydrate solution. A syringe IV type order uses a syringe rather than a bottle or a bag. Chemotherapy is the treatment and prevention of cancer with chemical agents.

When an order is received from CPRS, Inpatient Medications will accept and send updates to IV Types from CPRS. When an IV type of Continuous is received, Inpatient Medications defaults to an IV type of Admixture. However, when an IV type of Intermittent is received, Inpatient Medications defaults to an IV type of piggyback.

• "Select ADDITIVE:"

There can be any number of additives for an order, including zero. An additive or additive synonym can be entered. If the Information Resources Management Service (IRMS) Chief/Site Manager or Application Coordinator has defined it in the IV ADDITIVES file, the pharmacist may enter a quick code for an additive. The quick code allows the user to pre-define certain fields, thus speeding up the order entry process. The **entire** quick code name must be entered to receive all pre-defined fields in the order.

Note: Drug inquiry is allowed during order entry by entering two question marks (??) at the STRENGTH prompt for information on an additive or solution.

When an additive is chosen, if an active drug text entry for the Dispense Drug and/or Orderable Item linked to this additive exists, then the prompt, "Restriction/Guideline(s) exist. Display?:" will be displayed along with the corresponding defaults. The drug text indicator will be **DIN**>

and will be displayed on the right side of the IV Type on the same line. This indicator will be highlighted.

If the Dispense Drug tied to the Additive or the Orderable Item has a non-formulary status, this status will be displayed on the screen as "*N/F*" beside the Additive or Orderable Item.

• "BOTTLE:"

The bottle number is used to specify in which the additive will be included for the IV order. If this field is blank, it means that the additive will be included in all bottles.

A pending order from CPRS can have an additive bottle value such as "1" (1 Bag/Day), blank (All bags), or "See Comments" (which bottle number(s) to place the additive in, is entered in the Provider Comments). During the finishing process, the user can enter/edit a specific value for the bottle number(s). If the bottle number for an additive contains "See Comments", the user must replace it with either the specific bottle number(s) or enter an "@" to remove the "See Comments" to indicate that the additive will be included in all bottles.

• "Select SOLUTION:"

There can be any number of solutions in any order, depending on the type. It is even possible to require zero solutions when an additive is pre-mixed with a solution. If no solutions are chosen, the system will display a warning message, in case it is an oversight, and gives an opportunity to add one. The pharmacist may enter an IV solution or IV solution synonym.

When a solution is chosen, if an active drug text entry for the Dispense Drug and/or Orderable Item linked to this solution exists, then the prompt, "Restriction/Guideline(s) exist. Display?:" will be displayed along with the corresponding defaults. The drug text indicator will be <**DIN**> and will be displayed on the right side of the IV Type on the same line. This indicator will be highlighted.

If the Dispense Drug tied to the Solution or the Orderable Item has a non-formulary status, this status will be displayed on the screen as "*N/F*" beside the Solution or Orderable Item.

• "INFUSION RATE:"

The infusion rate is the rate at which the IV is to be administered. This value, in conjunction with the total volume of the hyperal or the admixture type, is used to determine the time covered by one bag; hence, the system can predict the bags needed during a specified time of coverage. This field is free text for piggybacks. For admixtures, a number that will represent the infusion rate must be entered. The pharmacist can also specify the # of bags per day that will be needed. This will automatically populate the NUMBER OF LABELS PER DAY (NLPD) field.

Example: 125 = 125 ml/hour (IV system will calculate bags needed per day), 125@2 = 125 ml/hour with 2 labels per day, Titrate@1 = Titrate with 1 label per day. The format of this field is either a number only or free text only, or [FREE TEXT@NUMBER OF LABELS PER DAY.]

Intermittent IV Orders

The schedule and administration times for intermittent orders are used to determine the number of daily scheduled labels. The use of the @ symbol for intermittent IV orders is not allowed.

Continuous IV Orders

A 2 digit numeric field is added to the NON-VERIFIED ORDERS file (#53.1) and to the IV (#100) multiple of the PHARMACY PATIENT file (#55).

- Printed IV labels do not display the NLPD field regardless of value.
- The NLPD field, if populated, determines the number of labels that will print when the *Scheduled Labels (IV)* [PSJI LBLS] option is run for continuous IV orders.
- The NLPD field is not sent to BCMA.
- When an Infusion Rate is received from CPRS in the format Rate@Labels, the "@" symbol is used to separate the Infusion Rate into its respective INFUSION RATE and NLPD component fields
- The number of labels per day is always shown next to the infusion rate, when the infusion rate is free text or the number of labels has been entered by the user, or when the number of labels has been received from CPRS. The INFUSION RATE field must be selected when editing. There is no field number reference for NLPD.
- Edits to the NLPD field never create a new order.
- The NLPD field is not populated when the number of labels is system calculated based on a numeric infusion rate.
- The following rules apply to the use of the "@" symbol in the Infusion Rate: The number entered after the "@" symbol populates the NLPD field. Anything entered before the "@" symbol displays in the INFUSION RATE field. The "@" symbol will not be visible in the display of the Infusion Rate.

Example:

```
INFUSION RATE: 50 ml/hr// Titrate@0
NUMBER OF LABELS PER DAY: 0//
```

When the infusion rate is entered as free text, a minimum of two characters is required for the order level validation for Infusion rate for Inpatient Medications or CPRS orders.

Example:

```
INFUSION RATE: 50 ml/hr// INFUSE SLOWLY
```

When the infusion rate is numeric, the NLPD is optional. When entering free text in THE INFUSION RATE field, the NLPD is required with no default. Numeric entry of 0-99 is allowed; all other entries are invalid.

• A new order is not created when a change is made to the NLPD field.

• When the INFUSION RATE field is selected, an NLPD prompt displays.

Example:

```
NUMBER OF LABELS PER DAY: //
```

An abbreviation entered in the INFUSION RATE field is replaced with expanded text, if the abbreviation has been defined in the INFUSION INSTRUCTIONS file (#53.47.)

Example:

```
INFUSION RATE: 50 ml/hr// T ... Now Expanding Text

Input expanded to Titrate

Press Return to Continue
```

A minimum of 2 characters and a maximum of 30 characters may be entered into the INFUSION RATE field. The special character "^" is not allowed. A warning message displays if the free text entry contains less than the minimum requirement of 2 characters or more than the maximum requirement of 30 characters.

Example: Warning Message

```
INFUSION RATE: 50 ml/hr// P

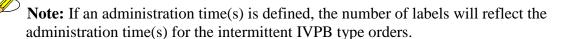
Free text entries must contain a minimum of 2 characters and a maximum of 30 characters.

INFUSION RATE: 50 ml/hr//
```

The INFUSION INSTRUCTIONS file (#53.47) allows the user to add to or edit the abbreviations or expanded text by storing the infusion rate abbreviations, up to 9 characters, and the associated expanded text, a minimum of 2 characters and a maximum of 30 characters.

Help Text is provided for the infusion rate when ? or ?? is entered.

When an order is received from CPRS, Inpatient Medications accepts infusion rates in both ml/hour and as "infuse over time." In the Order View screen, for orders with an IV Type considered Intermittent, the infusion rate will display as "infuse over" followed by the time. For example, infuse over 30 minutes.



• "MED ROUTE:"

Inpatient Medications uses the medication route provided by CPRS as the default when finishing an IV order, and transmits any updates to an order's medication route to CPRS.

Inpatient Medications determines the default medication route for a new order entered through Inpatient Medications and sends the full Medication Route name for display on the BCMA VDL.

This is the administration route to be used for the order. If a Medication Route is identified for the selected Orderable Item, it will be used as the default for the order. Inpatient Medications applies the Medication Route provided by CPRS as the default when finishing an IV order.

- If no medication route is specified, Inpatient Medications will use the Medication Route provided by CPRS as the default when finishing an IV order.
- If updates are made to the medication route, Inpatient Medications will transmit any updates to an order's Medication Route to CPRS.
- Inpatient Medications determines the default Medication Route for a new order.
- Inpatient Medications sends the full Medication Route name for display on the BCMA VDL.

• "SCHEDULE:"

This prompt occurs on piggyback and intermittent syringe orders. Schedules must be selected from the ADMINISTRATION SCHEDULE file, with the following exceptions:

- Schedule containing PRN: (Ex. TID PC PRN). If the schedule contains PRN, the base schedule must be in the ADMINISTRATION SCHEDULE file.
- Day of Week schedules (Ex. MO-FR or MO-FR@0900)
- Admin Time Only schedules (Ex. 09-13)



Note: Order entry will permit the entry of a Day-of-Week schedule in the following format: days@schedule name (e.g. MO-WE-FR@BID, TU@Q6H).



Note: Inpatient Medications will translate a Day of Week schedule into appropriate administration times. For example: "MO-WE-FR@BID" is translated to "MO-WE-FR@10-22". The schedule after the "@" will be a valid schedule from the ADMINISTRATION SCHEDULE file (#51.1).

• "ADMINISTRATION TIME:"

This is free text. The pharmacist might want to enter the times of dose administration using military time such as 03-09-15-21. Administration times must be entered in a two or four digit format. If multiple administration times are needed, they must be separated by a dash (e.g., 09-13 or 0900-1300). This field must be left blank for odd schedules (e.g., Q16H).

• "OTHER PRINT INFO:"

The system allows a word processing entry of unlimited free text. For new order entry, when Other Print Info is added, the pharmacist is prompted whether to flag this field for display in a BCMA message box. When finishing orders placed through CPRS, where the Provider Comments are not too long to be placed in this field, the pharmacist is given the option to copy the comments into this field. Should the pharmacist choose to copy and flag these comments for display in a BCMA message box on the VDL, an exclamation mark "!" will appear in the order next to this field.

The following menu choices regarding copying of provider comments are available:

- Y Yes (copy) This will copy Provider Comments into the Other Print Info field.
- N No (don't copy) This will bypass copying Provider Comments.
- ! Copy and flag for display in a BCMA Message Box This will copy Provider Comments into the Other Print Info field and flag for display in a BCMA Message Box.
- E Copy and Edit This will copy Provider Comments into the Other Print Info field and open in a word processing window for editing.

The system enables the pharmacist to review the provider comments received from CPRS during the finishing of an IV order. A maximum of 60 characters of text is printed on the IV label from Other Print Info. When Other Print Info exceeds 60 characters, the message: "Instructions too long. See Order View or BCMA for full text." appears on the IV label.

Before the pharmacist enters Other Print Info information, the message: "WARNING, IF OTHER PRINT INFO exceeds one line of 60 characters, 'Instructions too long. See Order View or BCMA for full text.' prints on the IV label instead of the full text."

After the pharmacist enters Other Print Info information, if the entry exceeds one line of 60 characers, the message: "WARNING OTHR PRINT INFO exceeds one line of 60 characers, 'Instructions too long. See Order View or BCMA for full text.' prints on the IV label instead of the full text."

Example: Other Print Info

```
OTHER PRINT INFO
This text is Other Print Info
Would you like to flag the Other Print Info field for display in a BCMA
Message box?

Select one of the following:

Y
Yes
N
No
Flag the Other Print Info (Yes/No): y Yes
```



Note: For "DONE" Orders (CPRS Med Order) <u>only</u>, the Provider Comments are automatically placed in the Other Print Info. If the Provider Comments are greater than 60 characters, Other Print Info will display "REFERENCE PROVIDER COMMENTS IN CPRS FOR INSTRUCTIONS."

• "START DATE / TIME:"

The system calculates the default start date/time for order administration based on the DEFAULT START DATE CALCULATION field in the INPATIENT WARD PARAMETERS file. This field allows the site to use the NEXT or CLOSEST administration or delivery time, or NOW, which is the order's login date/time as the default start date. When NOW is selected for

this parameter, it will <u>always</u> be the default start date/time for IVs. This may be overridden by entering the desired date/time at the prompt.

When NEXT or CLOSEST is used in this parameter and the IV is a continuous-type IV order, the default answer for this prompt is based on the delivery times for the IV room specified for that order entry session. For intermittent type IV orders, if the order has administration times, the start date/time will be the NEXT or CLOSEST administration time depending on the parameter. If the intermittent type IV order does not have administration times, the start date/time will round up or down to the closest hour. The Site Manager or Application Coordinator can change this field.

• "STOP DATE / TIME:"

The system calculates the default Stop Date/Time for order administration based on the STOP TIME FOR ORDER site parameter. The default date shown is the least of (1) the <IV TYPE> GOOD FOR HOW MANY DAYS site parameter (where <IV TYPE> is LVPs, PBs, etc.), (2) the NUMBER OF DAYS FOR IV ORDER field (found in the IV ADDITIVES file) for all additives in this order, or (3) the DAY (nD) or DOSE (nL) LIMIT field (found in the PHARMACY ORDERABLE ITEM file) for the orderable item associated with this order. The Site Manager or Application Coordinator can change these fields.

• "NATURE OF ORDER:"

This is the method the provider used to communicate the order to the user who entered or took action on the order. Nature of Order is defined in CPRS. "Written" will be the default for new orders entered. When a new order is created due to an edit, the default will be Service Correction. The following table shows some Nature of Order examples.

Nature of Order	Description	Prompted for Signature in CPRS?	Chart Copy Printed?
Written	The source of the order is a written doctor's order	No	No
Verbal	A doctor verbally requested the order	Yes	Yes
Telephoned	A doctor telephoned the service to request the order	Yes	Yes
Service Correction	The service is discontinuing or adding new orders to carry out the intent of an order already received	No	No
Duplicate	This applies to orders that are discontinued because they are a duplicate of another order	No	Yes
Policy	These are orders that are created as a matter of hospital policy	No	Yes

The Nature of Order abbreviation will display on the order next to the Provider's Name. The abbreviations will be in lowercase and enclosed in brackets. Written will display as [w], telephoned as [p], verbal as [v], policy as [i], electronically entered as [e], and service correction as [s]. If the order is electronically signed through the CPRS package AND the CPRS patch OR*3*141 is installed on the user's system, then [es] will appear next to the Provider's Name instead of the Nature of Order abbreviation.

• "Select CLINIC LOCATION:"

This prompt is only displayed for Outpatient IV orders entered through the Inpatient Medications package. The user will enter the hospital location name when prompted.

Note: While entering an order, the pharmacist can quickly delete the order by typing a caret (^) at any one of the prompts listed above except at the "STOP DATE/TIME:" prompt. Once the user has passed this prompt, if the order still needs to be deleted, a caret (^) can be entered at the "Is this O.K.:" prompt.

Example: New Order Entry

```
Ht(cm).
Wt(kg):
                                   Sex: MALE
   Dx: TESTING
                                    Last transferred: ******
  CrCL: <Not Found>
                                            BSA (m2):
  ----ACTIVE--
       BACLOFEN TAB
                                             C 02/20 03/06 A
        Give: 10MG PO QDAILY
        PATIENT SPITS OUT MEDICINE
       PREDNISONE TAB
                                             C 02/25 03/11 A
        Give: 5MG PO TU-TH-SA@09
  3 RESERPINE TAB
                                            C 02/20 03/06 A
        Give: 1MG PO QDAILY
   4 d->FUROSEMIDE 1 MG
                                            O 02/11 02/11 E
      in 5% DEXTROSE 50 ML NOW
  5 d->FUROSEMIDE 10 MG
                                             O 02/11 02/11 E
       in 5% DEXTROSE 50 ML STAT
+ Enter ?? for more actions
PI Patient Information SO Select Order
PU Patient Record Update NO New Order En
                                    NO New Order Entry
Select Action: Next Screen// NO New Order Entry
Select Drug:
Select IV TYPE: P PIGGYBACK.
Select ADDITIVE: MULTI
    1 MULTIVITAMIN INJ
    2 MULTIVITAMINS
CHOOSE 1-2: 2 MULTIVITAMINS
(The units of strength for this additive are in ML)
Strength: 2 ML
Select ADDITIVE: <Enter>
Select SOLUTION: 0.9
1 0.9% SODIUM CHLORIDE 100 ML
2 0.9% SODIUM CHLORIDE 50 ML
CHOOSE 1-2: 1 0.9% SODIUM CHLORIDE 100
                                     100 ML
Now doing allergy checks. Please wait...
Now processing Clinical Reminder Order Checks. Please wait ...
```

```
Now Processing Enhanced Order Checks! Please wait...

Enhanced Order Checks cannot be performed for Local Drug: MULTIVITAMINS 2 ML Reason: Drug not matched to NDF

Press Return to continue...
INFUSION RATE: 125 INFUSE OVER 125 MIN.

MED ROUTE: IV/ <Enter>
SCHEDULE: QID

1 QID 09-13-17-21
2 QID AC 0600-1100-1630-2000

CHOOSE 1-2: 1 09-13-17-21

ADMINISTRATION TIMES: 09-13-17-21/ <Enter>
REMARKS: <Enter>
OTHER PRINT INFO: <Enter>
START DATE/TIME: FEB 28,2002@13:56// <Enter>
STOP DATE/TIME: MAR 30,2002@24:00// <Enter>
PROVIDER: PSJPROVIDER,ONE // <Enter>
```

-----report continues-----

After entering the data for the order, the system will prompt the pharmacist to confirm that the order is correct. The IV module contains an integrity checker to ensure the necessary fields are answered for each type of order. The pharmacist must edit the order to make corrections if all of these fields are not answered correctly. If the order contains no errors, but has a warning, the user will be allowed to proceed.

Example: New Order Entry (continued)

```
Orderable Item: MULTIVITAMINS INJ
Give: IV QID
754
[29]0001 1 EAST 02/28/02
PSJPATIENT1, ONE B-12
MULTIVITAMINS 2 ML
0.9% SODIUM CHLORIDE 100 ML
INFUSE OVER 125 MIN.
QID
09-13-17-21
Fld by:____Chkd by:_
1[1]
Start date: FEB 28,2002 13:56 Stop date: MAR 30,2002 24:00
Is this O.K.: YES//<Enter>
NATURE OF ORDER: WRITTEN// <Enter>
...transcribing this non-verified order....
                            Feb 28, 2002@13:56:44
Ward: 1 EAST
NON-VERIFIED IV
                                                             Page: 1 of
  PID: 000-00-0001 Room-Bed: B-12
DOB: 08/18/20 (81)
Sex: MALE
PSJPATIENT1,ONE
                                                  Ht(cm): _
                                                   Wt(kg):
                                                Admitted: 05/03/00
   Dx: TESTING
                                        Last transferred: *****
*(1) Additives:
                                                        Type: PIGGYBACK
      MULTIVITAMINS 2 ML
 (2) Solutions:
      0.9% SODIUM CHLORIDE 100 ML
          Duration:
                                               (4)
                                                      Start: 02/28/02 13:56
 (3) Infusion Rate: INFUSE OVER 125 MIN.
*(5) Med Route: IV
                                                       Stop: 03/30/02 24:00
                                                   Last Fill: ******
*(7)
         Schedule: QID
```

```
(8) Admin Times: 09-13-17-21
                                       Quantity: 0
     Provider: PSJPROVIDER,ONE [w]
                                       Cum. Doses:
*(10)Orderable Item: MULTIVITAMINS INJ
    Instructions:
(11) Other Print:
      Enter ?? for more actions
DC Discontinue RN (Renew)
HD (Hold) OC (On Call)
ED Edit AL Activity Logs
                                      VF Verify
                                      FL Flag
                  AL Activity Logs
Select Item(s): Next Screen// VF Verify
         6 9 12 15 18 21 24
Ρ
                              Ν
Next delivery time is 1330 ***
Action (PB) B// <Enter> BYPASS
```

When the order is correct and verified, and the Activity Ruler site parameter is turned on, the system will display a time line. The time line is a visual representation of the relationship between start of coverage times, doses due, and order start times. The letters **P**, **A**, **H**, **S**, or **C** show the start of coverage times for each IV type. If there is an asterisk (*) after the letter, this means that the Ward List has been run for this start of coverage type. The caret (^) shows when the doses are due, and the **N** indicates current time in relation to the order. The next delivery time will also be listed.

The "Action (PBS)" prompt will appear next, with all of the valid actions listed in parentheses. The following are the codes for the possible actions:

- **P** Print specified number of labels now.
- **B** Bypass any more action (entering a caret (^) will also do this).
- S Suspend a specified number of labels for the IV room to print on demand.

The **S** will only appear as a valid action if the USE SUSPENSE FUNCTIONS site parameter is answered with **1** or **YES**. The user can perform more than one action, but each action must be done one at a time. As each action is taken, those that operate on labels will reduce the total labels by that amount (e.g., eight labels are needed, three are suspended, then five are available to print).

4.2.3.3. Detailed Allergy/ADR List

The Detailed Allergy/ADR List action displays a detailed listing of the selected item from the patient's Allergy/ADR List. Entry to the *Edit Allergy/ADR Data* option is provided with this list also.

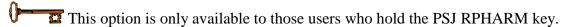
• Enter/Edit Allergy/ADR Data

Provides access to the Adverse Reaction Tracking (ART) package to allow entry and/or edit of allergy adverse reaction data for the patient. See the Allergy package documentation for more information on Allergy/ADR processing.

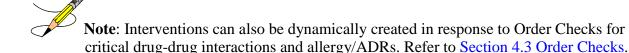
• Select Allergy

Allows the user to view a specific allergy.

4.2.3.4. Intervention Menu



The Intervention Menu action allows entry of new interventions and edit, delete, view, or printing of an existing intervention. Each kind of intervention will be discussed and an example will follow.



If a change is made to an intervention associated to an inpatient order made in response to Critical Drug-Drug and/or Allergy/ADR, the changes are reflected and displayed whenever interventions display.

New interventions entered via the Intervention Menu are at the patient level and are not associated with a particular order. Consequently, new entries made through this menu are not reflected in the OCI listing, the BCMA Display Order detail report, and do not cause highlighting in BCMA.

• New: This option is used to add an entry into the APSP INTERVENTION file.

Example: New Intervention

```
Patient Information
                             Sep 22, 2000 08:03:07
                                                           Page: 1 of
                                                                 <A>
PSJPATIENT2, TWO
                              Ward: 1 West
   PID: 000-00-0002
                          Room-Bed: A-6
                                                 Ht(cm): 167.64 (04/21/99)
   DOB: 02/22/42 (58)
                                                 Wt(kg): 85.00 (04/21/99)
   Sex: MALE
                                               Admitted: 09/16/99
   Dx: TEST PATIENT
                                       Last transferred: **
Allergies - Verified: CARAMEL, CN900, LOMEFLOXACIN, PENTAMIDINE, PENTAZOCINE,
                       CHOCOLATE, NUTS, STRAWBERRIES, DUST
        Non-Verified: AMOXICILLIN, AMPICILLIN, TAPE, FISH,
                       FLUPHENAZINE DECANOATE
             Remote:
  Adverse Reactions:
 Inpatient Narrative: Inpatient narrative
Outpatient Narrative: This is the Outpatient Narrative. This patient doesn't
like waiting at the pickup window. He gets very angry.
         Enter ?? for more actions
PU Patient Record Update
DA Detailed Allergy/ADR List
                                      NO New Order Entry
                                     IN Intervention Menu
VP View Profile
Select Action: View Profile// IN Intervention Menu
                          --- Intervention Menu ---
    Delete Pharmacy Intervention
DI
                                      PO
                                           Print Pharmacy Intervention
                                      VP View Pharmacy Intervention
   Edit Pharmacy Intervention
ED
NE Enter Pharmacy Intervention
Select Item(s): NE Enter Pharmacy Intervention
```

```
Select APSP INTERVENTION INTERVENTION DATE: T SEP 22, 2000
  Are you adding 'SEP 22, 2000' as a new APSP INTERVENTION (the 155TH)? No// Y
   APSP INTERVENTION PATIENT: PSJPATIENT2, TWO
                                                        02-22-42
                                                                        000000002
SC VETERAN
   APSP INTERVENTION DRUG: WAR
     1 WARFARIN 10MG BL100 TAB
2 WARFARIN 10MG U/D BL100 TAB **AUTO STOP 2D**
3 WARFARIN 2.5MG BL100 TAB
4 WARFARIN 2.5MG U/D BL100 TAB **AUTO STOP 2D
5 WARFARIN 2MG BL100 TAB
                                                        TAB **AUTO STOP 2D**
Press <RETURN> to see more, '^' to exit this list, OR
CHOOSE 1-5: 1 WARFARIN 10MG BY PROVIDER: PSJPROVIDER, ONE PROV
                                          BL100
INSTITUTED BY: PHARMACY// <Enter> PHARMACY
INTERVENTION: ALLERGY
RECOMMENDATION: NO CHANGE
WAS PROVIDER CONTACTED: N NO
RECOMMENDATION ACCEPTED: Y YES
FINANCIAL COST: <Enter>
REASON FOR INTERVENTION:
  1>
ACTION TAKEN:
CLINICAL IMPACT:
  1>
FINANCIAL IMPACT:
1>
```

• Edit: This option is used to edit an existing entry in the APSP INTERVENTION file.

Example: Edit an Intervention

```
Patient Information
                         Sep 22, 2000 08:03:07
                                                               Page:
                                                                        1 of
                                Ward: 1 West
PSJPATIENT2, TWO
                                                                      <A>
   JPATIENT2,TWO Ward: 1 West
PID: 000-00-0002 Room-Bed: A-6
DOR: 02/22/42 (58)
                                                     Ht(cm): 167.64 (04/21/99)
   DOB: 02/22/42 (58)
                                                     Wt(kg): 85.00 (04/21/99)
                                                  Admitted: 09/16/99
   Sex: MALE
    Dx: TEST PATIENT
                                          Last transferred: ******
Allergies - Verified: CARAMEL, CN900, LOMEFLOXACIN, PENTAMIDINE, PENTAZOCINE,
                        CHOCOLATE, NUTS, STRAWBERRIES, DUST
        Non-Verified: AMOXICILLIN, AMPICILLIN, TAPE, FISH,
                        FLUPHENAZINE DECANOATE
              Remote:
   Adverse Reactions:
 Inpatient Narrative: Inpatient narrative
Outpatient Narrative: This is the Outpatient Narrative. This patient doesn't
like waiting at the pickup window. He gets very angry.
          Enter ?? for more actions
PU Patient Record Update
                                        NO New Order Entry
DA Detailed Allergy/ADR List
                                        IN Intervention Menu
VP View Profile
Select Action: View Profile// IN Intervention Menu
                            --- Intervention Menu ---
DI Delete Pharmacy Intervention PO Print Pharmacy Intervention ED Edit Pharmacy Intervention VP View Pharmacy Intervention
     Enter Pharmacy Intervention
Select Item(s): ED Edit Pharmacy Intervention
Select INTERVENTION: T SEP 22, 2000 PSJPATIENT2, TWO
                                                              WARFARIN 10MG
INTERVENTION DATE: SEP 22,2000// <Enter>
PATIENT: PSJPATIENT2, TWO// <Enter>
PROVIDER: PSJPROVIDER, ONE // <Enter>
PHARMACIST: PSJPHARMACIST, ONE // <Enter>
```

```
DRUG: WARFARIN 10MG// <Enter>
INSTITUTED BY: PHARMACY// <Enter>
INTERVENTION: ALLERGY// <Enter>
OTHER FOR INTERVENTION:
  1>
RECOMMENDATION: NO CHANGE// <Enter>
OTHER FOR RECOMMENDATION:
 1>
WAS PROVIDER CONTACTED: NO// <Enter>
PROVIDER CONTACTED:
RECOMMENDATION ACCEPTED: YES// <Enter>
FINANCIAL COST: <Enter>
AGREE WITH PROVIDER: <Enter>
REASON FOR INTERVENTION:
 1>
ACTION TAKEN:
CLINICAL IMPACT:
  1>
FINANCIAL IMPACT:
1>
```

• **Delete:** This option is used to delete an entry from the APSP INTERVENTION file. The pharmacist may only delete an entry that was entered on the same day.

Example: Delete an Intervention

```
Patient Information Sep 22, 2000 08:03:07
PSJPATIENT2,TWO Ward: 1 West
   Sep 22, 2000 08:0

JPATIENT2,TWO Ward: 1 West
PID: 000-00-0002 Room-Bed: A-6

DOB: 02/22/42 (58)
                                                                            1 of
                                                                          <A>
                                                        Ht(cm): 167.64 (\overline{04/21/99})
                                                       Wt(kg): 85.00 (04/21/99)
   Sex: MALE
                                                     Admitted: 09/16/99
    Dx: TEST PATIENT
                                             Last transferred: ******
Allergies - Verified: CARAMEL, CN900, LOMEFLOXACIN, PENTAMIDINE, PENTAZOCINE,
                          CHOCOLATE, NUTS, STRAWBERRIES, DUST
         Non-Verified: AMOXICILLIN, AMPICILLIN, TAPE, FISH,
                         FLUPHENAZINE DECANOATE
               Remote:
   Adverse Reactions:
 Inpatient Narrative: Inpatient narrative
Outpatient Narrative: This is the Outpatient Narrative. This patient doesn't
like waiting at the pickup window. He gets very angry.
           Enter ?? for more actions
PU Patient Record Update
DA Detailed Allergy/ADR List
                                           NO New Order Entry
                                           IN Intervention Menu
VP View Profile
Select Action: View Profile// IN Intervention Menu
                              --- Intervention Menu ---
DI Delete Pharmacy Intervention
ED Edit Pharmacy Intervention
NE Enter Pharmacy Intervention
                                           PO
                                                 Print Pharmacy Intervention
                                          VP View Pharmacy Intervention
Select Item(s): DEL Delete Pharmacy Intervention
You may only delete entries entered on the current day.
Select APSP INTERVENTION INTERVENTION DATE: T SEP 22, 2000 PSJPATIENT2, TWO
   WARFARIN 10MG
SURE YOU WANT TO DELETE THE ENTIRE ENTRY? YES
```

View: This option is used to display Pharmacy Interventions in a captioned format.

Example: View an Intervention

```
Patient Information
                         Sep 22, 2000 08:03:07
                                                              Page:
                                                                       1 of
                               Ward: 1 West
PSJPATIENT2,TWO
   PATIENT2, TWO Ward: 1 West
PID: 000-00-0002 Room-Bed: A-6
DOR: 02/22/42 (58)
                                                   Ht(cm): 167.64 (04/21/99)
   DOB: 02/22/42 (58)
                                                   Wt(kg): 85.00 (04/21/99)
   Sex: MALE
                                                 Admitted: 09/16/99
   Dx: TEST PATIENT
                                         Last transferred: *****
Allergies - Verified: CARAMEL, CN900, LOMEFLOXACIN, PENTAMIDINE, PENTAZOCINE,
                        CHOCOLATE, NUTS, STRAWBERRIES, DUST
        Non-Verified: AMOXICILLIN, AMPICILLIN, TAPE, FISH,
                        FLUPHENAZINE DECANOATE
              Remote:
   Adverse Reactions:
Inpatient Narrative: Inpatient narrative
Outpatient Narrative: This is the Outpatient Narrative. This patient doesn't
like waiting at the pickup window. He gets very angry.
          Enter ?? for more actions
PU Patient Record Update
                                       NO New Order Entry
DA Detailed Allergy/ADR List
                                        IN Intervention Menu
VP View Profile
Select Action: View Profile// IN Intervention Menu
                           --- Intervention Menu ---
DI Delete Pharmacy Intervention
                                       PO Print Pharmacy Intervention
    Edit Pharmacy Intervention
                                       VP View Pharmacy Intervention
NE Enter Pharmacy Intervention
Select Item(s): VW View Pharmacy Intervention
Select APSP INTERVENTION INTERVENTION DATE: T SEP 22, 2000
                                                                    PSJPATIENT2, TWO
   WARFARIN 10MG
ANOTHER ONE: <Enter/
INTERVENTION DATE: SEP 22, 2000 PATIENT: PSJPATIENTZ, INC
PHARMACIST: NURSE, EIGHTEEN
ANOTHER ONE: <Enter>
                                        PATIENT: PSJPATIENT2, TWO
 DRUG: WARFARIN (COUMADIN) NA 10MG TAB
  INSTITUTED BY: PHARMACY
                                        INTERVENTION: ALLERGY
  RECOMMENDATION: NO CHANGE
                                        WAS PROVIDER CONTACTED: NO
 RECOMMENDATION ACCEPTED: YES
```

• **Print:** This option is used to obtain a captioned printout of Pharmacy Interventions for a certain date range. It will print out on normal width paper and can be queued to print at a later time.

Example: Print an Intervention

```
Patient Information
                            Sep 22, 2000 08:03:07
                                                            Page: 1 of
                             Ward: 1 West
  PATIENT2,TWO
PID: 000-00-0002
PSJPATIENT2.TWO
                           Room-Bed: A-6
                                                 Ht(cm): 167.64 (\overline{04/21/99})
  DOB: 02/22/42 (58)
                                                  Wt(kg): 85.00 (04/21/99)
  Sex: MALE
                                                Admitted: 09/16/99
   Dx: TEST PATIENT
                                       Last transferred: *****
Allergies - Verified: CARAMEL, CN900, LOMEFLOXACIN, PENTAMIDINE, PENTAZOCINE,
                      CHOCOLATE, NUTS, STRAWBERRIES, DUST
       Non-Verified: AMOXICILLIN, AMPICILLIN, TAPE, FISH,
                       FLUPHENAZINE DECANOATE
             Remote:
  Adverse Reactions:
Inpatient Narrative: Inpatient narrative
Outpatient Narrative: This is the Outpatient Narrative. This patient doesn't
like waiting at the pickup window. He gets very angry.
```

```
Enter ?? for more actions
PU Patient Record Update NO New Order Entry
DA Detailed Allergy/ADR List IN Intervention Menu
VP View Profile
Select Action: View Profile// IN Intervention Menu
                              --- Intervention Menu ---
DI Delete Pharmacy Intervention PO Print Pharmacy Intervention
ED Edit Pharmacy Intervention
NE Enter Pharmacy Intervention
                                         VP View Pharmacy Intervention
Select Item(s): PRT Print Pharmacy Intervention
  * Previous selection: INTERVENTION DATE equals 7/2/96
  START WITH INTERVENTION DATE: FIRST// T (SEP 22, 2000)
  GO TO INTERVENTION DATE: LAST// T (SEP 22, 2000)
DEVICE: <Enter> NT/Cache virtual TELNET terminal
                                                         Right Margin: 80//
PHARMACY INTERVENTION LISTING
                                             SEP 22,2000 09:20 PAGE 1
INTERVENTION: ALLERGY
INTERVENTION DATE: FEB 24,2010 PATIENT: EIGHT, INPATIENT
PROVIDER: PROVIDER, ONE PHARMACIST: NURSE, EIGHTEEN
DRUG: WARFARIN (COUMADIN) NA 10MG TA INSTITUTED BY: PHARMACY
RECOMMENDATION: NO CHANGE
RECOMMENDATION: NO CHANGE
WAS PROVIDER CONTACTED: NO RECOMMENDATION ACCEPTED: YES
PROVIDER CONTACTED:
REASON FOR
ACTION TAKEN:
CLINICAL IMPACT:
FINANCIAL IMPACT:
SUBTOTAL
SUBCOUNT
TOTAL
COUNT
```

4.2.3.5. View Profile

The View Profile action allows selection of a Long, Short, or NO profile for the patient. The profile displayed in the *Inpatient Order Entry* and *Non-Verified/Pending Orders* options will include IV and Unit Dose orders. The long profile shows all orders, including discontinued and expired orders. Please see the Patient Profile section of this document for more discussion about the discontinued or expired statuses available and screen captures of how they appear.

Example: Profile View

```
Inpatient Order Entry Feb 28, 2002@14:06:01
PSJPATIENT1,ONE Ward: 1 EAST

Ht (cm):
                                                          Page: 1 of 3
PSJPATIENT1,ONE Ward: 1 EAST
PID: 000-00-0001 Room-Bed: B-12
DOB: 08/18/20 (81)
                                                 Ht(cm): _____ (___
Wt(kg): ____ (___
                                             Admitted: 05/03/00
   Sex: MALE
   Dx: TESTING
                                        Last transferred: ******
  CrCL: <Not Found>
                                               BSA (m2): ___
  ----ACTIVE----
   1 BACLOFEN TAB
                                               C 02/20 03/06 A
         Give: 10MG PO QDAILY
   PATIENT SPITS OUT MEDICINE
2 MULTIVITAMINS 2 ML
                                                C 02/28 03/30 A
       in 0.9% SODIUM CHLORIDE 100 ML QID
       PREDNISONE TAB
                                                C 02/25 03/11 A
        Give: 5MG PO TU-TH-SA@09
```

```
4 RESERPINE TAB C 02/20 03/06 A
Give: 1MG PO QDAILY
5 d->FUROSEMIDE 1 MG O 02/11 02/11 E
in 5% DEXTROSE 50 ML NOW
+ Enter ?? for more actions
PI Patient Information SO Select Order
PU Patient Record Update NO New Order Entry
Select Action: Next Screen//
```

The orders on the profile are sorted first by status (ACTIVE, NON-VERIFIED, NON-VERIFIED COMPLEX, PENDING RENEWALS, PENDING COMPLEX, PENDING, RECENTLY DISCONTINUED/EXPIRED) then alphabetically by SCHEDULE TYPE. Pending orders with a priority of STAT are listed first and are displayed in a bold and blinking text for easy identification. After SCHEDULE TYPE, orders are sorted alphabetically by DRUG (the drug name listed on the profile), and then in descending order by START DATE.

Sets of Complex Orders with a status of "Pending" or "Non-Verified" will be grouped together in the Profile View. They appear as one numbered list item, as shown in the following examples. Once these orders are made active, they will appear individually in the Profile View, with a status of "Active".

If an IV order has been verified by nursing but has not been verified by pharmacy, it will be listed under the ACTIVE heading with an arrow (->) to the right of its number. A CPRS Med Order will have a "DONE" priority and will display a "d" to the right of the number on all profiles. These orders will display with active orders under the Active header until the pharmacist verifies them.

Orders may be selected by choosing the Select Order action, or directly from the profile using the number displayed to the left of the order. Multiple orders may be chosen by entering the numbers for each order to be included, separated by commas (e.g., 1,2,3), or a range of numbers using the dash (e.g., 1-3).



Note: The START DATE and DRUG sort may be reversed using the INPATIENT PROFILE ORDER SORT field in the INPATIENT USER PARAMETERS file.

Example: Pending Complex Order in Profile View

```
Inpatient Order Entry Mar 07, 2004@13:03:55 Page: 1 of
                     JPATIENT1,ONE Ward: 1 EAST
PID: 000-00-0001 Room-Bed: B-12
DOB: 08/18/20 (81)
PSJPATIENT1,ONE
                                    Admitted: 03/03/04
  Sex: MALE
                              Last transferred: ******
  Dx: TESTING
 CrCL: <Not Found>
                                    BSA (m2): _
    CAPTOPRIL TAB
       Give: 25MG PO QDAILY
     CAPTOPRIL TAB
       Give: 50MG PO BID
     CAPTOPRIL TAB
                                     2 ***** D
       Give: 100MG PO TID
```

```
Enter ?? for more actions
PI Patient Information SO Select Order
PU Patient Record Update NO New Order Entry
Select Action: Next Screen//
```

Example: Non-Verified Complex Order in Profile View

```
Inpatient Order Entry Mar 07, 2004@13:03:55
                                                             1 of
                                                     Page:
PSJPATIENT1,ONE
                         Ward: 1 EAST
  JPATIENT1,ONE
PID: 000-00-0001
DOB: 08/18/20 (81)
                                          Ht(cm): ____(_
                        Room-Bed: B-12
                                           Wt(kg): __
  Sex: MALE
                                          Admitted: 03/03/04
                                   Last transferred: ******
   Dx: TESTING
 CrCL: <Not Found>
                                          BSA (m2):
        ---- NON-VERIFIED COMPLEX---
     CAPTOPRIL TAB
                                           C 03/26 03/27 N
        Give: 25MG PO QDAILY
      CAPTOPRIL TAB
                                           C 03/28 03/29 N
        Give: 50MG PO BID
       CAPTOPRIL TAB
                                          C 03/30 03/31 N
        Give: 100MG PO TID
                       so Select Order
        Enter ?? for more actions
PI Patient Information
PU Patient Record Update
                                 NO New Order Entry
Select Action: Next Screen//
```

Example: Active Complex Order in Profile View

```
Inpatient Order Entry Mar 07, 2004@15:00:05
                                                  Page: 1 of 1
PSJPATIENT1,ONE Ward: 1 EAST PID: 000-00-0001 Room-Bed: B-12 DOB: 08/18/20 (81)
                       Ward: 1 EAST
                                Ht(cm): ____(__
  Sex: MALE
   Dx: TESTING
 CrCL: <Not Found>
                                        BSA (m2): _
 ----ACTIVE----
 1 CAPTOPRIL TAB
                                        C 03/26 03/27 A
       Give: 25MG PO ODAILY
                                        C 03/28 03/29 A
      CAPTOPRIL TAB
       Give: 50MG PO BID
      CAPTOPRIL TAB
                                        C 03/30 03/31 A
        Give: 100MG PO TID
        Enter ?? for more actions
                      SO Select Order
NO New Order Entry
PI Patient Information
PU Patient Record Update
Select Action: Next Screen//
```

4.2.3.6. Patient Information

The Patient Information screen is displayed for the selected patient. The header contains the patient's demographic data, while the list area contains Allergy/Adverse Reaction data, and Pharmacy Narratives. If an outpatient is selected, all future appointments in clinics that allow Inpatient Medications orders will display in the list area, too.

Example: Patient Information

```
Patient Information
                          Feb 28, 2011@09:15:52
                                                         Page:
                                                                  1 of
                             Ward: BCMA
BCMA, EIGHTYNINE-PATIENT
  PID: 666-33-0089
                            Room-Bed: 13-A
                                                  Ht(cm): _
  DOB: 04/07/35 (75)
                                                  Wt(kg): ____
                                          Admitted: 02/08/02
  Sex: FEMALE
   Dx: BROKEN LEG
                                      Last transferred: ******
Allergies - Verified: STRAWBERRIES
       Non-Verified:
            Remote: No remote data available
  Adverse Reactions:
Inpatient Narrative:
Outpatient Narrative:
         Enter ?? for more actions
PU Patient Record Update
                                    NO New Order Entry
DA Detailed Allergy/ADR List
                                     IN Intervention Menu
VP View Profile
Select Action: View Profile//
```

Example: Patient Information Screen for Outpatient Receiving Inpatient Medications

```
May 12, 2003 14:27:13
Patient Information
                                                             Page:
                                                                      1 of
                           Last Ward: 1 West
PSJPATIENT3, THREE
   PID: 000-00-0003
                                                   Ht(cm): _
                       Last Room-Bed:
   DOB: 02/01/55 (48)
                                                  Wt(kg): ____
                                            Last Admitted: 01/13/98
   Sex: FEMALE
   Dx: TESTING
                                              Discharged: 01/13/98
Allergies/Reactions: No Allergy Assessment
Remote:
Adverse Reactions:
Inpatient Narrative:
Outpatient Narrative:
Clinic:
                       Date/Time of Appointment:
                May 23, 2003/9:00 am
June 6, 2003/10:00 am
Clinic A
Flu Time Clinic
         Enter ?? for more actions
PU Patient Record Update
                                       NO New Order Entry
DA Detailed Allergy/ADR List
                                        IN Intervention Menu
VP View Profile
Select Action: View Profile//
```

4.2.3.7. Select Order

The Select Order action is used to take action on a previously entered order by selecting it from the profile, after the patient is selected and length of profile is chosen (i.e., short or long).

Example: Select an Order

```
Inpatient Order Entry
                      Mar 07, 2002@13:01:56
                                                  Page:
                                                         1 of
PSJPATIENT1,ONE
                        Ward: 1 EAST
  PID: 000-00-0001
                      Room-Bed: B-12
                                         Ht(cm): ____(
  DOB: 08/18/20 (81)
                                        Wt(kg): __
                                       Admitted: 05/03/00
  Sex: MALE
  Dx: TESTING
                                 Last transferred: ******
 CrCL: <Not Found>
                                       BSA (m2): _
              in 0.9% SODIUM CHLORIDE 1000 ML 125 ml/hrC 03/07 03/07 E
      in 5% DEXTROSE 50 ML 125 ml/hr
                                     C 03/06 03/06 E
```

```
3 CEPHAPIRIN 1 GM
                                         C 03/04 03/09 A
  in DEXTROSE 5% IN N. SALINE 100 ML QID 4 ASPIRIN CAP,ORAL
                                         O 03/07 03/07 E
       Give: 650MG PO NOW
 -----PENDING ------
     in DEXTROSE 10% 1000 ML 125 ml/hr ? **** **** P
PI Patient Information SO Select Order
PU Patient Record Update NO New Order Ent
                                 NO New Order Entry
Select Action: Quit// 1
Order number: 483 Type: ADMIXTURE
*(1) Additives:
*(2) Solutions:
     0.9% SODIUM CHLORIDE 1000 ML *N/F*
        Duration: *(4) Start: 03/07/02 12:59
*(3) Infusion Rate: 125 ml/hr *(6)
                                               Stop: 03/07/02 12:59
BCMA ORDER LAST ACTION: 03/07/02 12:59 Infusing
*(7) Schedule:
(8) Admin Times:
                         Last Fill: ******
                                           Quantity: 0
      Provider: PSJPROVIDER,ONE Cum. Doses:
*(9)
 (10) Other Print:
 Provider Comments: TESTING
(11) Remarks:
       Enter ?? for more actions
+ Enter ?? for more actions

DC (Discontinue) RN (Renew) VF (Verify)

HD (Hold) OC (On Call) FL Flag

ED (Edit) AL Activity Logs
Select Item(s): Quit// <Enter> QUIT
```

The list area displays detailed order information and allow actions to be taken on the selected IV order. A number displayed to the left of the field name identifies fields that may be edited. If a field, marked with an asterisk (*) next to its number, is edited, it will cause this order to be discontinued and a new one created. If a pending order is selected, the system will determine any default values for fields not entered through CPRS and display them along with the data entered by the provider.

The BCMA ORDER LAST ACTION field will only display when an action has been performed through BCMA on this order. This information includes the date and time of the action and the BCMA action status. If an asterisk (*) appears after the BCMA status, this indicates an action was taken on the prior order that is linked to this order.

Actions, displayed in the Action Area, enclosed in parenthesis are not available to the user. In the example above, the action Verify is not available to the user since it was previously verified.

In the order display for an outpatient with inpatient orders, the clinic location and the appointment date and time will display in the screen header area in the same location that the ward and room-bed information displays for an admitted patient.

Only users with the appropriate keys will be allowed to take any available actions on the Unit Dose or IV order.

Example: Order View For An Outpatient With Inpatient Orders

```
ACTIVE UNIT DOSE
                                Nov 28, 2003@10:55:47
                                                                 Page: 1 of 2
PSJPATIENT3, THREE
PID: 000-00-0003 Cl
                               Clinic: CLINIC (PAT)
                          Clinic Date: 10/31/03 08:00 Ht(cm): _____
   DOB: 02/01/55 (48)
                                                          Wt(kg): _
*(1)Orderable Item: CAPTOPRIL TAB
                                                                               <DTN>
      Instructions:
*(2)Dosage Ordered: 25MG
                                                         *(3)Start: 10/31/03 08:00
*(4)
         Med Route: ORAL (BY MOUTH)
                                                         *(5) Stop: 11/29/03 12:56
 (6) Schedule Type: CONTINUOUS
*(8) Schedule: BID
(9) Admin Times: 08-20
*(10) Provider: PSJPROVIDER,ONE [s]
                                                        DURATION:
 (11) Special Instructions:
 (12) Dispense Drug
                                                        U/D
                                                                    Inactive Date
    CAPTOPRIL 25MG TABS
        Enter ?? for more actions
DC Discontinue ED Edit
HD Hold RN Renew
FL Flag VF (Verify)
                                                       AL Activity Logs
Select Item(s): Next Screen//
```

4.2.4. Order Actions

The Order Actions are the actions available in the Action Area of the List Manager Screen. These actions pertain to the patient's orders and include editing, discontinuing, verifying, etc.

4.2.4.1. Discontinue

Whe an order is discontinued, the order's Stop Date/Time is changed to the date/time the action is taken. An entry is placed in the order's Activity Log recording who discontinued the order and when the action was taken. Pending and Non-verified orders are deleted when discontinued and will no longer appear on the patient's profile.



Note: Any orders placed through the Med Order Button cannot be discontinued.

Example: Discontinue an Order

```
Mar 20, 2001@16:37:49
ACTIVE IV
                                                                  1 of
                                                         Page:
  JPATIENT1,ONE Ward: 1 EAST
PID: 000-00-0001 Room-Bed: B-12
                            Ward: 1 EAST
PSJPATIENT1, ONE
                                              Ht(cm): _____
  DOB: 08/18/20 (80)
                                               Wt(kg): _
                          Order number: 65
*(1) Additives:
                                                   Type: ADMIXTURE
      POTASSIUM CHLORIDE 40 MEQ
*(2) Solutions:
      0.9% SODIUM CHLORIDE 1000 ML
          Duration: *(4) Start: 03/19/01 11:30
*(3) Infusion Rate: 100 ml/hr
     Med Route: IV Schedule:
                                                 Stop: 03/26/01 24:00
*(5)
                                               Last Fill: 03/19/01 14:57
(8) Admin Times:
                                                Quantity: 2
```

```
Provider: PSJPROVIDER, ONE
                                           [w] Cum. Doses: 43
 (10) Other Print:
 (11) Remarks:
       Entry By: PSJPROVIDER, ONE
                                                  Entry Date: 03/19/01 11:30
         Enter ?? for more actions
                     RN Renew
OC On Call
DC Discontinue
                                                    FL Flag
HD Hold AL Activity Logs
Select Item(s): Quit// DC Discontinue
NATURE OF ORDER: WRITTEN// <Enter> W
Requesting PROVIDER: PSJPROVIDER, ONE // <Enter>
                                                                 PROV
REASON FOR ACTIVITY: TESTING
DISCONTINUED IV
                            Mar 20, 2001@16:38:28
                                                                      1 of
                               Ward: 1 EAST
PSJPATIENT1,ONE
   PID: 000-00-0001
                                                   Ht(cm): __
Wt(kg): __
                             Room-Bed: B-12
   DOB: 08/18/20 (80)
*(1) Additives:
                           Order number: 65
                                                        Type: ADMIXTURE
                                                                            <DIN>
       POTASSIUM CHLORIDE 40 MEQ
*(2) Solutions:
       0.9% SODIUM CHLORIDE 1000 ML
          Duration: *(4) Start: 03/19/01 11:30
*(3) Infusion Rate: 100 ml/hr
*(5) Med Route: IV
                                                       Stop: 03/20/01 16:38
*(7)
          Schedule:
                                                   Last Fill: 03/19/01 14:57
 (8)
       Admin Times:
                                                    Quantity: 2
         Provider: PSJPROVIDER,ONE
*(9)
                                              [w] Cum. Doses: 43
 (10) Other Print:
 (11) Remarks:
       Entry By: PSJPROVIDER, ONE
                                                 Entry Date: 03/19/01 11:30
         Enter ?? for more actions
   (Discontinue) RN (Renew)
(Edit) OC (On Call)
(Hold) AL Activity
DC
                                                        FL Flag
                           OC (On Call)
    (Hold)
                           AL Activity Logs
HD
Select Item(s): Quit// <Enter> QUIT
```

When an action of DC (Discontinue) is taken on one child order that is part of a Complex Order, a message will display informing the user that the order is part of a Complex Order, and the user is prompted to confirm that the action will be taken on all of the associated child orders.

Example: Discontinue a Complex Order

```
ACTIVE UNIT DOSE
                           Feb 25, 2004@21:25:50
                                                       Page:
                            Ward: 1 EAST
PSJPATIENT1.ONE
  PID: 000-00-0001
                         Room-Bed: B-12
                                              Ht(cm): _
  DOB: 08/18/20 (80)
                                              Wt(kg): _
*(1)Orderable Item: ASPIRIN TAB
                                                                   <DIN>
     Instructions:
 *(2)Dosage Ordered: 650MG
         Duration:
                                                *(3)Start: 03/26/01 14:40
 *(4) Med Route: ORAL
                                               *(5) Stop: 03/28/01 24:00
 (6) Schedule Type: CONTINUOUS
 *(8) Schedule: ODAILY
 (9) Admin Times: 1440
 (10)
      Provider: PSJPROVIDER,ONE [es]
 (11) Special Instructions:
 (12) Dispense Drug
                                                          Inactive Date
                                                U/D
    ASPIRIN BUFFERED 325MG TAB
      Enter ?? for more actions
DC Discontinue
                     ED (Edit)
                                                AL Activity Logs
HD Hold
                       RN Renew
FL Flag
                       VF (Verify)
```

```
Select Item(s): Next Screen// <Enter>

Select Item(s): Next Screen// DC Discontinue

This order is part of a complex order. If you discontinue this order the following orders will be discontinued too (unless the stop date has already been reached).

Press Return to continue... <Enter>

CAPTOPRIL TAB C 03/26 03/27 N Give: 25MG PO QDAILY

CAPTOPRIL TAB C 03/26 03/29 N Give: 100MG PO TID

Press Return to continue... <Enter>

Do you want to discontinue this series of complex orders? Yes//
```

4.2.4.2. Edit

This action allows modification of any field shown on the order view that is preceded by a number in parenthesis (#).

Example: Edit an Order

```
Mar 20, 2001@16:41:14 Page:
ACTIVE IV
                          1 of
  PID: 000-00-0001 Room-Bed: B-12
DOB: 08/18/20 (80)
PSJPATIENT1,ONE
                                           Wt(kg): _____ (_
*(1) Additives:
                       Order number: 64
                                               Type: PIGGYBACK
     AMPICILLIN 1000 MG
 (2) Solutions:
     0.9% SODIUM CHLORIDE 100 ML
        Duration: *(4) Start: 03/19/01 11:30
(3) Infusion Rate: INFUSE OVER 30 MIN.
*(5) Med Route: IVPB
*(7) Schedule: QID
                                              Stop: 03/20/01 24:00
                                       Last Fill: 03/19/01 14:57
(8) Admin Times: 09-13-17-21
                                           Quantity: 2
       Provider: PSJPROVIDER,ONE [es]
                                       Cum. Doses: 9
*(9)
*(10)Orderable Item: AMPICILLIN INJ
    Instructions:
 (11) Other Print:
       Enter ?? for more actions
                                          AL Activity Logs
DC Discontinue ED Edit
                     RN Renew
OC On Call
HD Hold
FL Flag
Select Item(s): Next Screen// ED Edit
Select FIELDS TO EDIT: 11
OTHER PRINT INFO: TESTING
```

If a field marked with an asterisk (*) to the left of the number is changed, the original order will be discontinued, and a new order containing the edited data will be created. The Stop Date/Time of the original order will be changed to the date/time the new edit order is accepted. The old and new orders are linked and may be viewed using the History Log function. When the screen is refreshed, the message, "This change will cause a new order to be created," will be displayed.

Editing Orders with CPRS Overrides/Pharmacist Interventions

The first time a field marked with an asterisk (*), is selected for editing, if CPRS Provider Overrides and/or Pharmacy Interventions exist for the order, entering Y (Yes) at the prompt: "Order Check Overrides/Interventions exist for this order. Display? (Y/N)? Y//" displays the following:

```
Heading information, followed by a summary of the Current CPRS Order Checks overridden by the Provider, as well as the Overriding Provider, and title, Override Entered By, and title, Date/Time Entered, and the Override Reason.
```

Refer to "Edit an Order with Provider Overrides/Interventions" for an example of the screen.

Once a Complex Order is made active, the following fields may not be edited:

- ADMINISTRATION TIME
- Any field where an edit would cause a new order to be created. These fields are denoted with an asterisk in the Detailed View of a Complex Order.

If a change to one of these fields is necessary, the Complex Order must be discontinued and a new Complex Order must be created.

Example: Edit an Order (continued)

```
ACTIVE IV
                           Mar 20, 2001@16:42:02 Page:
                                                                1 of 2
                            Mar 20, 2001...

Ward: 1 EAST

Ht(cm): _____
PSJPATIENT1, ONE
  JPATIENT1,ONE
PID: 000-00-0001
                         Room-Bed: B-12
                                              Wt(kg): ____ (__
  DOB: 08/18/20 (80)
*(1) Additives:
                         Order number: 64
                                                   Type: PIGGYBACK
      AMPICILLIN 1000 MG
 (2) Solutions:
     0.9% SODIUM CHLORIDE 100 ML
         Duration: *(4) Start: 03/19/01 11:30
 (3) Infusion Rate: INFUSE OVER 0 MIN.
                                          *(6)
*(5) Med Route: IVPB
                                                  Stop: 03/20/01 24:00
*(7)
         Schedule: OID
                                            Last Fill: 03/19/01 14:57
(8) Admin Times: 09-13-17-21
                                               Quantity: 2
*(9)
        Provider: PSJPROVIDER,ONE [es]
                                            Cum. Doses: 9
*(10)Orderable Item: AMPICILLIN INJ
     Instructions:
 (11) Other Print: TESTING
(12) Remarks:
      Enter ?? for more actions
AC Accept
                    ED Edit
Select Item(s): Next Screen// AC Accept
Orderable Item: MULTIVITAMINS INJ
Give: IVPB QID
[64]0001 1 EAST 03/20/01
PSJPATIENT1, ONE B-12AMPICILLIN 1000 MG 0.9% SODIUM CHLORIDE 100 ML
INFUSE OVER 30 MIN.
TESTING
QID
09-13-17-21
1[1]
Start date: MAR 19,2001 11:30 Stop date: MAR 20,2001 24:00
```

Example: Edit an Order and Create a New Order

```
ACTIVE IV
                            Apr 02, 2001 20:55:35 Page: 1 of 2
  PID: 000-00-0001 Room-Bed: B-12
DOB: 08/18/20 (80)
                             PSJPATIENT1, ONE
                                                Wt(kg): _____ (__
                          Order number: 41
*(1) Additives:
                                                     Type: PIGGYBACK
      MVI 1 ML
 (2) Solutions:
      DEXTROSE 10% 1000 ML
         Duration: *(4) Start: 04/02/01 20:55
 (3) Infusion Rate: INFUSE OVER 8 HOURS.
*(5) Med Route: IV
                                            *(6) Stop: 04/03/01 24:00
*(7)
          Schedule: QDAILY
                                               Last Fill: ******
(8) Admin Times: 1440
*(9) Provider: PSJPROVIDER,ONE [es]
                                                  Ouantity: 0
                                               Cum. Doses:
*(10)Orderable Item: MVI INJ
     Instructions:
 (11) Other Print:
        Enter ?? for more actions
                                                AL Activity Logs
DC Discontinue ED Edit
HD Hold
FL Flag
                        RN Renew
FL Flag OC On Call
Select Item(s): Next Screen// 5
MED ROUTE: IV//IVPB IV PIGGYBACK
  Apr 02, 2001 20:56:21

JPATIENT1,ONE Ward: 1 EAST

PID: 000-00-0001 Room-Bed: B-12 Ht(cm):

DOB: 08/18/20 (80)
ACTIVE IV
                                                          Page: 1 of 2
PSJPATIENT1, ONE
                                                 Ht(cm): ____(_
Wt(kg): ____(_
*(1) Additives:
                          Order number: 41
                                                     Type: PIGGYBACK
      MVI 1 ML
 (2) Solutions:
     DEXTROSE 10% 1000 ML
Duration: *(4) Start: 04/02/01 20:55
 (3) Infusion Rate: INFUSE OVER 8 HOURS.
*(5) Med Route: IVPB
                                            *(6) Stop: 04/03/01 24:00
                                              Last Fill: ******
*(7)
        Schedule: QDAILY
(8) Admin Times: 1440
*(9) Provider: PSJPROVIDER,ONE [es]
                                                  Quantity: 0
                                               Cum. Doses:
*(10)Orderable Item: MVI INJ
 Instructions: (11) Other Print:
(12) Remarks:
+ Enter ?? for more actions
AC Accept ED Edit
AC Accept
Select Item(s): Next Screen// AC Accept
```

```
Orderable Item: MVI INJ
Give: IVPB QDAILY
[41]0001 OBSERVATION 04/02/01
PSJPATIENT1, ONE NF
MVI 1 ML
DEXTROSE 10% 1000 ML
Dose due at:
INFUSE OVER 10 MIN.
QDAILY
1440
Fld by: ____ Chkd by: __
1[1]
Start date: APR 2,2001 20:56 Stop date: APR 3,2001 24:00
*** This change will cause a new order to be created. ***
Is this O.K.: Y// <Enter> YES
NATURE OF ORDER: SERVICE CORRECTION// <Enter> S.
Original order discontinued...
      3 6 9 12 15 18 21 24
Next delivery time is 1100 ***
Action (PBS) B// <Enter> BYPASS
                         Apr 02, 2001 20:58:37 Page: 1 of 2
Ward: 1 EAST
  Apr U2, 2001 20
Ward: 1 EAST
PID: 000-00-0001 Room-Bed: B-12
DOB: 08/18/20 (80)
ACTIVE IV
PSJPATIENT1,ONE
                                             Ht(cm): _____(_
                                             Wt(kg): ____ (__
*(1) Additives:
                        Order number: 42
                                                 Type: PIGGYBACK
     MVI 1 ML
 (2) Solutions:
    DEXTROSE 10% 1000 ML
       Duration: *(4) Start: 04/02/01 20:56
(3) Infusion Rate: INFUSE OVER 8 HOURS.
                                         *(6) Stop: 04/03/01 24:00
*(5) Med Route: IVPB
                                          Last Fill: ******
*(7)
        Schedule: QDAILY
(8) Admin Times: 1440
*(9) Provider: PSJPROVIDER,ONE [es]
                                              Ouantity: 0
                                           Cum. Doses:
*(10)Orderable Item: MVI INJ
Instructions:
(11) Other Print:
        Enter ?? for more actions
DC Discontinue ED Edit
                                            AL Activity Logs
HD Hold
                      RN Renew
FL Flag
                      OC On Call
Select Item(s): Next Screen//Select Item(s): Next Screen// AL Activity Logs
(A)ctivity (L)abel (H)istory: H History Log
DEVICE: HOME// <Enter> NT/Cache virtual TELNET terminal Right Margin: 80// <Enter>
    Patient: PSJPATIENT1,ONE
                                                Status: DISCONTINUED
```

```
*(1) Additives:
                          Order number: 41
                                                   Type: PIGGYBACK
     MVI 1 ML
 (2) Solutions:
     DEXTROSE 10% 1000 ML
         Duration: *(4) Start: 04/02/01 20:55
(3) Infusion Rate: INFUSE OVER 8 HOURS.
*(5) Med Route: IV
*(7) Schedule: QDAILY
                               *(6)
Last Fill: *******
Quantity: 0
                                           *(6) Stop: 04/02/01 20:57
(8) Admin Times: 1440
*(9) Provider: PSJPROVIDER,ONE [es]
                                              Cum. Doses:
*(10)Orderable Item: MVI INJ
     Instructions:
 (11) Other Print:
 (12) Remarks:
      Entry By: PSJPROVIDER, ONE
                                              Entry Date: 04/02/01 20:55
Enter RETURN to continue or '^' to exit: <Enter>
    Patient: PSJPATIENT1,ONE
                                                 Status: ACTIVE
*(1) Additives:
                         Order number: 42
                                                 Type: PIGGYBACK
      MVI 1 ML
 (2) Solutions:
      DEXTROSE 10% 1000 ML
         Duration: TST ISC ROOM *(4) Start: 04/02/01 20:56
(3) Infusion Rate: INFUSE OVER 8 HOURS.
*(5) Med Route: IVPB
*(7) Schedule: QDAII
                                                 Stop: 04/03/01 24:00
                             *(6) Stop: 04/03/01
Last Fill: *******
Ouantity: 0
        Schedule: QDAILY
(8) Admin Times: 1440
                                                Quantity: 0
      Provider: PSJPROVIDER,ONE [es]
                                           Cum. Doses:
*(9)
*(10)Orderable Item: MVI INJ
     Instructions:
 (11) Other Print:
 (12) Remarks:
      Entry By: PSJPROVIDER, ONE
                                  Entry Date: 04/02/01 20:56
Enter RETURN to continue or '^' to exit: <Enter>
(A)ctivity (L)abel (H)istory: ^
```

If the Dispense Drug tied to the Additive, Solution, and/or Orderable Item has a non-formulary status, this status will be displayed on the screen as "*N/F*" beside the Additive, Solution, and/or Orderable Item.

Change the Volume of a Solution

There are times when the pharmacist will need to change the volume of the solution for one specific order. The syringe type of order does have a separate volume prompt so the user will not have to add any steps. For other types, the user can simply enter an order and then edit it to change the volume, or use the following method:

An order calls for 25 ML of D5W, but when D5W is selected, there is no solution in the file with that volume.

- Choose the solution that is most like the one needed (e.g., D5W 50 ML). In this example, D5W 50 ML is now the selected solution.
- At the next prompt, enter the characters <^SOL> and choose the solution just entered.
- The next prompt is "SOLUTION: (DEFAULT) //". Enter the characters <^VOL>.
- The prompt "VOLUME: (DEFAULT) //" will be displayed.

• Change the volume for this specific order to the desired volume (the example below shows 25). The terminal dialog follows:

Example: Change the Volume of a Solution

```
Select SOLUTION: D5W 50ML
INFUSION RATE: ^SOL
Select SOLUTION: D5W// <Enter>
SOLUTION: D5W // <Enter>
VOLUME: 50 ML // 25 ML
```

IV Bag/Label Parameters

This section describes IV Parameters in Bar Code Medication Administration (BCMA). The BCMA IV bag/label parameters determine the status of an order's IV labels after an IV order is edited. The BCMA IV parameters are used to determine if an order's previously printed IV labels are valid (or invalid) after an edit occurs.

BCMA IV parameters are defined primarily by division, and may also be defined by ward location. If no parameters have been defined for a given ward, orders associated with that ward will use the IV parameters for the division associated with the ward.

The following fields are available in the BCMA IV parameters on the IV Order Entry screen:

- Additive
- Strength
- Bottle
- Solution
- Volume
- Infusion Rate
- Med Route
- Schedule

- Admin Time
- Remarks
- Other Print Info
- Provider
- Start Date/Time
- Stop Date/Time
- Provider Comments.

Each field offers a selection of Warning, Non-Verify, and Invalid Bag.

- If a field is set to Warning, and an order is changed, the IV bags from the old order are carried to the new order and are available on the BCMA VDL. When a nurse scans the bar code on an IV bag, a Warning message alerts them about fields that have changed.
- If a field is set to Non-Verify, and an order is changed, the IV bags from the old order are carried to the new order and are available on the BCMA VDL. When a nurse scans the bar code on an IV bag, NO warning message displays.
- If a field is set to Invalid Bag, and an order is changed, the IV bags from the old order do not carry to the new order or display on the BCMA VDL.

Editing Orders when an Invalid IV Bag Event Occurs

The pharmacist is provided a list of invalidated IV bags when an Invalid Bag event has occurred.

An Invalid Bag event occurs when both of the following conditions are met:

- A change is made to any IV order field that matches a BCMA IV Bag site parameter field that is set to "Invalid Bag."
- IV labels were available for the order prior to the change.



Note: Order changes may originate in Inpatient Medications or CPRS.

If an Invalid Bag event occurs, the following is displayed after the edited order's status is changed to ACTIVE:

- The edited field that triggered the IV bags to be invalidated
- The Date and time of each invalidated IV label
- The label ID of each invalidated IV bag
- The status of each invalidated IV bag
- The Count status of each invalidated IV bag.
- The BCMA Action Date/Time of each invalidated IV bag

Example: Invalid Labels Cannot be Reprinted or Scanned

A pause occurs before the display scrolls to the top of the screen.

After the user enters "YES," a prompt to print a list of Invalidated IV labels to a device or RETURN to continue displays.

Example: Prompt to Print

```
Enter 'P' to print list of Invalidated Labels or RETURN to continue: p PRINT

DEVICE: HOME//
```

When **P** is entered at the "Enter P" prompt, the following is displayed in the report:

- Location (current Ward or Clinic)
- Patient Name
- Medication (IV Additive, IV Solution, or Orderable Item)
- Date/time

- V# of the IV bag
- Status
- Count
- BCMA Action-Date/time

Example: List of Invalidated Labels Report

When the screen is full, a pause for the report output occurs, if the user selects the device option to print to the screen.

When an invalid bag event occurs, all IV labels associated with the edited order that have not already been invalidated are invalidated. IV labels that were previously invalidated as a result of prior edits are not displayed.

Following the "REASON FOR ACTIVITY:" prompt, the "Print new replacement labels? NO// Y" prompt displays to allow the pharmacist to print replacement labels when the following conditions occur:

- A non-starred field is changed.
- The IV parameter is set to Invalid Bag for an edited field.

Example: Print New Replacement IV Labels

```
REASON FOR ACTIVITY: test

Print new replacement labels? NO// YES

8 Labels needed for doses due at ...
```

IV labels printed prior to an order edit are displayed as available when edits are made to fields set to Warning or Non-Verify in the BCMA IV Parameters.

Example: IV Labels Available and Print New Replacement Labels

```
The following IV labels are available:

Label Date/Time Unique ID Status

08/02/12 09:57 8157V178

08/02/12 09:57 8157V179

08/02/12 09:57 8157V180
```

```
08/02/12 09:57 8157V181
08/02/12 09:57 8157V182
Print new replacement labels? N// Y
```

The BCMA availability of IV bags may be viewed using the Label Log action. All IV labels that have been invalidated are displayed in the label log file with "NO" in the "Available in BCMA" column.

The label log file displays the status of the IV label as either available or not available in BCMA.

Example: Label Log Display

```
(A)ctivity (L)abel (H)istory (I)nstructions History: Label Log
LABEL LOG:
# DATE/TIME
              ACTION
                          USER
                                       #LABELS
                                                   TRACK
                                                                COUNT
______
1 FEB 26,2013@16:69:53
               DISPENSED HARRIS, JAMES 3 ORDER ACTION YES
Enter RETURN to continue or '^' to exit:
Unique IDs for this order:
Available
Label Date/Time Unique ID in BCMA Status Count BCMA Action-Date/Time
02/25/13 15:36 197V6411 NO
02/25/13 15:36 197V6410 NO
02/25/13 15:36 197V6409 NO
                                              YES
                                              YES
02/25/13 15:36 197V6409
(A)ctivity (L)abel (H)istory (I)nstructions History:
```

Labels will not be available in BCMA under the following conditions:

- When the status is Reprint, Recycled, Destroyed or Cancelled.
- When the action is Given, Infusing, Stopped or Completed.
- When an Invalid Bag Event has occurred.

After the above information is displayed in the label log, the below prompt displays for associated linked orders, if they exist. The default is "Y//."

Example: Associated Linked Orders Prompt

```
Do you wish to see labels from linked (edited) orders? Y//
```

The clinic location's abbreviation, or the full clinic name if no abbreviation exists, prints on the IV label when the CLINIC field (#126) is populated. The ward location name is printed when the CLINIC field is null. The name "OPT. IV," is printed if neither the clinic location name nor the ward location name is populated.

4.2.4.3. Verify

Orders must be accepted and verified before they can become active and are included on the BCMA VDL. If AUTO-VERIFY is enabled for the pharmacist, new orders immediately become active after entry or finish (pending orders entered through CPRS). Orders verified by nursing prior to pharmacy verification are displayed on the profile under the active header marked with an arrow (->) to the right of the order number, and are included on the BCMA VDL.

When an action of VF (Verify) is taken on one child order that is part of a Complex Order, a message will display informing the user that the order is part of a Complex Order, and the user is prompted to confirm that the action will be taken on all of the associated child orders.

Inpatient Medications no longer displays an expected first dose for orders containing a schedule with a schedule type of One-time. The system also no longer displays an expected first dose for orders containing a schedule with a schedule type of On-call. The Inpatient Medications application performs the following actions.

- Modifies order entry to allow entry of a Day-of-Week schedule in the following format: days@schedule name. For example, MO-WE-FR@BID or TU@Q6H.
- Translates the schedule into the appropriate administration times. For example, MO-WE-FR@BID is translated to MO-WE-FR@10-22.
- Modifies the expected first dose calculation to accept the new format of schedules. For example, MO-WE-FR@BID or MO@Q6H.
- Accepts the new formatted schedules from CPRS. For example, MO-WE-FR@BID or TU@Q6H.
- Translates a schedule received in the new format from CPRS into the appropriate schedule and administration times.



Note: Orders that have been accepted by the pharmacist will appear on the BCMA VDL if verified by a nurse.



Note: AUTO-VERIFY is controlled by the ALLOW AUTO-VERIFY FOR USER field in the INPATIENT USER PARAMETERS file. For more information on the Auto-Verify function, see the Edit User Parameters section of the Pharmacy Supervisor Manual.



Note: The user will not be allowed to finish an order that contains a schedule that is considered to be non-standard. Schedules must be selected from the ADMINISTRATION SCHEDULE file, with the following exceptions:

a. Schedule containing PRN: (Ex. TID PC PRN). If the schedule contains PRN, the base schedule must be in the ADMINISTRATION SCHEDULE file.

- b. Day of week schedules (Ex. MO-FR or MO-FR@0900)
- c. Admin time only schedules (Ex. 09-13)

If the Dispense Drug or Orderable Item has a non-formulary status, this status will be displayed on the screen as "*N/F*" beside the Dispense Drug or Orderable Item.

Example: Verify an Order

```
N-VERIFIED IV Feb 28, 2002@13:56:44 Page: 1 of

JPATIENT1,ONE Ward: 1 EAST

PID: 000-00-0001 Room-Bed: B-12 Ht(cm): _____(____)

DOB: 08/18/20 (81) Wt(kg): _____(____)

Sex: MALE
NON-VERIFIED IV
PSJPATIENT1,ONE
   Sex: MALE
                                                   Admitted: 05/03/00
   Dx: TESTING
                                           Last transferred: ******
*(1) Additives:
                                                             Type: PIGGYBACK
       AMPICILLIN 1000 MG
 (2) Solutions:
       0.9% SODIUM CHLORIDE 100 ML
           Duration: (4) Start: 02/28/02 13:56
 (3) Infusion Rate: INFUSE OVER 30 MIN.
*(5) Med Route: IV (6) Stop: 03/30/02
*(7) Schedule: QID Last Fill: *******

(8) Admin Times: 09-13-17-21 Quantity: 0
*(9) Provider: PSJPROVIDER,ONE [es] Cum. Doses:
                                                   (6) Stop: 03/30/02 24:00
*(10)Orderable Item: AMPICILLIN INJ
      Instructions:
 (11) Other Print:
          Enter ?? for more actions
DC Discontinue RN (Renew)
HD (Hold) OC (On Call)
ED Edit AL Activity I
                           RN (Renew)
OC (On Call)
AL Activity Logs
                                                       VF Verify
ED Edit
Select Item(s): Next Screen// VF
       3 6 9 12 15 18 21 24
Next delivery time is 1330 ***
Action (PB) B// <Enter> BYPASS
```

Example: Verify a "DONE" Order (CPRS Med Order)

```
Inpatient Order Entry Mar 07, 2002@13:01:56
PSJPATIENT1,ONE Ward: 1 EAST
PID: 000-00-0001 Room-Bed: B-12 Ht(cm):
DOB: 08/18/20 (81) Wt(kg):
Sex: MALE Admitted:
                                                                  Page: 1 of
                                                       Ht(cm): _____ (____
Wt(kg): ____ (____
   Sex: MALE
                                                     Admitted: 05/03/00
    Dx: TESTING
                                             Last transferred: ******
                                                      BSA (m2): _
  CrCL: <Not Found>
         ----ACTIVE-----
   1 d->in 0.9% SODIUM CHLORIDE 1000 ML 125 ml/hrC 03/07 03/07 E
2 d->in 5% DEXTROSE 50 ML 125 ml/hr C 03/06 03/06 E
3 CEPHAPIRIN 1 GM C 03/04 03/09 A
        in DEXTROSE 5% IN N. SALINE 1000 ML QID
      ASPIRIN CAP, ORAL
                                  O 03/07 03/07 E
         Give: 650MG PO NOW
             ? **** **** P
   5 in DEXTROSE 10% 1000 ML 125 ml/hr
```

```
Enter ?? for more actions
PI Patient Information SO Select Order
PU Patient Record Update NO New Order Entry
        Enter ?? for more actions
Select Action: Quit// 1
Type: ADMIXTURE
*(1) Additives:
                       Order number: 483
*(2) Solutions:
     0.9% SODIUM CHLORIDE 1000 ML *N/F*
        Duration: *(4) Start: 03/07/02 12:59
*(3) Infusion Rate: 125 ml/hr
                                      *(6)
     Med Route: IV
                                                Stop: 03/07/02 12:59
BCMA ORDER LAST ACTION: 03/07/02 12:59 Infusing
*(7) Schedule: (8) Admin Times:
                                           Last Fill: ******
                                            Quantity: 0
      Provider: PSJPROVIDER,ONE [es] Cum. Doses:
 (10) Other Print:
 Provider Comments: TESTING
(11) Remarks:
       Enter ?? for more actions
DC (Discontinue) RN (Renew)
HD (Hold) OC (On Call)
ED (Edit) AL Activity Logs
Select Item(s): Next Screen// VF Verify
                                            VF (Verify)
                                           FL Flag
                     9 12 15 18 21
Next delivery time is 1500 ***
Action (PB) B// <Enter> BYPASS
    Select one of the following:
                 Yes
        V
                 No
Do you want to enter a Progress Note: No// <Enter>
```

Note: The user will have the ability to enter a Progress Note for a "DONE" priority order.

4.2.4.4. Hold

Only active orders may be placed on hold. Orders placed on hold will continue to show under the ACTIVE heading on the profiles until removed from hold. Any orders placed on hold through the pharmacy options cannot be released from hold using any of the CPRS options. An entry is placed in the order's Activity Log recording the user who placed/removed the order from hold and when the action was taken. The codes and the action they represent are as follows:

- HP Placed on hold by provider through CPRS
- H Placed on hold via backdoor Pharmacy

If the Dispense Drug tied to the Additive, Solution, and/or Orderable Item has a non-formulary status, this status will be displayed on the screen as "*N/F*" beside the Additive, Solution, and/or Orderable Item. Notice that the order shows a status of "H" for hold in the right side of the Multivitamins order below.

Example: Place an Order on Hold

```
Sep 28, 2000 13:36:31 Page: 1 of 2

      Sep 20, 2000

      Ward: 1 EAST

      Room-Bed: B-12
      Ht(cm): _____ (_

      Wt(kg): _____ (_

PSJPATIENT1, ONE
  PID: 000-00-0001
DOB: 08/18/20 (80)
                                                    Wt(kg): ____ (__
*(1) Additives:
                            Order number: 333
                                                        Type: PIGGYBACK <DIN>
      MULTIVITAMINS 1 ML
 (2) Solutions:
      0.9% NACL 500 ML
          Duration: *(4) Start: 09/27/00 13:00
(3) Infusion Rate:

*(5) Med Route: IVPB *(6) Stop: 10/0

*(7) Schedule: QID Last Fill: *******

(8) Admin Times: 09-13-17-21 Quantity: 0

*(9) Provider: PSJPROVIDER,ONE [es] Cum. Doses:
 (3) Infusion Rate:
                                                        Stop: 10/02/00 16:54
*(10)Orderable Item: MULTIVITAMINS INJ *N/F*
      Instructions: Doctor's order.
 (11) Other Print: THIS IS AN INPATIENT IV EXAMPLE.
         Enter ?? for more actions
DC Discontinue ED Edit
HD Hold RN Renew
FL Flag OC On Call
                                                   AL Activity Logs
Select Item(s): Next Screen// HD Hold
NATURE OF ORDER: WRITTEN// <Enter>
REASON FOR ACTIVITY: <Enter>
Page: 1 of 1
   Dx: TESTING
                                        Last transferred: ******
                                                 BSA (m2): _
  CrCL: <Not Found>
                       -----ACTIVE---
                                                 С 09/27 10/02 Н
  1 MULTIVITAMINS 1 ML
       in 0.9% NACL 500 ML QID
 Give: 1000MG IVPB QID
                                                 ? **** **** P
  2 AMPICILLIN INJ
                                                  ? **** **** p
        PROPRANOLOL TAB
         Give: 10MG PO TID
Enter ?? for more actions
PI Patient Information SO Select Order
PU Patient Record Update NO New Order Entry
Select Action: Quit//
```

4.2.4.5. Renew

Medication orders (referred to in this section as orders) that may be renewed include the following:

- All non-complex active Unit Dose and IV orders.
- Orders that have been discontinued due to ward transfer or treating specialty change.

- Expired orders containing an administration schedule (Unit Dose and scheduled IV orders) that have not had a scheduled administration time since the last BCMA action was taken.
- Expired orders not containing an administration schedule (continuous IV orders) that have had an expired status less than the time limit defined in the EXPIRED IV TIME LIMIT field in the PHARMACY SYSTEM file.



Note: Complex Orders may only be renewed if all associated child orders are renewable.

Renewing Orders with CPRS Overrides/Pharmacist Interventions

When renewing an order, if CPRS Provider Overrides and/or Pharmacy Interventions exist for the order, entering Y (Yes) at the prompt: "Order Check Overrides/Interventions exist for this order. Display? (Y/N)? Y//" displays the following:

Heading information first, followed by a summary of the Current CPRS Order Checks overridden by the Provider, as well as the Overriding Provider, and title, Override Entered By, and title, Date/Time Entered, and the Override Reason.

Refer to "Renew an Order with Provider Overrides/Interventions" for an example of the screen.

Renewing Active Orders

The following applies when the RN (Renew) action is taken on any order with a status of "Active":

- A new Default Stop Date/Time is calculated for the order using the same calculation applied to new orders. The starting point of the Default Stop Date/Time calculation is the date and time that the order was signed in CPRS or the date and time that the RN (Renew) action was taken in Inpatient Medications.
- The RN (Renew) action does not create a new order.
- The Start Date/Time is not available for editing when an order is renewed.



Note: Orders having a schedule type of One-Time or On Call must have a status of "Active" in order to be renewed.

Renewing Discontinued Orders

IV and Unit Dose orders that have been discontinued, either through the (DC) Discontinue action or discontinued due to edit, cannot be renewed.

IV and Unit Dose medication orders that have been discontinued due to ward transfer or treating specialty change will allow the (RN) Renew action.

Renewing Expired Unit Dose Orders

The following applies to expired Unit Dose orders having a schedule type of Continuous or PRN.

- 1. The RN (Renew) action will not be available on an order with a status of "Expired" if either of the following two conditions exist:
 - a. If the difference between the current system date and time and the last scheduled administration time is greater than the frequency of the schedule. This logic will be used for schedules with standard intervals (for example, Q7H).
 - b. If the current system date and time is greater than the time that the next dose is due. This logic is used for schedules with non-standard intervals (for example, Q6H 0600-1200-1800).
- 2. A new Default Stop Date/Time is calculated for the order using the same calculation applied to new orders. The starting point of the Default Stop Date/Time calculation is the date and time that the order was signed in CPRS or the date and time that the RN (Renew) action was taken in Inpatient Medications.
- 3. The (RN) Renew action does not create a new order.
- 4. The Start Date/Time is not available for editing when an order is renewed.
- 5. The renewed order has a status of "Active."

Renewing Expired Scheduled IV Orders

The following applies to only IV orders that have a scheduled administration time.

- 1. The RN (Renew) action is not available on a scheduled IV order with a status of "Expired" if either of the following two conditions exist:
 - a. If the difference between the current system date and time and the last scheduled administration time is greater than the frequency of the schedule. This logic is used for schedules with standard intervals (for example, Q7H).
 - b. If the current system date and time is greater than the time that the next dose is due. This logic is used for schedules with non-standard intervals (for example, Q6H 0600-1200-1800).
- 2. A new Default Stop Date/Time is calculated for the order using the same calculation applied to new orders. The starting point of the Default Stop Date/Time calculation is the date and time that the order was signed in CPRS or the date and time that the RN (Renew) action was taken in Inpatient Medications.
- 3. The RN (Renew) action does not create a new order.
- 4. The Start Date/Time is not available for editing when an order is renewed.
- 5. The renewed order has a status of "Active."

Renewing Expired Continuous IV Orders

The following applies to IV orders that do not have a scheduled administration time.

- 1. For Continuous IV orders having a status of "Expired," the "Expired IV Time Limit" system parameter controls whether or not the RN (Renew) action is available. If the number of hours between the expiration date/time and the current system date and time is less than this parameter, the RN (Renew) action is allowed. This parameter has a range of 0 to 24 hours, and may be changed using the PARameters Edit Menu option.
- 2. If the RN (Renew) action is taken on a continuous IV order, a new Default Stop Date/Time is calculated using existing Default Stop Date/Time calculations. The starting point of the Default Stop Date/Time calculation is the date and time that the order was signed in CPRS or the date and time that the RN (Renew) action was taken in Inpatient Medications.
- 3. The RN (Renew) action does not create a new order.
- 4. The Start Date/Time is not available for editing when an order is renewed.
- 5. The renewed order has a status of "Active."

Renewing Complex Orders

When an action of RN (Renew) is taken on one child order that is part of a Complex Order, a message will display informing the user that the order is part of a Complex Order, and the user is prompted to confirm that the action will be taken on all of the associated child orders.



- 1. Only Complex Orders created with the conjunction AND will be available for renewal.
- 2. Orders created by checking the "Give additional dose now" box in CPRS, when ordered in conjunction with a Complex Order, will not be available for renewal.

Example: Renew a Complex Order

```
ACTIVE UNIT DOSE
                             Feb 25, 2004@21:25:50
                                                            Page:
                                                                     1 of
                              Ward: 1 EAST
PSJPATIENT1, ONE
  PID: 000-00-0001
                          Room-Bed: B-12
                                                  Ht(cm): _
                                                  Wt(kg): _
  DOB: 08/18/20 (80)
*(1)Orderable Item: ASPIRIN TAB
                                                                         <DIN>
     Instructions:
 *(2)Dosage Ordered: 650MG
          Duration:
                                                    *(3)Start: 03/26/01 14:40
 *(4) Med Route: ORAL
                                                    *(5) Stop: 03/28/01 24:00
 (6) Schedule Type: CONTINUOUS
 *(8) Schedule: QDAILY
(9) Admin Times: 1440
 (10)
      Provider: PSJPROVIDER,ONE [es]
 (11) Special Instructions:
 (12) Dispense Drug
                                                    U/D
                                                               Inactive Date
     ASPIRIN BUFFERED 325MG TAB
```

```
Enter ?? for more actions
DC Discontinue ED (Edit)
                                                 AL Activity Logs
HD Hold RN FL Flag VF (Verify)
                        RN Renew
Select Item(s): Next Screen// RN Renew
This order is part of a complex order. If you RENEW this order the
following orders will be RENEWED too.
Press Return to continue... <Enter>
                                            C 03/26 03/29 A
       DIGOXIN TAR
       Give: 200MG PO BID
       DIGOXIN TAB
                                            C 03/26 03/28 A
       Give: 100MG PO TID
Press Return to continue... <Enter>
RENEW THIS COMPLEX ORDER SERIES? YES//
```

Viewing Renewed Orders

The following outlines what the user may expect following the renewal process:

- 1. The patient profile will contain the most recent renewal date in the Renewed field.
- 2. The patient detail will contain the most recent renewal date and time in the Renewed field.
- 3. The Activity Log will display the following:
 - ORDER EDITED activity, including the previous Stop Date/Time and the previous Provider (if a new Provider is entered at the time the order is renewed).
 - ORDER RENEWED BY PHARMACIST activity, including the pharmacist that renewed the order and the date and time that the RN (Renew) action was taken.

Example: Renewed Order in Profile View

```
Inpatient Order Entry Feb 25, 2004@21:25:50 Page:
PSJPATIENT1,ONE Ward: 1 EAST
PID: 000-00-0001 Room-Bed: B-12 Ht(cm): ____ (___
DOB: 08/18/20 (83) Wt(kg): ____ (___
Sex: MALE Admitted: 05/03/00
                                                                                 1 of
    Dx: TESTING
                                               Last transferred: ******
  CrCL: <Not Found>
                                                        BSA (m2):
                           ----ACTIVE---
   1 ASPIRIN TAB 650
                                                        C 03/26 03/28 A 03/27
           Give: 650MG PO QDAILY
           Enter ?? for more actions
                                           SO Select Order
PI Patient Information
PU Patient Record Update
                                             NO New Order Entry
Select Action: Quit// 1
```

Example: Renewed Order in Detailed Order View

ACTIVE UNIT DOSE	Feb 25, 2004@21:25:50	Page:	1 of	2	
PSJPATIENT1, ONE	Ward: 1 EAST				

```
PID: 000-00-0001
                          Room-Bed: B-12
                                                  Ht(cm): _____(___)
   DOB: 08/18/20 (80)
                                                  Wt(kg): ____
*(1)Orderable Item: ASPIRIN TAB
                                                                         <DIN>
      Instructions:
 *(2)Dosage Ordered: 650MG
                                                    *(3)Start: 03/26/04 14:40
         Duration:
 *(4) Med Route: ORAL
                                                     Renewed: 03/27/04 11:00
                                                    *(5) Stop: 03/28/04 24:00
  (6) Schedule Type: CONTINUOUS
 *(8) Schedule: QDAILY
 (9) Admin Times: 1440
       Provider: PSJPROVIDER,ONE [es]
*(10)
 (11) Special Instructions:
 (12) Dispense Drug
                                                    U/D
                                                               Inactive Date
    ASPIRIN BUFFERED 325MG TAB
       Enter ?? for more actions
DC Discontinue ED (Edit)
HD Hold RN Renew
FL Flag VF (Verify)
                                                    AL Activity Logs
Select Item(s): Next Screen//
                            Feb 25, 2004@21:28:20
  FeD 25, 2004@
Ward: 1 EAST
PID: 000-00-0001 Room-Bed: B-12
DOB: 08/18/20 (80)
ACTIVE UNIT DOSE
                              Ward: 1 EAST
PSJPATIENT1,ONE
                                                  Ht(cm): ___
                                                  Wt(kg): _____
(7) Self Med: NO
Entry By: PSJPROVIDER, ONE
                                             Entry Date: 03/25/04 21:25
Renewed By: PSJPROVIDER, ONE
(13) Comments:
 TESTING
         Enter ?? for more actions
DC Discontinue ED (Edit)
                                                    AL Activity Logs
                        RN (Renew)
HD Hold
                         VF (Verify)
   (Flag)
Select Item(s): Quit// <Enter>
```

Discontinuing a Pending Renewal

When a pharmacist attempts to discontinue a pending renewal, the following message displays.

This order has a pending status. If this pending order is discontinued, the original order will still be active.

If this occurs, a pharmacist may discontinue a pending order, both orders, or exit the discontinue function. When a pending renewal is discontinued, the order will return to its previous status.

Orders That Change Status During Process of Renew

Orders that are active during the renewal process but become expired during the pharmacy finishing process follow the logic described in Renewing Expired Unit Dose Orders, Renewing Expired Scheduled IV Orders, and Renewing Expired Continuous IV Orders.

4.2.4.6. Activity Log

This action allows the viewing of an activity log, label log, or a history log of the order. An activity log provides a trace of every action taken on an order since the original entry. If a history

log is selected, it will find the first order, linked to the order where the history log was invoked from, then show an order view of each order associated with it, in the order that they were created. When a label log is selected, it shows the print, tracking, and counting information on the labels for the order.

Example: Activity Log

```
ACTIVE IV Feb 20, 2002@15:55:14 Page: 1 of 2
PSJPATIENT4,FOUR Ward: 7A GEN
PID: 000-00-0004 Room-Bed: 726-B Ht(cm): _____ (_____)
DOB: 10/10/49 (52) Wt(kg): _____ (_____)
                 Order number: 445
*(1) Additives:
                                               Type: ADMIXTURE
     POTASSIUM CHLORIDE XXXXXXXXXX 35 MEQ
*(2) Solutions:
     DEXTROSE 5% 1/2 NS 1000 ML
         Duration: *(4) Start: 02/20/02 15:46
*(3) Infusion Rate: 80 ml/hr
      Med Route: IV
                                      *(6)
                                               Stop: 02/20/02 24:00
BCMA ORDER LAST ACTION: 02/20/02 15:50 Infusing*
*(7) Schedule: (8) Admin Times:
                                           Last Fill: 02/20/02 15:55
                                            Quantity: 1
      Provider: PSJPROVIDER,ONE [es] Cum. Doses: 1
*(9)
(10) Other Print:
(11) Remarks:
      Enter ?? for more actions
DC Discontinue RN Renew
HD Hold OC On Call
                                           VF (Verify)
HD Hold OC On Call
ED Edit AL Activity Logs
                                           FL Flag
Select Item(s): Next Screen// AL Activity Logs
(A)ctivity (L)abel (H)istory: Activity Log
ACTIVITY LOG:
# DATE TIME REASON
_______
1 FEB 20,2002 15:55:09 COMPLETE
                                         PSJPHARMACIST, ONE
  Comment: DISCONTINUED (EDIT)
2 FEB 20,2002 15:55:12 VERIFY
                                          PSJPHARMACIST, ONE
  Comment: ORDER VERIFIED BY PHARMACIST
 (A)ctivity (L)abel (H)istory: Label Log
LABEL LOG:
# DATE/TIME
              ACTION USER
                                  #LABELS TRACK
______
1 FEB 20,2002@15:55:12
               DISPENSED PSJPHARMACIST, ONE 1
                                                    ORDER ACTION
Enter RETURN to continue or '^' to exit: <Enter>
Unique IDs for this order:
Label Date/Time Unique ID Status Count BCMA Action - Date/Time
02/20/02 15:55 739V443
 (A)ctivity (L)abel (H)istory: History Log
DEVICE: HOME// <Enter> NT/Cache virtual TELNET terminal Right Margin: 80// <Enter>
```

```
Patient: PSJPATIENT4.FOUR
                                              Status: DISCONTINUED
               Order number: 444
*(1) Additives:
                                                Type: ADMIXTURE
     POTASSIUM CHLORIDE XXXXXXXXXX 35 MEQ
*(2) Solutions:
     DEXTROSE 5% 1/2 NS 1000 ML
        Duration: *(4) Start: 02/20/02 15:46
*(5) Med Route: IV
BCMA ORDER LAST ACTION: 02/20/02 15:50 Infusing
*(7) Schedule: Last Fill: 02/20/02 15:46
Ouantity: 2
(8) Admin Times: *(9)
      Provider: PSJPROVIDER,ONE [es] Cum. Doses: 2
(10) Other Print:
 (11) Remarks:
      Entry By: PSJPROVIDER, ONE
                                           Entry Date: 02/20/02 15:46
Enter RETURN to continue or '^' to exit: <Enter>
    Patient: PSJPATIENT4, FOUR
                                             Status: ACTIVE
                        Order number: 445
*(1) Additives:
                                                Type: ADMIXTURE
     POTASSIUM CHLORIDE XXXXXXXXXX 35 MEQ
*(2) Solutions:
     DEXTROSE 5% 1/2 NS 1000 ML
        Duration: *(4) Start: 02/20/02 15:46
*(3) Infusion Rate: 80 ml/hr
*(6)
                                               Stop: 02/20/02 24:00
BCMA ORDER LAST ACTION: 02/20/02 15:50 Infusing*
*(7) Schedule:
(8) Admin Times:
                            Last Fill: 02/20/02 15:55
                                            Ouantity: 1
*(9)
                                        Cum. Doses: 1
      Provider: PSJPROVIDER,ONE [es]
(10) Other Print:
(11) Remarks:
     Entry By: PSJPROVIDER,ONE Entry Date: 02/20/02 15:55
Enter RETURN to continue or '^' to exit: <Enter>
(A)ctivity (L)abel (H)istory:
```

4.2.4.7. Finish

Users must hold the PSJ RPHARM key for the ability to finish orders placed through CPRS.

Pharmacy Technicians must hold the PSJI PHARM TECH key for the ability to finish orders placed through CPRS. These users are not allowed to verify orders, only finish orders.

When an order is placed or renewed by a provider through CPRS, the pharmacist needs to finish this order. The same procedures are followed to finish the renewed order as to finish a new order.

When an action of FN (Finish) is taken on one child order that is part of a Complex Order, a message will display informing the user that the order is part of a Complex Order, and the user is prompted to confirm that the action will be taken on all of the associated child orders.

Note: Complex orders cannot be speed finished because it may not be appropriate to assign the same stop date to all components of a complex order.



Note: When finishing an order, if CPRS Order Checks/Provider Overrides and Pharmacist Interventions exist, they will display during the finish process. Heading information displays first, followed by a summary of the Current CPRS Order Checks overridden by the Provider, as well as the Overriding Provider, and title, Override Entered By, and title, Date/Time Entered, and the Override Reason. Refer to "Finish an Order with Provider Overrides/Interventions" for an example of the screen.



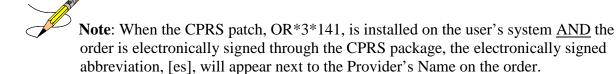
Note: For more details on ordering, see **New Order Entry**.

Example: Finish an Order Without a Duration

```
PENDING IV (ROUTINE) Sep 07, 2000 16:11:42
                                                          Page:
                                                                  1 of
PSJPATIENT1, ONE
  PID: 000-00-0001
                             Ward: 1 EAST
                                                Ht(cm): _
                           Room-Bed: B-12
   DOB: 08/18/20 (80)
                                                Wt(kg): _
 (1) Additives:
                                                     Type:
 (2) Solutions:
         Duration: (4) Start: ******
 (3) Infusion Rate:
                                          REQUESTED START: 09/07/00 09:00
                                            (6) Stop: *****
*(5)
         Med Route: IVPB
                                                Last Fill: ******
          Schedule: QID
*(7)
     Admin Times: 01-09-15-20
                                                Quantity: 0
(8)
          Provider: PSJPROVIDER,ONE [es]
*(9)
                                               Cum. Doses:
*(10)Orderable Item: AMPICILLIN INJ
 Instructions: (11) Other
 Provider Comments: THIS IS AN INPATIENT IV EXAMPLE.
       Enter ?? for more actions
   Discontinue FL (Flag)
Edit FN Finish
DC
                             Finish
Select Item(s): Next Screen// FN Finish
COMPLETE THIS ORDER AS IV OR UNIT DOSE? IV// IV
Copy the Provider Comments into Other Print Info? Yes//
IV TYPE: PB
CHOOSE FROM:
                ADMIXTURE
             Α
                  CHEMOTHERAPY
             C
                HYPERAL
             H
            P PIGGYBACK
             S
                 SYRINGE
Enter a code from the list above.
    Select one of the following:
               ADMIXTURE
         Α
         С
                  CHEMOTHERAPY
                 HYPERAL
         Η
         Р
                 PIGGYBACK
         S
                  SYRINGE
IV TYPE: PIGGYBACK
             **AUTO STOP 7D**
This patient is already receiving an order for the following drug in the same
class as AMPICILLIN INJ 2GM:
        AMPICILLIN CAP
                                              C 09/07 09/21 A
       Give: 500MG PO QID
Do you wish to continue entering this order? NO// Y
Select ADDITIVE: AMPICILLIN// <Enter>
ADDITIVE: AMPICILLIN// <Enter>
Restriction/Guideline(s) exist. Display? : (N/D): No// D
```

```
Dispense Drug Text:
    Refer to PBM/MAP PUD treatment guidelines
     RESTRICTED TO NEUROLOGY
(The units of strength for this additive are in GM)
Strength: 1 GM
Select ADDITIVE: <Enter>
Select SOLUTION: 0.9
    1 0.9% NACL
                             500 ML
       0.9% NACL
                             100 ML
        0.9% NACL
                             50 ML
     4 0.9% NaCl
                             250 ML
CHOOSE 1-4: 2 0.9% NACL
                                 100 ML
INFUSION RATE: <Enter>
```

-----report continues-----



Example: Finish an Order Without a Duration (continued)

```
PENDING IV (ROUTINE)
                           Sep 07, 2000 16:23:46
                                                            Page:
PSJPATIENT1, ONE
  PID: 000-00-0001
                              Ward: 1 EAST
                                                  Ht(cm): _____(_
Wt(kg): _____(_
                            Room-Bed: B-12
   DOB: 08/18/20 (80)
 (1) Additives:
                                                       Type: PIGGYBACK
                                                                          <DIN>
      AMPICILLIN 1 GM
 (2) Solutions:
      0.9% NACL 100 ML
 Duration: (4) Start: 09/07/00 15:00 (3) Infusion Rate:
                                            REQUESTED START: 09/07/00 09:00
        Med Route: IVPB
                                              (6) Stop: 09/14/00 16:54
*(5)
                                                  Last Fill: ******
*(7)
          Schedule: QID
(8) Admin Times: 01-09-15-20
                                                  Quantity: 0
*(9)
         Provider: PSJPROVIDER,ONE [es]
                                                Cum. Doses:
*(10)Orderable Item: AMPICILLIN INJ
     Instructions:
 (11) Other Print: THIS IS AN INPATIENT IV EXAMPLE.
+ Enter ?? for more actions AC Accept ED Edit
Select Item(s): Next Screen// AC
Orderable Item: AMPICILLIN INJ
Give: IVPB QID
0001 1 EAST 09/07/00
PSJPATIENT1, ONE B-12
AMPICILLIN 1 GM
0.9% NACL 100 ML
Dose due at: __
THIS IS AN INPATIENT IV EXAMPLE
01-09-15-20
M2***
Fld by: ___
           _ Chkd by: _
1[1]
```

```
Start date: SEP 7,2000 15:00 Stop date: SEP 14,2000 16:54

Is this O.K.? YES// <Enter>
```

The Requested Start Date/Time value is added to the order view to indicate the date/time requested by the provider to start the order. This date/time is the CPRS Expected First Dose when no duration is received from CPRS.

Example: Finish an Order With a Duration

```
PENDING IV (ROUTINE)
                             Sep 07, 2000 16:11:42
                              Ward: 1 EAST
PSJPATIENT1, ONE
   PID: 000-00-0001
                          Room-Bed: B-12
                                                  Ht(cm): _
   DOB: 08/18/20 (80)
                                                 Wt(kg):
 (1) Additives:
                                                      Type:
 (2) Solutions:
          Duration: 10 DAYS (4) Start: ******
 (3) Infusion Rate:
*(5) Med Route: IVPB
                                                     Stop: ******
                                                 Last Fill: ******
*(7)
          Schedule: QID
 (8)
       Admin Times: 01-09-15-20
                                                  Quantity: 0
*(9)
       Provider: PSJPROVIDER,ONE [es]
                                                Cum. Doses:
*(10)Orderable Item: AMPICILLIN INJ
      Instructions:
       Other Print:
 Provider Comments: THIS IS AN INPATIENT IV EXAMPLE.
        Enter ?? for more actions
DC Discontinue
                        FL (Flag)
                        FN Finish
Select Item(s): Next Screen// FN Finish
COMPLETE THIS ORDER AS IV OR UNIT DOSE? IV// IV
Copy the Provider Comments into Other Print Info? Yes//
IV TYPE: PB
CHOOSE FROM:
                  ADMIXTURE
             C
                  CHEMOTHERAPY
             Η
                  HYPERAL
             Р
                  PIGGYBACK
             S
                  SYRINGE
Enter a code from the list above.
     Select one of the following:
                  ADMIXTURE
         Α
                   CHEMOTHERAPY
         C
         Η
                   HYPERAL
         Р
                   PIGGYBACK
                   SYRINGE
IV TYPE: PIGGYBACK
              **AUTO STOP 7D**
This patient is already receiving an order for the following drug in the same
class as AMPICILLIN INJ 2GM:
        AMPICILLIN CAP
                                               C 09/07 09/21 A
        Give: 500MG PO QID
Do you wish to continue entering this order? NO// {\bf Y}
Select ADDITIVE: AMPICILLIN// <Enter>
ADDITIVE: AMPICILLIN// <Enter>
Restriction/Guideline(s) exist. Display? : (N/D): No// D
Dispense Drug Text:
     Refer to PBM/MAP PUD treatment guidelines
    RESTRICTED TO NEUROLOGY
(The units of strength for this additive are in GM)
```

```
Strength: 1 GM
Select ADDITIVE: <Enter>
Select SOLUTION: 0.9
   1 0.9% NACL
                             500 ML
     2 0.9% NACL
                             100 ML
     3 0.9% NACL
                              50 ML
     4 0.9% NaCl
                              250 ML
             BT
CHOOSE 1-4: 2 0.9% NACL
                             100 ML
INFUSION RATE: <Enter>
PENDING IV (ROUTINE) Sep 07, 2000 16:23:46 Page: 1 of 2
PSJPATIENT1,ONE Ward: 1 EAST
PID: 000-00-0001 Room-Bed: B-12 Ht(cm): ____ (_____)
DOB: 08/18/20 (80) Wt(kg): ____ (____)
 (1) Additives:
                                                          Type: PIGGYBACK <DIN>
       AMPICILLIN 1 GM
 (2) Solutions:
     0.9% NACL 100 ML
          Duration: 10 DAYS (4) Start: 09/07/00 09:00
                             Calc Start: 09/07/00 08:13
 (3) Infusion Rate:
       Med Route: IVPB
                                                        Stop: 09/17/00 09:00
                                                    Calc Stop: 09/22/00 24:00
*(7) Schedule: QID
(8) Admin Times: 01-09-15-20
                                                    Last Fill: ******
                                                     Quantity: 0
*(9) Provider: PSJPROVIDER,ONE [es]
                                                  Cum. Doses:
*(10)Orderable Item: AMPICILLIN INJ
      Instructions:
 (11) Other Print: THIS IS AN INPATIENT IV EXAMPLE.
+ Enter ?? for more actions AC Accept ED Edit
Select Item(s): Next Screen// AC
```

Note: When the CPRS patch, OR*3*141, is installed on the user's system <u>AND</u> the order is electronically signed through the CPRS package, the electronically signed abbreviation, [es], will appear next to the Provider's Name on the order.

Example: Finish an Order With a Duration (continued)

```
Orderable Item: AMPICILLIN INJ
Give: IVPB QID

0001 1 EAST 09/07/00
PSJPATIENT1,ONE B-12

AMPICILLIN 1 GM
0.9% NACL 100 ML

Dose due at: _____

THIS IS AN INPATIENT IV EXAMPLE
QID
01-09-15-20
M2***
Fld by: ____ Chkd by: ____
1[1]
```

```
Start date: SEP 7,2000 09:00 Stop date: SEP 17,2000 09:00

Is this O.K.? YES// <Enter>
```

The calculated Start Date/Time (Calc Start) and the Stop Date/Time (Calc Stop) will display according to how the following Inpatient Ward Parameters settings are configured:

- DAYS UNTIL STOP DATE/TIME:
- DAYS UNTIL STOP FOR ONE-TIME:
- SAME STOP DATE ON ALL ORDERS:
- TIME OF DAY THAT ORDERS STOP:
- DEFAULT START DATE CALCULATION:

The CPRS Expected First Dose will display as the default Start Date/Time when a duration is received from CPRS.

The default Stop Date/Time is derived from the CPRS Expected First Dose and the duration, when the duration is available from CPRS.

Note: When an order is placed through CPRS prior to the next administration time for today, the Expected First Dose will be today at the next administration time. However, if the order is placed after the <u>last</u> administration time of the schedule for today, the Expected First Dose will be at the next administration time. This Expected First Dose <u>date/time</u> is seen through CPRS and is always based on the logic of using "next administration time", regardless of what the site has set for the ward parameter. The Expected First Dose displayed in CPRS displays as Requested Start Date/Time on the order view if no duration is received from CPRS. The Expected First Dose displays as the default Start Date/Time on the order view when a duration is received.

If the Dispense Drug tied to the Additive, Solution, or Orderable Item has a non-formulary status, this status will be displayed on the screen as "*N/F*" beside the Additive, Solution, or Orderable Item.

Note: The user will not be allowed to finish an order that contains an IV Additive if there is more than one dispense drug matched to the selected Orderable Item. They must select the correct item for the order from the displayed list. If there are multiple additives contained on the single order, the Pharmacist must select each of the correct additives for the order. (See example below) The lists of additive will be displayed as follows:

Print Name Additive Strength: Strength

When there is one or Multiple IV Additive Orderable Items, each IV additive is displayed with its strength and the correct item must be selected from the displayed list.

```
More than one dispense IV Additives are available for:
       Orderable Item: PIPERACILLIN/TAZOBACTAM
         Ordered Dose: 5 GM
Please select the correct dispense IV Additive below for this order:
    2 PIPERACILLIN/TAZOBACTAM
     1 PIPERACILLIN/TAZOBACTAM
                                             Additive Strength: 3.375
                                            Additive Strength: 2.25
    3 PIPERACILLIN/TAZOBACTAM
                                            Additive Strength: 4.5
Select (1 - 3): 2
More than one dispense IV Additives are available for:
    Orderable Item: CIPROFLOXACIN
       Ordered Dose: 2 MG
Please select the correct dispense IV Additive below for this order:
    1 CIPROFLOXACIN 200MG
                                             Additive Strength: N/A
     2 CIPROFLOXACIN 400MG
                                            Additive Strength: N/A
Select (1 - 2): 2
More than one dispense IV Additives are available for:
    Orderable Item: CEFAZOLIN
      Ordered Dose: 2 GM
Please select the correct dispense IV Additive below for this order:
     1 CEFAZOLIN
                                             Additive Strength: N/A
      2 CEFA72
                                                 Additive Strength: N/A
     3 CEFAZ3
                                                 Additive Strength: N/A
Select (1 - 3): 1
```

A prompt is added to the finishing process, "COMPLETE THIS ORDER AS IV OR UNIT DOSE?" to determine if the user should complete the order as either an IV or Unit Dose order. The prompt will be displayed only if the user selected the *Inpatient Order Entry* option to finish the order and the order was placed in CPRS using the Inpatient Meds dialog. Also, the prompt will appear only if the correct combination of the entry in the IV FLAG in the MEDICATION ROUTES file and the entry in the APPLICATION PACKAGES' USE field in the DRUG file for the order's Dispense Drug are found.

The following table will help explain the different scenarios for orders placed in CPRS using the Inpatient Meds dialog:

IV FLAG in the MEDICATION ROUTES file	Dispense Drug's Application Use	Which Order View screen will be displayed to the user	Special Processing
IV	IV	IV	None
IV	Unit Dose	Unit Dose	Prompt user to finish order as IV or Unit Dose
IV	IV and Unit Dose	IV	Prompt user to finish order as IV or Unit Dose
Non-IV	IV	IV	Prompt user to finish order as IV or Unit Dose
Non-IV	Unit Dose	Unit Dose	None
Non-IV	IV and Unit Dose	Unit Dose	Prompt user to finish order as IV or Unit Dose

IV Fluid Orders

IV Fluid orders are placed in CPRS using the Infusion Order dialog. Orders entered in CPRS as Intermittent Type will default to IV Type of Piggyback in pharmacy and orders entered in CPRS as Continuous Type will default to IV Type of Admixture in pharmacy. These orders are passed to pharmacy with data in the following fields:

- Additive with Strength (optional, if there is a solution; multiple additives allowed)
- Solution with volume (optional, if there is an additive; multiple solutions allowed)
- Infusion Rate
- Priority
- Provider Comments (optional)

After the order is selected, default values for the remaining fields will be determined as is done for IV orders entered through pharmacy, and an order view will then be displayed. The pharmacist may Edit, Discontinue, or Finish the order. If Finish is chosen, the order is checked to be sure the information is correct and complete, and the order is redisplayed with actions of Accept or Edit. If problems are found (provider or drugs inactive, start or stop dates invalid, etc.), the order cannot be accepted and finished until the problem is corrected. If a situation is encountered where more information is needed before the order can be processed, the user can enter an ^ and no changes will be saved for the order. If the order is correct, it may be accepted and the order will become active.

4.2.4.8. **Expected First Dose Changes**

Inpatient Medications no longer displays an expected first dose for an order containing a schedule with a schedule type of One-time. The system also no longer displays an expected first dose for an order containing a schedule with a schedule type of On-call.

4.2.4.9. On Call

The pharmacist can place the order On Call or remove the order from an On Call status. The order placed On Call will not generate any labels. Providers cannot take any actions, except to discontinue the order, through CPRS if the order is placed On Call by the pharmacist.

4.2.4.10. Flag



This option is only available to those users who hold the PSJ RPHARM key.

The flag action is available to alert the users that the order is incomplete or needs clarification. Flagging is applied to any orders that need more information or corrections from the clinician. When the user flags the order, an alert is sent to the specified user defining the information that is needed to process the medication order. The specified user can send a return alert with the needed information. The Activity Log will record the flagging activities including acknowledgement that the alert was viewed. The flag action can be performed in either CPRS or in Inpatient Medications.

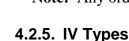
When a flagged order appears on the order view, the order number on the right hand side will be highlighted using reverse video. The nurse, or any user without the PSJ RPHARM key, does not have the ability to flag or un-flag orders; however, they can view the flagged or un-flagged comments via the Activity Log.

Example: Flagged Order

```
Unit Dose Order Entry Aug 22, 2002@07:44:06
PSJPATIENT1,ONE Ward: 1 EAST
PID: 000-00-0001 Room-Bed: B-5 Ht(cm):
DOB: 02/14/54 (48) Wt(kg):
                                                                Page: 1 of 1
                                                 Ht(cm): ____(_
                                           Wt(kg). ______
Admitted: 03/26/99
                                                      Wt(kg): _____
   Sex: MALE
    Dx: Sick
                                          Last transferred: ******
  CrCL: <Not Found>
                                                    BSA (m2):
                     - - - - - - - A C T I V E - -
   1 DOXEPIN CAP,ORAL
                                                    C 08/09 11/05 A
          Give: 200MG PO Q8H
   2 WARFARIN TAB
                                                    C 08/07 11/05 A
         Give: 4MG PO TU-TH@2000
        WARFARIN TAB
                                                    C 08/14 11/05 A
          Give: 7MG PO QPM
          Enter ?? for more actions
PI Patient Information
PU Patient Record Update
                                        SO Select Order
                                          NO New Order Entry
Select Action: Quit//
```

4.2.4.11. Speed Actions

From the list of orders in the patient's profile, the pharmacist can select one or more of the orders on which to take action. The pharmacist can quickly discontinue this patient's orders by selecting Speed Discontinue.



Note: Any orders placed through the Med Order Button cannot be Speed Discontinued.

The following are the different types of IVs available in the Inpatient Medications package.

4.2.5.1. Admixture - Type Order Entry

An admixture is an LVP solution intended for continuous parenteral infusion. It is composed of any number of additives (including zero) in one solution. An admixture runs continuously at a specified flow rate. When one bottle or bag is empty, another is hung.

The default displayed for the "START DATE/TIME:" prompt is the Expected First Dose from CPRS when a duration is received. If no duration is received, the default answer is the NEXT or CLOSEST delivery time, or the order's login date/time, depending on the DEFAULT START DATE CALCULATION field in the INPATIENT WARD PARAMETERS file.

For the "STOP DATE/TIME:" prompt, the default answer is derived from the CPRS Expected First Dose plus the duration, if the duration is available.

When the duration is not received from CPRS, the default Stop Date shown is the least of the LVP'S GOOD FOR HOW MANY DAYS site parameter or the NUMBER OF DAYS FOR IV ORDER field (found in the IV ADDITIVES file) for all additives in this order. The Stop Time is determined by the STOP TIME FOR ORDER site parameter. The pharmacist can choose to take the default answer for the Start and Stop Date/Times, or change it. For Inpatient Medication Orders for Outpatients, an additional parameter is also considered: NUMBER OF DAYS UNTIL STOP from the CLINIC DEFINITION file.

Note: At the "Start Date/Time

Note: At the "Start Date/Time:" prompt, a future date/time can be entered. The user will not be prompted for label actions at the end of order entry until that Start Date/Time has been reached. The order will appear; however, on all reports.

At the "Stop Date/Time:" prompt, a DOSE limit can be entered (e.g., if the user only wants one bottle on the admixture order being entered, enter a 1 at the stop time and the program calculates the stop time). For example:

STOP DATE/TIME: FEB 27,2000@2200 // 1 Dose limit FEB 26,2000 10:00

4.2.5.2. Piggyback-Type Order Entry

A piggyback is a small volume parenteral solution used for intermittent infusion. It is usually composed of any number of additives, including zero, and one solution. The piggyback is given on a schedule (e.g., Q6H). Once the medication flows in, the piggyback is removed, and another is not hung until the administration schedule calls for it.

The default answer for the "START DATE/TIME:" prompt is the Expected First Dose from CPRS when a duration is received. If no duration is received, the default answer is the NEXT or CLOSEST delivery time, or the order's login date/time, depending on the DEFAULT START DATE CALCULATION field in the INPATIENT WARD PARAMETERS file.

For the "STOP DATE/TIME:" prompt, the default answer is derived from the CPRS Expected First Dose plus the duration, if the duration is available.

When the duration is not received from CPRS, the default Stop Date shown is the least of the PB'S GOOD FOR HOW MANY DAYS site parameter or the NUMBER OF DAYS FOR IV ORDER field (found in the IV ADDITIVES file) for all additives in this order. The Stop Time is determined by the STOP TIME FOR ORDER site parameter. The pharmacist can choose to take the default answer for the Start and Stop Date/Times, or change it. For Inpatient Medication Orders for Outpatients, an additional parameter is also considered: NUMBER OF DAYS UNTIL STOP from the CLINIC DEFINITION file.

Note: At the "Start Date/Time:" prompt, a future date/time can be entered. The user will not be prompted for label actions at the end of order entry until that Start Date/Time has been reached. The order will appear, however, on all reports.

At the "Stop Date/Time:" prompt, a dose limit can be entered (i.e., if the user only wants four bags on the piggyback order being entered, enter a 4 at the stop time) and the program calculates the stop date/time. For example:

STOP DATE/TIME: MARCH 12,2000@2200 // 4 Dose limit MAR 6,2000 03:00

4.2.5.3. Hyperal-Type Order Entry

Hyperalimentation (hyperal) is long-term feeding of a protein-carbohydrate solution. Electrolytes, fats, trace elements, and vitamins may be added. Since this solution generally provides all necessary nutrients, it is commonly referred to as Total Parenteral Nutrition (TPN). A hyperal is usually composed of many additives in two or more solutions (the hyperal must contain at least 1 solution). When the label prints, it shows the individual electrolytes that are contained in the additives that make up the hyperal order.

The default displayed for the "START DATE/TIME:" prompt is the Expected First Dose from CPRS when a duration is received. If no duration is received, the default answer is the NEXT or CLOSEST delivery time, or the order's login date/time, depending on the DEFAULT START DATE CALCULATION field in the INPATIENT WARD PARAMETERS file.

For the "STOP DATE/TIME:" prompt, the default answer is derived from the CPRS Expected First Dose plus the duration, if the duration is available.

When the duration is not received from CPRS, the default Stop Date shown is the least of the HYPERAL'S GOOD FOR HOW MANY DAYS site parameter or the NUMBER OF DAYS FOR IV ORDER field (found in the IV ADDITIVES file) for all additives in this order. The Stop Time is determined by the STOP TIME FOR ORDER site parameter. The pharmacist can choose to take the default answer for the Start and Stop Date/Times, or change it. For Inpatient Medication Orders for Outpatients, an additional parameter is also considered: NUMBER OF DAYS UNTIL STOP from the CLINIC DEFINITION file.



Note: At the "Start Date/Time:" prompt, a future date/time can be entered. The user will not be prompted for label actions at the end of order entry until that Start Date/Time has been reached. The order will appear, however, on all reports.

At the "Stop Date/Time:" prompt, a dose limit can be entered (i.e., if the user only wants one bottle on the hyperal order being entered, enter a 1 at the stop time) and the program will calculate the stop time. For example:

STOP DATE/TIME: FEB 27,1992@2200 // 1 Dose limit FEB 26,1992 10:00

If the pharmacist enters additive quick codes, they will be handled like they are for an Admixture order.

4.2.5.4. Syringe-Type Order Entry

Once the pharmacist selects the syringe-type order, the system will prompt if the syringe is intermittent. If a syringe is continuous (not intermittent), the user will follow the same order

entry procedure as in entering a hyperal or admixture order. If the syringe is intermittent, the user will follow the same order entry procedure as a piggyback order.

On all syringe orders, a separate volume prompt appears during order entry to allow any necessary volume changes to the solution (if any) for the order. The pharmacist should use caution during order entry of syringe types to ensure that the total volume for the syringe additive and solution is not greater than the total syringe volume. There is no "BOTTLE" prompt as in other order entry types, and a separate "SYRINGE SIZE" prompt appears during order entry to allow the user to enter the syringe size for the order. All syringe sizes are printed on the labels.

If the pharmacist uses additive quick codes for an intermittent syringe order, they will be handled like they are for piggyback orders. If quick codes are used for a continuous syringe order, they will be handled like they are for admixture orders.

4.2.5.5. Chemotherapy-Type Order Entry

Chemotherapy is the treatment and prevention of cancer with chemical agents. A chemotherapy IV order can be one of three types: admixture, piggyback, or syringe. Once the pharmacist selects chemotherapy as the type of order, the system will prompt the user to further identify the order as admixture, piggyback, or syringe. Once the type is established, the prompts are the same as the examples for regular admixture, piggyback, and syringe. All chemotherapy orders have warnings on the labels.

4.2.6. Profile (IV) [PSJI PROFILE]

The *Profile (IV)* [PSJI PROFILE] option shows all IV medications a patient has received during his most recent episode of care. The pharmacist is allowed to view all information on file for any or all orders in the profile. Unlike the *Patient Profile (Unit Dose)* option, this option does not allow the user to print a report. To print a report, the *Patient Profile Report (IV)* option under the *Reports (IV)* option must be used.

The *Profile (IV)* [PSJI PROFILE] option allows for viewing a list of clinic orders. New clinic orders cannot be created. Clinic orders are displayed separately from non-clinic orders.

After selecting the patient for whom a profile view is needed, the length of the profile is chosen. The user may choose to view a long or short profile or, if the user decides not to view a profile for the chosen patient, "**NO Profile**" can be selected. When "**NO Profile**" is chosen, the system will return to the "Select PATIENT:" prompt and the user may choose a new patient.

Each profile includes:

- Patient Name
- Ward Location
- Patient Identification Number (PID)
- Room-Bed Location

- Date of Birth
- Sex of Patient
- Admission Date
- Admitting Diagnosis

- Height & date/time of measurement
- Weight & date/time of measurement
- Verified Drug Allergies and Adverse Reactions

The patient's orders are displayed depending on the type of profile chosen. The long profile shows all orders, including discontinued and expired orders. Orders are sorted first by status, with active orders listed first, followed by pending and non-active orders. Within each status, orders are displayed in order of entry, with the most recent order first. Please see the Inpatient Profile section for more discussion on possible statuses and sample displays.

The information is displayed for each order under the following column headings:

- **Number -** The user can choose a number at the left of the screen to view detailed information about the orders, or to look at the activity log.
- **Additive -** The data listed under Additive includes strength of additive, type and volume of solution, and infusion rate or schedule.
- Last fill The number of labels printed and the date and time of the last one printed.
- **Type of order -** Type will be **A** for admixture, **P** for piggyback, **H** for hyperal, **C** for chemotherapy, or **S** for syringe.
- **Start and stop dates -** The start and stop dates for this specific order.
- Status of the order (Column marked Stat) A for active, P for pending, E for expired, D for order discontinued, O for on call, and H for hold.

After the patient profile is displayed, the user can choose one or more order numbers (e.g., 1, 3, 5) for a detailed view of the order(s) or, **Enter>** can be pressed when a order view is not needed.

The detailed view of the order presents all available data pertaining to the order. This includes patient identification and location, status of the order, additive(s) with strength, solution(s), infusion rate, medication route, the schedule, administration times, remarks, and other print information. Other information includes type of order, IV room, start and stop date and time, entry date and time (when order was entered into the system), last fill (date and time when last label was printed), and quantity (the number of labels printed). The entry by field of the user placing the order, provider, provider comments, and the number of cumulative doses is also included.

After the detailed view is displayed, the user may select the activity log, label log, or both for the order. The activity log provides a trace of every action taken on an order since the original entry. The activity log contains a log number, the date and time of the activity, the reason of activity (i.e., edit, renew, place on call, or discontinue an order), and the user entering the activity. The reason for activity comment allows the user to explain why the activity was necessary. Also, the system will display the field(s) that was affected, the original data contained in that field, and what it was changed to as a result of the activity.

The label log contains a log number, date/time the label is printed, action on the order, user, number of labels printed, track (possible entries are individual, scheduled, suspended, order action labels, or other), and count (which indicates whether the label was counted for that particular day).

Before the Patient Information screen displays, if the patient selected has no allergy assessment on file, the following prompt displays to the pharmacist/user:

"NO ALLERGY ASSESSMENT exists for this patient! Would you like to enter one now?"

- If the pharmacist/user enters 'YES,' he/she is prompted to enter the allergy information.
- If the pharmacist/user enters 'NO,' a pharmacist intervention is created, with a type of 'NO ALLERGY ASSESSMENT.' The pharmacist/user is then prompted for Provider and Recommendation information.



Note: If the selected patient is Sensitive, Discharged, both Sensitive and Discharged, or Deceased, there are variations in the process and in the prompts that display to the pharmacist/user.

Example: Pharmacist Answers 'Yes' and Enters Allergy Information

Example: Pharmacist Answers 'No' and Intervention is Created

```
Select PATIENT: PSJPATIENT1, ONE

NO ALLERGY ASSESSMENT exists for this patient!

Would you like to enter one now? No// N (No)

Now creating Pharmacy Intervention

PROVIDER:
```

Example: Profile Report

```
Select IV Menu Option: Profile (IV)
                                    000-00-0001 08/18/20 1 EAST
Select PATIENT: PSJPATIENT1, ONE
Patient Information
                         Mar 20, 2001@16:50:50
Ward: 1 EAST
                                                      Page: 1 of 1
PSJPATIENT1,ONE Ward: 1 EAST
PID: 000-00-0001 Room-Bed: B-12
DOB: 08/18/20 (80)
                                            Ht(cm): _____ (___
Wt(kg): _____ (___
                                Wt(kg). _____ \___
Admitted: 05/03/00
  Sex: MALE
   Dx: TESTING
                                    Last transferred: ******
Allergies/Reactions: No Allergy Assessment
Remote:
Adverse Reactions:
Inpatient Narrative:
Outpatient Narrative:
        Enter ?? for more actions
Enter ?? for more actions
PU Patient Record Update NO New Order Entry
DA Detailed Allergy/ADR List IN Intervention Menu
Select Action: View Profile// <Enter> View Profile
SHORT, LONG, or NO Profile? SHORT// <Enter> SHORT
                                                 Page: 1 of 1
IV Profile
                         Mar 20, 2001@16:51:28
                           Mard: 1 EAST
Ward: R-12 Ht(cm): ____(___
PSJPATIENT1,ONE
  PID: 000-00-0001 Room-Bed: B-12
DOB: 08/18/20 (80)
                                            Wt(kg): ____(__
                                           Admitted: 05/03/00
  Sex: MALE
   Dx: TESTING
                                     Last transferred: ******
 CrCL: <Not Found>
                                           BSA (m2): _
# Additive
                              Last fill Type Start Stop Stat
----- A c t i v e ------
1 MVI 100 ML MAR 19 14:57 #2 P 03/19 03/20 A
 in 0.9% SODIUM CHLORIDE 1000 ML Q8H
  -----Pending ------
2 FLUOROURACIL INJ,SOLN ** N/P ** #0
                                                   **** ***** P
   Give: 100MG/2ML PO QDAILY
                              ** N/P ** #0 P ****
3 TIMOLOL SOLN, OPH
    Give: IV Q12H
Enter ?? for more actions
PI Patient Information SO Select Order
PU Patient Record Update NO (New Order Er
                                  NO (New Order Entry)
Select Action: Quit// 1
DOB: 08/18/20 (80)
                                              Wt(kg): _____
```

```
*(1) Additives:
                              Order number: 64
                                                    Type: PIGGYBACK
       MVI 10 ML
 (2) Solutions:
     0.9% SODIUM CHLORIDE 1000 ML
           Duration: *(4) Start: 03/19/01 11:30
 (3) Infusion Rate: INFUSE OVER 8 HOURS.
*(5) Med Route: IVPB *(6) Stop: 03/20/01 24:00
*(7) Schedule: QID Last Fill: 03/19/01 14:57
(8) Admin Times: 09-13-17-21 Quantity: 2
*(9) Provider: PSJPROVIDER,ONE [es] Cum. Doses: 9
*(10)Orderable Item: MULTIVITAMING INT
 Instructions:
(11) Other Print: TESTING
+ Select either "AL" , "LL" or "AL,LL" for both AL View Activity Log LL View Label Log
Select Item(s): Next Screen// AL View Activity Log
ACTIVITY LOG:
# DATE TIME REASON
______
1 MAR 20,2001 16:42:56 EDIT
                                                   PSJPHARMACIST.ONE
   Comment:
         Field: 'OTHER PRINT INFO'
   Changed from: ''
             To: 'TESTING'
Enter RETURN to continue or '^' to exit:
```

4.2.7. Inpatient Profile [PSJ PR]

The *Inpatient Profile* option allows the user to view the Unit Dose and IV orders of a patient simultaneously. The user can conduct the Inpatient Profile search by ward group, ward, or patient. If the selection to sort is by ward, the administration teams may be specified. The default for the administration team is ALL and multiple teams may be entered. If selecting by ward or ward group, the profile may be sorted by patient name or room-bed. To print Outpatients, the user should select the ward group ^OTHER or print by Patient.

When the user accesses this option from the Unit Dose Medications module for the first time within a session, a prompt is displayed to select the IV room. When only one active IV room exists, it will be selected automatically. The user is then given the label and report devices defined for the IV room chosen. If no devices have been defined, the user will be given the opportunity to choose them. If this option is exited and then re-entered within the same session, the current label and report devices are shown.

In the following description, viewing a profile by patient is discussed; however, ward and ward group are handled similarly. The orders on the profile are sorted first by status (ACTIVE, NON-VERIFIED, NON-VERIFIED COMPLEX, PENDING RENEWALS, PENDING COMPLEX, PENDING, RECENTLY DISCONTINUED/EXPIRED) then alphabetically by SCHEDULE TYPE.

The HOURS OF RECENTLY DC/EXPIRED field (#7) has been created in the INPATIENT WARD PARAMETERS file (#59.6). The Inpatient Medications profiles will display the recently discontinued/expired orders that fall within the number of hours specified in this field. The value defined in this field will take precedence over the Inpatient System parameter. The inpatient

ward parameter allows for a minimum value of one (1) hour and a maximum value of one hundred twenty (120) hours. The Inpatient Ward Parameters Edit [PSJ IWP EDIT] option allows the user to edit this new ward parameter. If this parameter is not set the software will use the value in the HOURS OF RECENTLY DC/EXPIRED field (#26.8) in the PHARMACY SYSTEM file (#59.7). If neither parameter is set the software will default to twenty-four (24) hours.

The HOURS OF RECENTLY DC/EXPIRED field (#26.8) has been created in the PHARMACY SYSTEM file (#59.7). The Inpatient Medications profiles will display the recently discontinued/expired orders that fall within the number of hours specified in this field. This parameter allows for a minimum value of one (1) hour and a maximum value of one hundred twenty (120) hours. The Systems Parameters Edit [PSJ SYS EDIT] option includes the ability for a user to edit this inpatient site parameter. If neither parameter is set the software will default to twenty-four (24) hours.

On the medication profile in the status column, the codes and the action they represent are as follows:

Order Status: The current status of the order. These statuses include:

- A Active
- N Non-Verified
- O On Call (IV orders only)
- I Incomplete
- HP Placed on hold by provider through CPRS
- H Placed on hold via backdoor Pharmacy
- E Expired
- DP Discontinued by provider through CPRS
- DE Discontinued due to edit via backdoor Pharmacy (Unit Dose orders only)
- D Discontinued via backdoor Pharmacy (IV & UD); discontinued due to edit via backdoor Pharmacy (IV)

The Status column will also display some additional discontinue type actions performed on the order. The codes and the action they represent are as follows:

- DF Discontinued due to edit by a provider through CPRS
- DD Auto discontinued due to death
- DA Auto discontinued due to patient movements

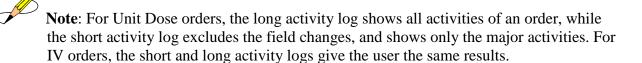
```
Ward: 7AS
PSJPATIENT, ELEVEN
                 Room-Bed:
                                       Ht(cm): ____(_
Wt(kg): ____(_
  PID: 666-00-2921
  DOB: 08/09/54 (56)
  Sex: MALE
                                   Admitted: 06/09/10
  Dx: RESPIRATORY DISTRESS Last transferred: *******
 CrCL: <Not Found>
                                    BSA (m2): _
  -----ACTIVE-----
  1 ->AMIODARONE TAB
                                    C 10/19 11/18 A
     AMIODARONE TAB
Give: 400MG PO TID
  2 CIMETIDINE TAB
                                    C 10/19 11/18 R
      Give: 300MG PO QHS
 -----NON-VERIFIED------
```

```
3 LOVASTATIN TAB
                             C 10/19 11/18 N NF
Give: 20MG PO QPM
    Give: 10MG PO BID
 4 HALOPERIDOL TAB
                             C 10/19 11/18 N
    HALOPERIDOL TAB
                             C 10/19 11/18 N
   Give: 15MG PO QHS
    -----PENDING RENEWALS----
    Give: 300MG PO QHS
5 CIMETIDINE TAB
? **** **** p
 6 PREDNISONE TAB
    Give: 20MG PO QAM
    PREDNISONE TAR
    Give: 10MG PO QOD
   PREDNISONE TAB
    Give: 5MG PO QD
     7 ACETAMINOPHEN TAB
                             ? **** **** P
    ACETAMINOPHEN TAB ? ***** P
Give: 650MG PO Q4H PRN
--- RECENTLY DISCONTINUED/EXPIRED (LAST 120 HOURS) - - - - - -
    Give: 325MG PO QHS
NAPROXEN TAB
8 ASPIRIN TAB, EC
 9 ->NAPROXEN TAB
   Give: 250MG PO BID
```

After the user selects the patient for whom a profile view is needed, the length of profile is chosen. The user can choose to view a long or short profile or, if the user decides not to view a profile for the chosen patient, "**NO Profile**" can be selected. When "**NO Profile**" is chosen, the system will return to the "Select PATIENT:" prompt and the user may choose a new patient.

Once the length of profile is chosen, the user can print the patient profile (by accepting the default or typing **P** at the "SHOW PROFILE only, EXPANDED VIEWS only, or BOTH: Profile//" prompt), an expanded view of the patient profile (by typing **E**), or both (by typing **B**). The expanded view lists the details of each order for the patient. The activity logs of the orders can also be printed when the expanded view or both, the expanded view and profile, are chosen.

The advantage of this option is that by viewing the combined Unit Dose/IV profile of a patient, the user can quickly determine if any corrections or modifications need to be made for existing or future orders based on Unit Dose or IV medications already being received by the patient. Sometimes the pharmacist must revise a prospective order for a patient based on the Unit Dose or IV medications already prescribed for the patient.



Example: Inpatient Profile

```
Select IV Menu Option: IPF Inpatient Profile

Select by WARD GROUP (G), WARD (W), or PATIENT (P): Patient <Enter>

Select PATIENT: PSJPATIENT11,ONE 000-55-34211 08/18/20 1 EAST

Select another PATIENT: <Enter>
```

```
SHORT, LONG, or NO Profile? SHORT// <Enter> SHORT
Show PROFILE only, EXPANDED VIEWS only, or BOTH: PROFILE// EXPANDED VIEWS
Show SHORT, LONG, or NO activity log? NO// LONG
Select PRINT DEVICE: <Enter> NT/Cache virtual TELNET terminal
Inpatient Order Entry

PSJPATIENT11, ONE

PID: 000-55-3421

DOB: 12/02/23 (82)

Sex: MALE

Admitted: 12/11/01
  Dx: Breathing Difficulty. Last transferred: 12/11/01
 CrCL: <Not Found>
                                          BSA (m2):
  ----ACTIVE--
  1 CEFAZOLIN 1 GM
                                           C 06/12 06/22 H
      in 5% DEXTROSE 50 ML Q8H
      CIMETIDINE TAB
        Give: 300MG PO BID
                                          C 06/12 07/12 A
  3 FUROSEMIDE TAB
       FURUSEMIDE TAB
Give: 40MG PO QAM
                                  C 06/01 06/15 HP
       4 CAPTOPRIL TAB
                                          C 06/14 06/28 N
        Give: 25MG PO BID
 -----PENDING RENEWALS-----
                                          ? **** **** P 06/14
  5 HALOPERIDOL TAB
 Give: 5MG PO BID
  6 HEPARIN/DEXTROSE INJ, SOLN
                                          ? **** **** P
        Give: IV
                                          ? **** **** P NF
      LACTULOSE SYRUP
        Give: 10GM/15ML PO BID PRN
 ----- RECENTLY DISCONTINUED/EXPIRED (LAST 24 HOURS) ------
     FOLIC ACID TAB C 06/14 06/16 D Give: 1MG PO OAM
        Give: 1MG PO OAM
  9 GENTAMICIN 80 MG
                                          C 06/12 06/12 D
      in 5% DEXTROSE 100 ML Q8H
 10 ISONIAZID TAB
                                         C 04/03 04/17 DF
       Give: 300MG PO QD
 in 5% DEXTROSE 1000 ML Q8H

12 POTASSIUM CHLORIDE 40 MEQ
in 5% DEXTROSE 250 ML 120 ml/hr

13 PROPRANOLOL TAB
Give: 40MG PO Q6H

14 THIAMINE TAB
                                         C 06/12 06/12 DA
                                         C 06/12 06/12 DD
                                          C 06/15 06/20 DP
                                           C 04/03 04/17 E
        Give: 100MG PO BID
Enter ?? for more actions
PI Patient Information SO Select Order
PU Patient Record Update NO New Order Entry
```

4.3. Order Checks

Order checks (allergy/adverse drug reactions, drug-drug interactions, duplicate therapy, dangerous medications for patient over 64 years of age, glucophage lab results, aminoglycosides ordered, and Clinical Reminder) are performed when a new medication order is placed through Inpatient Medications or when various actions are taken on medication orders through the Inpatient Medications application. This functionality will ensure the user is alerted to possible adverse drug reactions and will reduce the possibility of a medication error.

Note: The check for remote data availability is performed when entering a patient's chart, rather than on each order.

The following actions will initiate an order check:

- Action taken through Inpatient Medications to enter a medication order will initiate order checks (allergy, drug-drug interaction, and duplicate therapy) against existing medication orders.
- Action taken through Inpatient Medications to finish a medication order placed through CPRS will initiate order checks (allergy, drug-drug interaction, and duplicate therapy) against existing medication orders.
- Action taken through IV Menu to finish a medication order placed through CPRS will
 initiate order checks (allergy, drug-drug interaction, and duplicate therapy) against
 existing medication orders.
- Action taken through Inpatient Medications to renew a medication order will initiate order checks (allergy, drug-drug interaction, and duplicate therapy) against existing medication orders.
- Action taken through IV Menu to renew a medication order will initiate order checks (allergy, drug-drug interaction, and duplicate therapy) against existing medication orders.
- Action taken through IV Menu to copy a medication order, thereby creating a new order.

The following are the different items used for the order checks:

- Checks each Dispense Drug within the Unit Dose order for allergy/adverse drug reactions.
- Checks each Dispense Drug within the Unit Dose order against existing orders for drugdrug interaction,, and duplicate therapy.
- Checks each additive within an IV order for drug-drug interaction, and duplicate therapy against solutions or other additives within the order.
- Checks each IV order solution for allergy/adverse reactions.
- Checks each IV order solution for drug-drug interaction against other solutions or additives within the order if they are defined as a PreMix.
- Checks each IV order additive for allergy/adverse reaction.
- Checks each IV order additive for drug-drug interaction, and duplicate therapy against existing orders for the patient.
- Checks each IV order solution for drug-drug interaction against existing orders for the patient.

Override capabilities are provided based on the severity of the order check, if appropriate.

Order Checks will be displayed/processed in the following order:

- System Errors
- Allergy/ADR (local & remote)
- CPRS checks generated backdoor (Aminoglycoside Ordered, Dangerous Meds for Patients >64, and Glucophage Lab Results)
- Clinical Reminder
- Drug Level Errors
- Inpatient Critical Drug Interaction
- Local & Remote Outpatient Critical Drug Interactions
- Inpatient Significant Drug Interactions
- Local & Remote Outpatient Significant Drug Interactions
- Duplicate Therapy –Inpatient, Local & Remote Outpatient

These checks will be performed at the Dispense Drug level. Order checks for IV orders will use Dispense Drugs linked to each additive/solution in the IV order. All pending, non-verified, active and renewed Inpatient orders, active Outpatient orders and active Non-Veterans Affairs (VA) Meds documented in CPRS will be included in the check. In addition, with the release of OR*3*238, order checks will be available using data from the Health Data Repository Historical (HDR-Hx) and the Health Data Repository Interim Messaging Solution (HDR-IMS). This will contain both Outpatient orders from other VAMCs as well as from Department of Defense (DoD) facilities, if available. Any remote Outpatient order that has been expired for 30 days or less will be included in the list of medications to be checked.

There is a slight difference in the display of local Outpatient orders compared with remote Outpatient orders. Below are examples of the two displays:

Example: Local Outpatient Order Display

```
Duplicate Drug in Local Rx:

Rx #: 2608
Drug: ASPIRIN 81MG EC TAB
SIG: TAKE ONE TABLET BY MOUTH EVERY MORNING
QTY: 30 Refills remaining: 11
Provider: PSOPROVIDER,TEN Issued: 03/24/08
Status: Active Last filled on: 03/24/08
Processing Status: Released locally on 3/24/08@08:55:32 (Window)
Days Supply: 30
```

Example: Remote Outpatient Order Display

In the Remote Outpatient Order Display example above, notice the name of the remote location has been added. In addition, the number of refills is not available.

If the order is entered by the Orderable Item only, these checks will be performed at the time the Dispense Drug(s) is specified. The checks performed include:

• Duplicate Therapy - Each First Databank duplicate therapy class is assigned a duplication allowance value. The duplication allowance value indicates how many duplications are considered appropriate before a warning is generated. If the number of duplicate therapy matches (number of drug pairs) exceeds the duplication allowance value, a warning will fire off. In the example below, if the patient is already receiving orders containing a Dispense Drug in the same class as one of the Dispense Drugs in the new order, the orders containing the drug in that class are displayed. Inpatient duplicate orders of this kind are displayed in a numbered list. The user is first asked whether or not to continue the current order. If the user selects to continue the order then the user is prompted with which, if any, numbered Inpatient duplicate orders to discontinue. The user may enter a range of numbers from the numbered list of duplicate orders or bypass the prompt by selecting <Enter> and continue with the order. Entry of orders with duplicate drugs of the same class will be allowed.

Example: Remote Outpatient Order Display

```
Inpatient Order Entry Mar 16, 2011@12:10:42 Page: 1 of 2
BCMA,EIGHTEEN-PATIENT Ward: 7A GEN

PID: 666-33-0018 Room-Bed: Ht(cm): 175.26 (12/15/08)
DOB: 04/07/35 (75) Wt(kg): 100.00 (12/15/08)
Sex: FEMALE Admitted: 01/31/02
                                                          Wt(kg). 100.
Admitted: 01/31/02
    Sex: FEMALE
                                           Last transferred: 06/04/10
     Dx: UPSET
             ---- NON-VERIFIED COMPLEX-----
    1 LITHIUM TAB, SA
             Give: 450MG PO QID
                                                                        C 10/13 10/15 N
                                                                      C 10/13 10/15 N
           LITHIUM TAB, SA
             Give: 10000MG PO Q4H
    2 RILUZOLE TAB
                                                                      C 10/13 10/15 N
           Give: 50MG PO BID
     -----Enter ?? for more actions-----
PI Patient Information SO Select Order
PU Patient Record Update NO New Order Entry
Select Action: Next Screen// no New Order Entry
Select DRUG: sim
      Lookup: DRUG GENERIC NAME

        Lookup:
        DRUG
        GENERIC
        NAME

        1
        SIMETHICONE
        40MG
        CHEW
        TAB
        GA900

        2
        SIMETHICONE
        40MG/0.6ML
        DROPS
        GA900

        3
        SIMETHICONE
        80MG
        CHEW
        TAB
        GA900

        4
        SIMVASTATIN
        10MG
        TAB
        CV350

        5
        SIMVASTATIN
        20MG
        TAB
        CV350

                                                                                N/F
                                                                    GA900
Press <RETURN> to see more, '^' to exit this list, '^^' to exit all lists, OR
CHOOSE 1-5: 5 SIMVASTATIN 20MG TAB CV350
Now doing allergy checks. Please wait...
Now processing Clinical Reminder Order Checks. Please wait ...
Now Processing Enhanced Order Checks! Please wait...
This patient is receiving the following order(s) that have a CRITICAL Drug
```

```
Interaction with SIMVASTATIN 20MG TAB:
INDINAVIR CAP, ORAL
                                  C 03/16 03/17 A
Give: 400MG PO ODAY
Concurrent administration may result in elevated HMG levels, which may
increase the risk of myopathy, including rhabdomyolysis. (1-16)
______
This patient is receiving the following order(s) that have a SIGNIFICANT Drug
Interaction with SIMVASTATIN 20MG TAB:
Local Rx #501932A (ACTIVE) for RISPERIDONE 0.5MG TAB
SIG: TAKE ONE TABLET BY MOUTH TWICE A DAY
Processing Status: Not released locally (Window)
*** REFER TO MONOGRAPH FOR SIGNIFICANT INTERACTION CLINICAL EFFECTS
______
Display Professional Interaction Monograph(s)? NO//
Do you want to Continue with SIMVASTATIN 20MG TAB? NO// y YES
Now creating Pharmacy Intervention
For SIMVASTATIN 20MG TAB
PROVIDER: PSJPROVIDER, ONE
                                 TP
RECOMMENDATION: 8 NO CHANGE
See 'Pharmacy Intervention Menu' if you want to delete this
intervention or for more options.
Would you like to edit this intervention? N// no
______
This patient is already receiving the following INPATIENT and/or OUTPATIENT
order(s) for a drug in the same therapeutic class(es) as SIMVASTATIN 20MG
Local Rx #501820A (ACTIVE) for SIMVASTATIN 10MG TAB
SIG: TAKE ONE TABLET BY MOUTH EVERY EVENING
Processing Status: Not released locally (Window)
Class(es) Involved in Therapeutic Duplication(s): HMGCo-A Reductase
 Inhibitors
Press Return to continue...
Available Dosage(s)
    1.
         2.0MG
     2.
          40MG
     3.
          60MG
Select from list of Available Dosages or Enter Free Text Dose: 2 40MG
You entered 40MG is this correct? Yes//
MED ROUTE: ORAL (BY MOUTH)// PO
SCHEDULE: QPM//
                 2100
SCHEDULE TYPE: CONTINUOUS// CONTINUOUS
ADMIN TIMES: 2100//
SPECIAL INSTRUCTIONS:
START DATE/TIME: MAR 16,2011@12:10// MAR 16,2011@12:10
STOP DATE/TIME: MAR 18,2011@24:00//
                                 MAR 18,2011@24:00
Expected First Dose: MAR 16,2011@21:00
PROVIDER: PHARMACIST, SEVENTEEN//
                                                  Page: 1 of 2
NON-VERIFIED UNIT DOSE Mar 16, 2011@12:10:15
```

```
BCMA, EIGHTEEN-PATIENT
                                 Ward: 7A GEN
  PID: 666-33-0018 Room-Bed: Ht(cm): 175.26 (12/15/08)
DOB: 04/07/35 (75) Wt(kg): 100.00 (12/15/08)
 (1)Orderable Item: SIMVASTATIN TAB
     Instructions:
 (2)Dosage Ordered: 40MG
      Duration:
                                                       (3)Start: 03/16/11 12:10
 (4) Med Route: ORAL (BY MOUTH)
                                                      (5) Stop: 03/18/11 24:00
 (6) Schedule Type: CONTINUOUS
 (8) Schedule: QPM
(9) Admin Times: 2100
(10) Provider: PHARMACIST, SEVENTEEN
 (11) Special Instructions:
 (12) Dispense Drug
                                                      U/D
                                                               Inactive Date
      SIMVASTATIN 20MG TAB
+----Enter ?? for more actions-----
                                      AC ACCEPT
ED Edit
Select Item(s): Next Screen// ac ACCEPT
NATURE OF ORDER: WRITTEN// W
...transcribing this non-verified order....
NON-VERIFIED UNIT DOSE Mar 16, 2011@12:10:24 Page: 1 of 2
BCMA,EIGHTEEN-PATIENT Ward: 7A GEN A
PID: 666-33-0018 Room-Bed: Ht(cm): 175.26 (12/15/08)
DOB: 04/07/35 (75) Wt(kg): 100.00 (12/15/08)
                              Room-Bed: Ht(cm): 1/5.20 (12/15/08) Wt(kg): 100.00 (12/15/08)
*(1)Orderable Item: SIMVASTATIN TAB
    Instructions:
*(2)Dosage Ordered: 40MG
        Duration:
                                                      (3)Start: 03/16/11 12:10
*(4) Med Route: ORAL (BY MOUTH)
                                                     (5) Stop: 03/18/11 24:00
 (6) Schedule Type: CONTINUOUS
*(8) Schedule: QPM
(9) Admin Times: 2100
      Admin Times: 2100
 SIMVASTATIN 20MG TAB
+----Enter ?? for more actions-----
DC Discontinue ED Edit AL Activity Logs
HD (Hold) RN (Renew)
FL Flag VF Verify
Select Item(s): Next Screen// vf Verify
...a few moments, please.....
Pre-Exchange DOSES:
ORDER VERIFIED.
Enter RETURN to continue or '^' to exit:
Select DRUG:
Select IV TYPE:
Inpatient Order Entry Mar 16, 2011@12:10:42 Page: 1 of 2
BCMA,EIGHTEEN-PATIENT Ward: 7A GEN

PID: 666-33-0018 Room-Bed: Ht(cm): 175.26 (12/15/08)

DOB: 04/07/35 (75) Wt(kg): 100.00 (12/15/08)
                                         Admitted: 01/31/02
  Sex: FEMALE
                                    Last transferred: 06/04/10
   Dx: UPSET
 -----ACTIVE------
   1 INDINAVIR CAP, ORAL
                                                  C 03/16 03/17 A
         Give: 400MG PO QDAY
   2 SIMVASTATIN TAB
                                                 C 03/16 03/18 A
      Give: 40MG PO QPM
        ---- NON-VERIFIED COMPLEX----
 3 LITHIUM TAB, SA
                                          C 10/13 10/15 N
```

4.3.1. Allergy Order Checks

This section describes the Allergy Order Check functionality. Allergy order checks appear prior to Clinical Reminder Order Checks.

The following changes have been made to the existing allergy order checks:

1. In Backdoor Pharmacy, the system will require the pharmacist to complete an Intervention if the severity value equals 'Severe' before allowing the pharmacist to continue with the order.

Note: The intervention functionality will be similar to the Critical Drug-Drug Interactions in backdoor pharmacy today.

- 2. For orders with Severity of Mild, Moderate, or Not Entered, the system will continue the same as it does today with the option that allows the pharmacist to enter an intervention at their discretion.
- 3. All allergies are captured and stored with the order, regardless of whether or not an intervention was entered.
- 4. Remote/HDR allergy Signs/Symptoms are now displayed when doing Allergy/ADR Order Checks.
- 5. Modified Allergy/ADR Order Check to display actual Station Name in lieu of Local or Remote terminology.
- 6. For a Severe Allergy the user is required to enter an intervention and their electronic signature.

Note: In order to enter the Severity for an allergy in the Allergy Package it must be entered as (O)bserved and not (H)istorical Allerge/Adverse.

Mild:

```
Now doing allergy checks. Please wait...
A Drug-Allergy Reaction exists for this medication and/or class!
    Prospective Drug: ASPIRIN 81MG EC TAB
     Causative Agent: ASPIRIN (ALBANY - 07/09/15)
 Historical/Observed: OBSERVED
            Severity: MILD
         Ingredients: ASPIRIN
      Signs/Symptoms: ANXIETY, HIVES
   Provider Override Reason: N/A - Order Check Not Evaluated by Provider
Do you want to Intervene? YES// NO
Moderate:
Now doing allergy checks. Please wait...
A Drug-Allergy Reaction exists for this medication and/or class!
    Prospective Drug: MINOXIDIL 2.5MG S.T.
     Causative Agent: MINOXIDIL (ALBANY - 07/29/15)
 Historical/Observed: OBSERVED
           Severity: MODERATE
         Ingredients: MINOXIDIL
      Signs/Symptoms: ANXIETY, ITCHING, WATERING EYES
          Drug Class: CV490 ANTIHYPERTENSIVES,OTHER
   Provider Override Reason: N/A - Order Check Not Evaluated by Provider
Do you want to Intervene? YES// NO
Not Entered:
Now doing allergy checks. Please wait...
A Drug-Allergy Reaction exists for this medication and/or class!
    Prospective Drug: AMIODARONE
     Causative Agent: AMIODARONE (ALBANY - 07/29/15)
 Historical/Observed: OBSERVED
            Severity: Not Entered
         Ingredients: AMIODARONE, IODINE
      Signs/Symptoms: ANXIETY
          Drug Class: CV300 ANTIARRHYTHMICS
   Provider Override Reason: N/A - Order Check Not Evaluated by Provider
Do you want to Intervene? YES// NO
Severe without Intervention:
Now doing allergy checks. Please wait...
A Drug-Allergy Reaction exists for this medication and/or class!
    Prospective Drug: PENICILLIN
     Causative Agent: PENICILLIN (ALBANY - 07/29/15)
```

```
Now doing allergy checks. Please wait...

A Drug-Allergy Reaction exists for this medication and/or class!

Prospective Drug: PENICILLIN
    Causative Agent: PENICILLIN (ALBANY - 07/29/15)

Historical/Observed: OBSERVED
    Severity: SEVERE
    Ingredients: PENICILLIN
    Signs/Symptoms: DIARRHEA, HIVES

Provider Override Reason: N/A - Order Check Not Evaluated by Provider

Do you want to Intervene? YES// NO
```

With a SEVERE reaction, an intervention is required!

Severe with Intervention:

Now doing allergy checks. Please wait...

A Drug-Allergy Reaction exists for this medication and/or class!

Prospective Drug: PENICILLIN

Causative Agent: PENICILLIN (ALBANY - 07/29/15)

Historical/Observed: OBSERVED
Severity: SEVERE
Ingredients: PENICILLIN
Signs/Symptoms: DIARRHEA, HIVES

Provider Override Reason: N/A - Order Check Not Evaluated by Provider

Do you want to Intervene? YES//

Enter your Current Signature Code: SIGNATURE VERIFIED

Now creating Pharmacy Intervention

For PENICILLIN VK 250MG TAB

PROVIDER: INPATIENT-MEDS, PROVIDER PROV

RECOMMENDATION: 1 CHANGE DRUG

See 'Pharmacy Intervention Menu' if you want to delete this intervention or for more options.



Note: "With a severe reaction, an intervention is required"

Historical:

Now doing allergy checks. Please wait...

A Drug-Allergy Reaction exists for this medication and/or class!

Prospective Drug: AMPICILLIN 250MG

Causative Agent: AMPICILLIN (ALBANY - 01/14/16)

Historical/Observed: HISTORICAL
Severity: Not Entered
Ingredients: AMPICILLIN
Signs/Symptoms: DRY MOUTH, HIVES

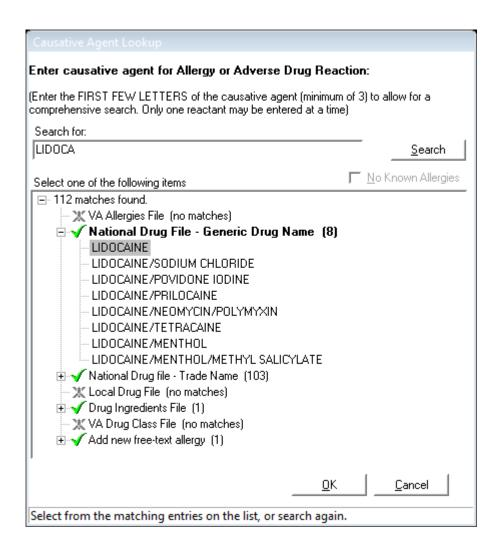
Drug Class: AM111 PENICILLINS, AMINO DERIVATIVES

Provider Override Reason: N/A - Order Check Not Evaluated by Provider

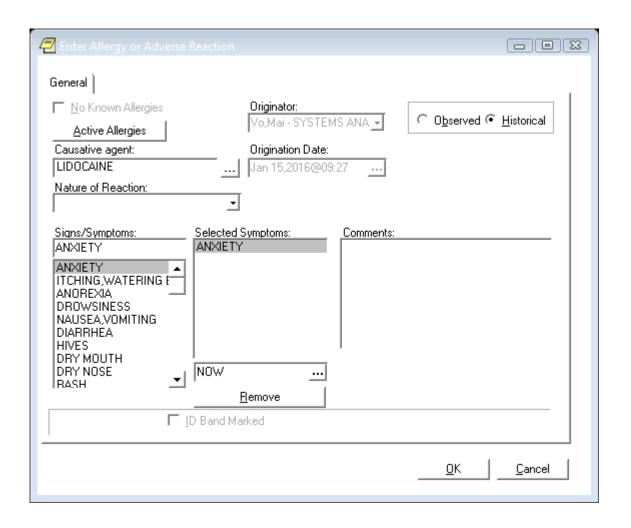
Do you want to Intervene? YES// NO

4.3.1.1. CPRS Allergy Order Entry Process

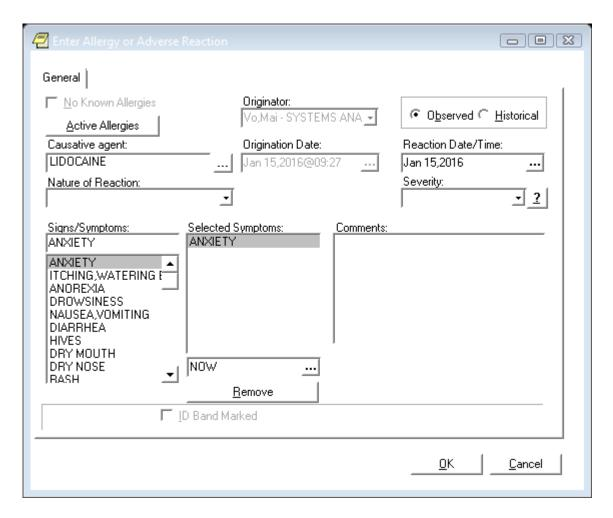
From the Order tab, enter a new allergy using the Allergies Dialog:



Example of Historical Allergy:



Example of Observed Allergy:



4.3.1.2. Inpatient Allergy Order Entry Process

Example of Observed Allergy:

```
Patient Information
                                  Jan 15, 2016@09:50:42
                                                                      Page:
DEF, PATIENT
                                      Ward: GEN MED
   PID: 666-66-6661
                                  Room-Bed:
                                                             Ht(cm):
                                                             Wt(kg):
   DOB: 01/01/62 (54)
   Sex: MALE
                                                        Admitted: 04/\overline{15/15}
                                               Last transferred: ******
    Dx: TESTING
  CrCL: <Not Found>
                                                        BSA (m2):
Allergies - Verified: AMIODARONE, AMIODARONE 200MG (PAR), HEPARIN, INDINAVIR, MINOXIDIL, MORPHINE, PENICILLIN, VANCOMYCIN, ASPIRIN
         Non-Verified:
                Remote:
   Adverse Reactions:
 Inpatient Narrative:
Outpatient Narrative:
           Enter ?? for more actions
PU Patient Record Update
                                             NO New Order Entry
DA Detailed Allergy/ADR List
                                             IN Intervention Menu
VP View Profile
```

```
Detailed ADR List
                              Jan 15, 2016@09:51:07
                                                             Page:
                                                                      1 of
DEF, PATIENT
                                  Ward: GEN MED
  PID: 666-66-6661
                              Room-Bed:
                                                      Ht(cm):
  DOB: 01/01/62 (54)
                                                      Wt(kg):
  Sex: MALE
                                                 Admitted: 04/15/15
   Dx: TESTING
                                         Last transferred: ******
  CrCL: <Not Found>
                                                 BSA (m2):
   Verified
    Drug:
      1 AMIODARONE
      2 AMIODARONE 200MG (PAR)
      3 HEPARIN
      4 INDINAVIR
      5 MINOXIDIL
      6 MORPHINE
      7 PENICILLIN
      8 VANCOMYCIN
     Drug/Food:
       9 ASPIRIN
          Enter ?? for more actions
EA Enter/Edit Allergy/ADR Data
                                        SA
                                             Select Allergy
Select Action: Next Screen// EA
Enter Causative Agent: LIDOC
Checking existing PATIENT ALLERGIES (#120.8) file for matches...
Now checking GMR ALLERGIES (#120.82) file for matches...
Now checking the National Drug File - Generic Names (#50.6)
        LIDOCAINE
        LIDOCAINE/MENTHOL
        LIDOCAINE/MENTHOL/METHYL SALICYLATE
        LIDOCAINE/NEOMYCIN/POLYMYXIN
        LIDOCAINE/POVIDONE IODINE
Press <RETURN> to see more, '^' to exit this list, OR
CHOOSE 1-5: 1
CHOOSE 1-5: 1 LIDOCAINE
  LIDOCAINE OK? Yes//
                           (Yes)
(0)bserved or (H)istorical Allergy/Adverse Reaction: 0 OBSERVED
Select date reaction was OBSERVED (Time Optional): T (JAN 15, 2016)
                                                                        JAN 15,
2016 (JAN 15, 2016)
 Are you adding 'JAN 15, 2016' as
   a new ADVERSE REACTION REPORTING? No// Y (Yes)
No signs/symptoms have been specified. Please add some now.
The following are the top ten most common signs/symptoms:
                                    7. HIVES

    ANXIETY

2. ITCHING, WATERING EYES
                                    8. DRY MOUTH
3. ANOREXIA
                                    9. DRY NOSE
4. DROWSINESS
                                   10. RASH
5. NAUSEA, VOMITING
                                   11. OTHER SIGN/SYMPTOM
6. DIARRHEA
Enter from the list above: 7,10
```

Date(Time Optional) of appearance of Sign/Symptom(s): Jan 15, 2016// (JAN 15, 2 016)

The following is the list of reported signs/symptoms for this reaction:

Signs/Symptoms Date Observed . . . 1 HIVES Jan 15, 2016 Jan 15, 2016 2 RASH

Select Action (A)DD, (D)ELETE OR <RET>:

Choose one of the following:

A - ALLERGY P - PHARMACOLOGICAL U - UNKNOWN

MECHANISM: UNKNOWN// A ALLERGY

COMMENTS:

No existing text Edit? NO//

Complete the observed reaction report? Yes// (Yes)

DATE/TIME OF EVENT: JAN 15,2016//

OBSERVER: VO, MAI// BIRMINHGAM MV SYSTEMS ANALYST ALABAMA

SEVERITY: SE SEVERE

DATE MD NOTIFIED: Jan 15,2016// (JAN 15, 2016)

Complete the FDA data? Yes// N (No)

Currently you have verifier access.

Would you like to verify this Causative Agent now? Yes// (Yes)

CAUSATIVE AGENT: LIDOCAINE TYPE: DRUG INGREDIENTS: LIDOCAINE

VA DRUG CLASSES: CN204 - LOCAL ANESTHETICS, INJECTION

CV300 - ANTIARRHYTHMICS

DE700 - LOCAL ANESTHETICS, TOPICAL GU900 - GENITO-URINARY AGENTS,OTHER NT300 - ANESTHETICS,MUCOSAL

OP700 - ANESTHETICS, TOPICAL OPHTHALMIC PH000 - PHARMACEUTICAL AIDS/REAGENTS

OBS/HIST: OBSERVED

SIGNS/SYMPTOMS: HIVES (Jan 15, 2016)

RASH (Jan 15, 2016)

MECHANISM: ALLERGY

Would you like to edit any of this data? N (No)

PATIENT: DEF, PATIENT CAUSATIVE AGENT: LIDOCAINE INGREDIENTS: LIDÓCAINE VA DRUG CLASSES: ANTIARRHYTHMICS

LOCAL ANESTHETICS, INJ LOCAL ANESTHETICS, TOP ANESTHETICS, MUCOSAL

Enter RETURN to continue or '^' to exit:

ANESTHETICS, TOPICAL O PHARMACEUTICAL AIDS/R

GENITO-URINARY AGENTS

ORIGINATOR: VO, MAI ORIGINATED: Jan 15, 2016@09:52

SIGN OFF: NO OBS/HIST: OBSERVED SEVERITY: SEVERE OBS D/T: Jan 15, 2016

ID BAND MARKED: CHART MARKED:

SIGNS/SYMPTOMS: HIVES (Jan 15, 2016) RASH (Jan 15, 2016)

Change status of this allergy/adverse reaction to verified? Y

Opening Adverse React/Allergy record for review...

Browse Document Jan 15, 2016@09:54:33 Page: 1 of 1

Adverse React/Allergy

DEF,P 666-66-661 GEN MED Adm: 04/15/2015 Dis:

DATE OF NOTE: JAN 15, 2016@09:54:33 ENTRY DATE: JAN 15, 2016@09:54:33

AUTHOR: VO, MAI EXP COSIGNER:

URGENCY: STATUS: UNSIGNED

This patient has had an allergy to LIDOCAINE verified on Jan 15, 2016@09:54:33.

+ Next Screen - Prev Screen ?? More actions

Find Sign/Cosign Link ... Print Copy Encounter Edit

Edit Identify Signers Interdiscipl'ry Note

Make Addendum Delete Quit

Select Action: Quit//

Example of Historical Allergy:

Detailed ADR List	Jan 15, 2	2016@09:51:07	Page:	1 of	2
DEF, PATIENT	Ward	GEN MED		Α	
PID: 666-66-6661	Room-Bed:		Ht(cm):	()
DOB: 01/01/62 (54)			Wt(kg):	()
Sex: MALE		Admi	tted: 04/15/15		
Dx: TESTING		Last transfe	rred: ******		
CrCL: <not found=""></not>		BSA	(m2):	_	
Verified					
Drug:					
1 AMIODARONE					
2 AMIODARONE 200MG (F	PAR)				
3 HEPARIN					
4 INDINAVIR					
5 MINOXIDIL					
6 MORPHINE					
7 PENICILLIN					
8 VANCOMYCIN					
Drug/Food:					
9 ASPIRIN					
+ Enter ?? for more	actions				
EA Enter/Edit Allergy/ADR	Data	SA Select A	llergy		
Select Action: Next Screen/	' EA				

```
Enter Causative Agent: LIDO
Checking existing PATIENT ALLERGIES (#120.8) file for matches...
,PATIENT DEF,PATIENT
                            1-1-62
                                     66666661
                                                 YES
                                                         ACTIVE DUTY
                                                                             INP
ATIENT-MEDS, PROVIDER
                                    LIDOCAINE
  LIDOCAINE
              OK? Yes// N (No)
Now checking GMR ALLERGIES (#120.82) file for matches...
Now checking the National Drug File - Generic Names (#50.6)
        LIDOCAINE
    2
        LIDOCAINE/MENTHOL
        LIDOCAINE/MENTHOL/METHYL SALICYLATE
        LIDOCAINE/NEOMYCIN/POLYMYXIN
                                                                    OBS/
                                                                         TYPE
                                                     VER.
                                                           MECH.
RFACTANT
                                                                   HTST
AMIODARONE
                                                     AUTO ALLERGY
                                                                   OBS
                                                                          DRUG
 (IODINE)
    Reactions: ANXIETY
AMIODARONE 200MG (PAR)
                                                     YFS
                                                          ALLERGY HIST DRUG
 (AMIODARONE, IODINE)
   Reactions: ANXIETY
HEPARIN
                                                     AUTO ALLERGY
                                                                   OBS
                                                                          DRUG
   Reactions: DRY MOUTH, DRY NOSE
INDINAVIR
                                                     AUTO ALLERGY
                                                                   OBS
                                                                          DRUG
 (INDINAVIR SULFATE)
   Reactions: ITCHING, WATERING EYES, ANOREXIA,
              NAUSEA, VOMITING, ANXIETY, DROWSINESS
LIDOCAINE
                                                     YES
                                                         ALLERGY OBS
                                                                          DRUG
   Reactions: HIVES, RASH
    5 LIDOCAINE/POVIDONE IODINE
Press <RETURN> to see more, \ '\ ' to exit this list, OR
CHOOSE 1-5: 3 LIDOCAINE/MENTHOL/METHYL SALICYLATE
  LIDOCAINE/MENTHOL/METHYL SALICYLATE OK? Yes//
                                                     (Yes)
(0)bserved or (H)istorical Allergy/Adverse Reaction: H HISTORICAL
No signs/symptoms have been specified. Please add some now.
The following are the top ten most common signs/symptoms:

    ANXIETY

                                    7. HIVES
                                   8. DRY MOUTH
2. ITCHING, WATERING EYES
ANOREXIA
                                   9. DRY NOSE
4. DROWSINESS
                                  10. RASH
NAUSEA, VOMITING
                                  11. OTHER SIGN/SYMPTOM
6. DIARRHEA
Enter from the list above: 7
Date(Time Optional) of appearance of Sign/Symptom(s):
The following is the list of reported signs/symptoms for this reaction:
```

Signs/Symptoms Date Observed

1 HIVES

Select Action (A)DD, (D)ELETE OR <RET>:

Choose one of the following:

A - ALLERGY

P - PHARMACOLOGICAL

U - UNKNOWN

MECHANISM: UNKNOWN// A ALLERGY

COMMENTS:

No existing text

Edit? NO//

Currently you have verifier access.

Would you like to verify this Causative Agent now? Yes// Y (Yes)

CAUSATIVE AGENT: LIDOCAINE/MENTHOL/METHYL SALICYLATE

TYPE: DRUG

INGREDIENTS: LIDOCAINE

MENTHOL

METHYL SALICYLATE

VA DRUG CLASSES: DE900 - DERMATOLOGICALS, TOPICAL OTHER

OBS/HIST: HISTORICAL

SIGNS/SYMPTOMS: HIVES

MECHANISM: ALLERGY

Would you like to edit any of this data? N (No)

PATIENT: DEF,PATIENT CAUSATIVE AGENT: LIDOCAINE/MENTHOL/MET INGREDIENTS: LIDOCAINE VA DRUG CLASSES: DERMATOLOGICALS,TOPIC

MENTHOL

METHYL SALICYLATE

ORIGINATOR: VO, MAI ORIGINATED: Jan 15, 2016@09:55

SIGN OFF: NO OBS/HIST: HISTORICAL

ID BAND MARKED: CHART MARKED:

Enter RETURN to continue or '^' to exit:

Jan 15, 2016@09:56:46

SIGNS/SYMPTOMS: HIVES

Change status of this allergy/adverse reaction to verified? Y (Yes)

Opening Adverse React/Allergy record for review...

Browse Document Jan 15, 2016@09:56:46 Page: 1 of 1

Adverse React/Allergy

DEF,P 666-66-6661 GEN MED Adm: 04/15/2015 Dis:

DATE OF NOTE: JAN 15, 2016@09:56:45 ENTRY DATE: JAN 15, 2016@09:56:45

AUTHOR: VO, MAI EXP COSIGNER:

URGENCY: STATUS: UNSIGNED

This patient has had an allergy to LIDOCAINE/MENTHOL/METHYL SALICYLATE verified on Jan 15, 2016@09:56:45.

```
+ Next Screen - Prev Screen ?? More actions
Find Sign/Cosign Link ...
Print Copy Encounter Edit
Edit Identify Signers Interdiscipl'ry Note
Make Addendum Delete Quit
Select Action: Quit//
```

4.3.2. Clinical Reminder Order Checks

This section describes the Clinical Reminder Order Checks (CROCs) functionality. Order Checks now include the ability to view Clinical Reminders (prior to the display of Enhanced Drug-Drug interactions). Reminders are used to aid clinicians in performing tasks to fulfill Clinical Practice Guidelines and periodic procedures or education as needed for patients.

Clinical Reminder Order Checks will have a severity of low, medium or high. CROCs with a severity of high require an intervention to be entered. An intervention is optional for a severity of low and medium.

For an IV order if there are multiple drugs that are involved in a CROC one will have to log an intervention for each drug.

Only the CPRS orderable item and drug level CROCs are displayed through the Pharmacy Backdoor.

Example: Clinical Reminder Order Check with severity of Medium.

```
Enter ?? for more actions

PI Patient Information SO Select Order

PU Patient Record Update NO New Order Entry

Select Action: View Profile// NO New Order Entry

Select DRUG: AMLODIPINE
Lookup: GENERIC NAME

AMLODIPINE/BENAZEPRIL 10/40 CAP CV400
...OK? Yes// (Yes)

Now doing allergy checks. Please wait...

Now processing Clinical Reminder Order Checks. Please wait ...
```

```
*** Clinical Reminder Order Check | Severity: MEDIUM ***
   Potentially Teratogenic Medication (FDA Category D or C)
   Concern has been raised about use of this medication during pregnancy.
   1) Pregnancy status should be determined. Discuss use of this medication on the
   context of risks to the mother and child of untreated disease. Potential
   benefits may warrant use of the drug in pregnant women despite risks.
   2) The patient must be provided contraceptive counseling on potential risk vs.
   benefit of taking this medication if she were to become pregnant.
   The 'Teratogenic Medications' Order Check will display for female patients
   between the ages of 12 and 50, except those with a known exclusion criterion
   (e.g., hysterectomy), or those with a documented IUD placement that is more
   recent than a documented IUD removal.
Do you want to Intervene? N// NO
Now Processing Enhanced Order Checks! Please wait...
DOSAGE ORDERED: ONE CAPSULE
You entered ONE CAPSULE is this correct? Yes// YES
UNITS PER DOSE: 1//
MED ROUTE: ORAL// PO
       ORAL
    1
        ORAL (BY MOUTH)
                               PΩ
    3
        ORAL INHALATION
                               ORALINHL
        ORAL INTRADERMAL PERIOSTEAL
                                           ORALID PER
        ORAL INTRAMUSCULAR
                              ORALIM
Press <RETURN> to see more, '^' to exit this list, OR
CHOOSE 1-5: 1 ORAL
                       PO
SCHEDULE: QAM
               0.9
SCHEDULE TYPE: CONTINUOUS// CONTINUOUS
ADMIN TIMES: 09//
SPECIAL INSTRUCTIONS:
 1>
START DATE/TIME: AUG 3,2015@12:27// AUG 3,2015@12:27
STOP DATE/TIME: AUG 17,2015@12:27//
                                    AUG 17,2015@12:27
Expected First Dose: AUG 4,2015@09:00
NON-VERIFIED UNIT DOSE Aug 03, 2015@12:27:35
                                                                     1 of
WILPATNM, LAURA
                                 Ward: OBSERVA
                                                                      Α
  PID: 666-00-0311
                             Room-Bed:
                                                     Ht(cm):
  DOB: 12/06/70 (44)
                                                     Wt(ka):
 (1)Orderable Item: AMLODIPINE/BENAZEPRIL CAP,ORAL
     Instructions:
 (2)Dosage Ordered: ONE CAPSULE
         Duration:
                                                     (3)Start: 08/03/15 12:27
 (4)
        Med Route: ORAL
                                                     (5) Stop: 08/17/15 12:27
 (6) Schedule Type: CONTINUOUS
        Schedule: QAM
 (8)
 (9)
      Admin Times: 09
        Provider: INPATIENT-MEDS, PROVIDER
 (11) Special Instructions:
(12) Dispense Drug
                                                    II/D
                                                               Inactive Date
     AMLODIPINE/BENAZEPRIL 10/40 CAP
         Enter ?? for more actions
ED Edit
                                       AC ACCEPT
Select Item(s): Next Screen// AC ACCEPT
```

...transcribing this non-verified order....

NON-VERIFIED UNIT DOSE	Aug 03, 2015@12:28:02	2 Pa	age: 1 c	of 2
WILPATNM, LAURA	Ward: OBSERVA		A	
PID: 666-00-0311	Room-Bed:	Ht(cm): _	()
DOB: 12/06/70 (44)		Wt(kg): _	()
*(1)Orderable Item: AMLODI	PINE/BENAZEPRIL CAP,ORAL			
Instructions:				
*(2)Dosage Ordered: ONE CA	PSULE			
Duration:		(3)Start:	08/03/15	12:27
*(4) Med Route: ORAL				
		(5) Stop:	08/17/15	12:27
(6) Schedule Type: CONTIN	UOUS			
*(8) Schedule: QAM				
(9) Admin Times: 09				
*(10) Provider: INPATI				
(11) Special Instruction	s:			
(12) Dispense Drug		U/D	Inactive	Date
AMLODIPINE/BENAZEPRI	L 10/40 CAP	1		
+ Enter ?? for mor	e actions			
DC Discontinue	ED Edit	AL Activit	y Logs	
HD (Hold)	RN (Renew)		. 3	
FL Flag	VF Verify			
Select Item(s): Next Scree	n// VF Verify			
a few moments, please				
Pre-Exchange DOSES:				
ORDER VERIFIED.				
Enter RETURN to continue o	r '^' to exit:			



Note: For a Clinical Reminder Order Check with a low or medium severity, the entry of an intervention is optional. For a Clinical Reminder Order Check with a high severity, the user <u>must</u> enter an intervention before continuing.

Example: Clinical Reminder Order Check with severity of High.

Inpatier	nt Order Entry	Aug 03,	2015@12	33:49		Page:	1 of	1
WILPATN	1,LAURA	Ward	d: OBSERV	/A			А	
PID:	666-00-0311	Room-Bed	d:		Ht(cr	n):	()
DOB:	12/06/44 (70)				Wt(kg	g):	()
Sex:	FEMALE			Adı	mitted:	04/25/96		
Dx:	SKLDJFKLSDJF		Last	trans	ferred:	*****		
CrCL:	<not found=""></not>			BS	A (m2):			
1	AMLODIPINE/BENAZEPRIL Give: ONE CAPSULE P	•	L	С	08/03	08/17 A		
2	FOLIC ACID TAB Give: 1MG PO QAM			С	08/03	08/17 A		

```
Enter ?? for more actions
PI Patient Information SO Select Order
PU Patient Record Update NO New Order Entry
Select Action: Quit// NO New Order Entry
```

```
Select DRUG: LOVASTATIN
 Lookup: GENERIC NAME
LOVASTATIN 40MG TAB
                             CV350
        ...OK? Yes// (Yes)
Now doing allergy checks. Please wait...
Now processing Clinical Reminder Order Checks. Please wait ...
______
*** Clinical Reminder Order Check | Severity: HIGH ***
Patient is greater than 64yo and on Statins
This alert will display for patients greater than 64yo and who are taking a
STATIN drug.
Do you want to Continue? Y// ES
Enter your Current Signature Code: SIGNATURE VERIFIED
Now creating Pharmacy Intervention
For LOVASTATIN 40MG TAB
PROVIDER: INPATIENT
    1 INPATIENT-MEDS, NURSE
                                         NURSE
     INPATIENT-MEDS, PHARMACIST

INPATIENT-MEDS, PROVIDER

INPATIENT-MEDS, PROVIDER
                                              ÞТ
                                             PROV
CHOOSE 1-3: 3 INPATIENT-MEDS, PROVIDER
                                                PROV
RECOMMENDATION: CHANGE DRUG
See 'Pharmacy Intervention Menu' if you want to delete this
intervention or for more options.
Press Return to continue...
Would you like to edit this intervention? N// O
Now Processing Enhanced Order Checks! Please wait...
Available Dosage(s)
           40MG
     1.
Select from list of Available Dosages or Enter Free Text Dose: 1 40MG
You entered 40MG is this correct? Yes// YES
MED ROUTE: ORAL// PO
    1 ORAL
                    PO
        ORAL (BY MOUTH) PO
ORAL INHALATION ORALINHL
        ORAL (BY MOUTH)
        ORAL INTRADERMAL PERIOSTEAL
                                           ORALID PER
       ORAL INTRAMUSCULAR ORALIM
     5
Press <RETURN> to see more, '^' to exit this list, OR
CHOOSE 1-5: 1 ORAL
                       PO
SCHEDULE: QPM 21
SCHEDULE TYPE: NOT FOUND// CONTINUOUS
ADMIN TIMES: 21//
SPECIAL INSTRUCTIONS:
 1>
START DATE/TIME: AUG 3,2015@12:37// AUG 3,2015@12:37
STOP DATE/TIME: AUG 17,2015@12:37// AUG 17,2015@12:37
Expected First Dose: AUG 3,2015@21:00
```

```
Aug 03, 2015@12:36:56
                                                    Page:
NON-VERIFIED UNIT DOSE
                             Ward: OBSERVA
WILPATNM.LAURA
  PID: 666-00-0311
                             Room-Bed:
                                                    Ht(cm): _
  DOB: 12/06/44 (70)
                                                    Wt(kg): _
 (1)Orderable Item: LOVASTATIN TAB
     Instructions:
 (2)Dosage Ordered: 40MG
                                                    (3)Start: 08/03/15 12:37
         Duration:
        Med Route: ORAL
                                                    (5) Stop: 08/17/15 12:37
 (6) Schedule Type: CONTINUOUS
 (8)
        Schedule: QPM
      Admin Times: 21
 (9)
 (10) Provider: INPATIENT-MEDS, PROVIDER
 (11) Special Instructions:
(12) Dispense Drug
                                                   U/D
                                                             Inactive Date
     LOVASTATIN 40MG TAB
         Enter ?? for more actions
ED Edit
                                      AC ACCEPT
Select Item(s): Next Screen// AC ACCEPT
NATURE OF ORDER: WRITTEN//
...transcribing this non-verified order....
NON-VERIFIED UNIT DOSE
                           Aug 03, 2015@12:38:12
                            Ward: OBSERVA
WILPATNM, LAURA
  PID: 666-00-0311
                            Room-Bed:
                                                    Ht(cm):
  DOB: 12/06/44 (70)
                                                    Wt(kg): _
*(1)Orderable Item: LOVASTATIN TAB
     Instructions:
*(2)Dosage Ordered: 40MG
                                                    (3)Start: 08/03/15 12:37
         Duration:
        Med Route: ORAL
                                                    (5) Stop: 08/17/15 12:37
(6) Schedule Type: CONTINUOUS
*(8) Schedule: QPM
(9)
      Admin Times: 21
*(10) Provider: INPATIENT-MEDS, PROVIDER [w]
 (11) Special Instructions:
(12) Dispense Drug
                                                   U/D
                                                             Inactive Date
     LOVASTATIN 40MG TAB
        Enter ?? for more actions
DC Discontinue ED Edit
HD (Hold) RN (Renew)
                                                  AL Activity Logs
                    VF Verify
FL Flag
Select Item(s): Next Screen// VF Verify
...a few moments, please.....
Pre-Exchange DOSES:
ORDER VERIFIED.
Enter RETURN to continue or '^' to exit:
```

4.3.3. Clinic Orders

Clinic orders are created via CPRS generally using the Meds Inpatient tab or the IV Fluids tab. Drug orders that have a clinic and an appointment date and time are considered clinic orders. The clinic must be defined with 'ADMINISTER INPATIENT MEDS?' prompt answered YES under the SETUP A CLINIC [SDBUILD] option in the Scheduling package. Defining the clinic in this

manner ensures that an appointment date and time are defined. Orders placed via backdoor inpatient medications are not considered clinic orders.

MOCHA v1.0 Enhancements 1 adds drug interaction and therapeutic duplication order checks for clinic orders to Outpatient Pharmacy. Previously Inpatient Medications package performed order checks on active, pending and non-verified clinic orders. With the MOCHA v1.0 Enhancements 1, Inpatient medications will perform enhanced order checks for recently discontinued and expired inpatient medications clinic orders.

For both packages, the system will display clinic orders in a standard format to differentiate them from Inpatient Medications and Outpatient Pharmacy order checks.

Based on the number of days defined in the IMO DC/EXPIRED DAY LIMIT field (#6) in CLINIC DEFINITION file (#53.46), the enhanced order checks process will only include discontinued and expired drug interactions and/or duplicate therapy orders with a stop date that falls within the range defined. The following are the scenarios that drive which dates will be displayed for the clinic order:

- If there are start/stop dates defined, they are displayed.
- If there are no stop/start dates defined, the 'requested start/stop dates' will be displayed with the word "Requested" prior to the start/stop date header.
- If there are no requested start/stop dates defined, the order date will be displayed and the start/stop date headers will be displayed with "******* for the date.
- If there is either a requested start date or a requested stop date, the available date will be displayed and "*******" will be displayed for the undefined date.

Unit Dose Clinic Order Check example:

```
Now Processing Enhanced Order Checks! Please wait...

This patient is receiving the following order(s) that have a CRITICAL Drug
Interaction with CIMETIDINE 300 MG:

Clinic Order: PHENYTOIN 100MG CAP (DISCONTINUED)
Schedule: Q8H
Dosage: 100MG
Start Date: FEB 27, 2012@13:00
Stop Date: FEB 28, 2012@15:22:27

Concurrent use of cimetidine or ranitidine may result in elevated levels of and toxicity from the hydantoin.Neutropenia and thrombocytopenia have been reported with concurrent cimetidine and phenytoin.
```

IV Clinic Order Check example:

Therapeutic Duplication - IV and Unit Dose clinic order therapeutic duplications display in the same format as drug interactions.

Unit Dose Clinic Order Check example:

```
This patient is already receiving the following INPATIENT and/or OUTPATIENT order(s) for a drug in the same therapeutic class(es):

Drug(s) Ordered:
   POTASSIUM CHLORIDE 30 MEQ

        Clinic Order: POTASSIUM CHLORIDE 10MEQ TAB (PENDING)
        Schedule: BID
        Dosage: 20MEQ

Requested Start Date: NOV 20, 2012@17:00
        Stop Date: **********

Class(es) Involved in Therapeutic Duplication(s): Potassium
```

IV Order Check example:

```
This patient is already receiving the following INPATIENT and/or OUTPATIENT order(s) for a drug in the same therapeutic class(es):

Drug(s) Ordered:
    CEFAZOLIN 1 GM

    Clinic Order: CEFAZOLIN 2 GM (PENDING)
        Solution(s): 5% DEXTROSE 50 ML
        Order Date: NOV 20, 2012@11:01
        Start Date: *******
        Stop Date: ********

    Clinic Order: CEFAZOLIN SOD 1GM INJ (EXPIRED)
        Solution(s): 5% DEXTROSE 50 ML
        Start Date: OCT 24, 2012@16:44
        Stop Date: OCT 25, 2012@24:00

Class(es) Involved in Therapeutic Duplication(s): Beta-Lactams,
        Cephalosporins, Cephalosporins - 1st Generation
```

• **Drug-Allergy Interactions** – If the Dispense Drug selected is identified as having an interaction with one of the patient's allergies, the allergy the drug interacts with will be displayed. Pharmacist Interventions for Drug-Allergy/ADR Interactions are optional.



Note: If the user (who holds the PSJ RPHARM key), is prompted for an intervention and enters 9, which is OTHER, "OTHER FOR RECOMMENDATION" displays. This allows the user to enter unlimited free text as a response to the order check(s).

Example: Remote Allergy/ADR - New Order Entry Backdoor - Both Ingredient and Drug Class Defined

```
Select Action: View Profile// NO New Order Entry

Select DRUG: DILTIAZEM
Lookup: GENERIC NAME

1 DILTIAZEM (INWOOD) 120MG SA CAP CV200
2 DILTIAZEM (INWOOD) 180MG SA CAP CV200
3 DILTIAZEM (INWOOD) 240MG SA CAP CV200
```

```
4 DILTIAZEM (INWOOD) 300MG SA CAP
                                               CV200
    5 DILTIAZEM (INWOOD) 360MG SA CAP
                                               CV200
Press <RETURN> to see more, '^' to exit this list, '^^' to exit all lists, OR
                                                 CV200
CHOOSE 1-5: 1 DILTIAZEM (INWOOD) 120MG SA CAP
A Drug-Allergy Reaction exists for this medication and/or class!
   Prospective Drug: DILTIAZEM 120MG SA CAP
    Causative Agent: DILTIAZEM (ALBANY - 09/13/15)
 Historical/Observed: OBSERVED
          Severity: MODERATE
        Ingredients: DILTIAZEM
     Signs/Symptoms: ITCHING, WATERING EYES, ANOREXIA, NAUSEA, VOMITING,
                    ANXIETY, DROWSINESS, DRY MOUTH, DRY NOSE, RASH,
         Drug Class: CV200 CALCIUM CHANNEL BLOCKERS
   Provider Override Reason: N/A - Order Check Not Evaluated by Provider
Do you want to Intervene NO// YES
Now creating Pharmacy Intervention
For DILTIAZEM (INWOOD) 120MG SA CAP
PROVIDER: PSJPROVIDER, ONE
                                   OP
                                             PROVIDER
RECOMMENDATION: 9 OTHER
OTHER FOR RECOMMENDATION:
 No existing text
 Edit? NO// YES
==[ WRAP ]==[ INSERT ]=====< OTHER FOR RECOMMENDATION >=====[ <PF1>H=Help ]====
Discussed with doctor and okay to administer.
______
```

Note: The "OTHER FOR RECOMMENDATION" text field is best used for the Pharmacist reason for overriding the order check(s). For critical drug-drug and allergy/ADR interactions, this information will display when the OCI 'Hidden Action' is used in Inpatient Medications. It will also be available for the nurse to view in the BCMA Display Order detail report.

CPRS Order Check: Aminoglycoside Ordered

```
Aminoglycoside Ordered
Trigger: Ordering session completion.
Mechanism: For each medication order placed during this ordering session, the CPRS
Expert System requests the pharmacy package to determine if the medication belongs to
the VA Drug Class 'Aminoglycosides'. If so, the patient's most recent BUN results are
used to
calculate the creatinine clearance then OERR is notified and the warning message is
displayed.
[Note: The creatinine clearance value displayed in some order check messages is an
estimate based on adjusted body weight if patient height is > 60 inches. Approved by
the CPRS Clinical Workgroup 8/11/04, it is based on a modified Cockcroft-Gault formula
and was installed with patch OR*3*221.
For more information: <a href="http://www.ascp.com/public/pubs/tcp/1999/jan/cockcroft.shtml">http://www.ascp.com/public/pubs/tcp/1999/jan/cockcroft.shtml</a>
CrCl (male) = (140 - age) \times (adj body weight* in kg)
        * If patient height is not greater than 60 inches, actual body weight is used.
CrCl (female) = 0.85 x CrCl (male)
To calculate adjusted body weight, the following equations are used:
```

```
Ideal body weight (IBW) = 50 kg x (for men) or 45 kg x (for women) + 2.3 x (height in inches - 60)
Adjusted body weight (Adj. BW) if the ratio of actual BW/IBW > 1.3 = (0.3 x (Actual BW - IBW)) + IBW
Adjusted body weight if the ratio of actual BW/IBW is not > 1.3 = IBW or Actual BW (whichever is less)]
Message: Aminoglycoside - est. CrCl: <value calculated from most recent serum creatinine>. (CREAT: <result> BUN: <result>).
Danger Lvl: This order check is exported with a High clinical danger level.
```

• CPRS Order Check: Dangerous Meds for Patients >64

```
DANGEROUS MEDS FOR PT > 64 - Yes
This is based on the BEERS list. This order check only checks for three drugs:
Amitriptyline, Chlorpropamide and Dipyridamole. The workgroup felt that the list of
drugs should be expanded. A request can be sent to CPRS for this.
Trigger: Acceptance of pharmacy orderable items amitriptyline, chlorpropamide or
dipyridamole.
Mechanism: The CPRS Expert System determines if the patient is greater than 64 years
old. It then checks the orderable item of the medication ordered to determine if it
is mapped as a local term to the national term DANGEROUS MEDS FOR PTS > 64.
Message: If the orderable item text contains AMITRIPTYLINE this message is displayed:
   Patient is <age>. Amitriptyline can cause cognitive impairment and loss of
balance in older patients. Consider other antidepressant medications on formulary.
    If the orderable item text contains CHLORPROPAMIDE this message is displayed:
    Patient is <age>. Older patients may experience hypoglycemia with Chlorpropamide
due do its long duration and variable renal secretion. They may also be at increased
risk for Chlorpropamide-induced SIADH.
   If the orderable item text contains DIPYRIDAMOLE this message is displayed:
   Patient is <age>. Older patients can experience adverse reactions at high doses
of Dipyridamole (e.g., headache, dizziness, syncope, GI intolerance.) There is also
questionable efficacy at lower doses.
Danger Lvl: This order check is exported with a High clinical danger level.
```

• CPRS Order Check: Glucophage Lab Results

```
Glucophage-Lab Results Interactions
Trigger: Selection of a Pharmacy orderable item.

Mechanism: The CPRS Expert System checks the pharmacy orderable item's local text
(from the Dispense Drug file [#50]) to determine if it contains "glucophage" or
"metformin". The expert system next searches for a serum creatinine result within the
past x number of days as determined by parameter ORK GLUCOPHAGE CREATININE. If the
patient's creatinine result was greater than 1.5 or does not exist, OE/RR is notified
and the warning message is displayed.

Message: Metformin- no serum creatinine within past <x> days. else:

Metformin - Creatinine results: <creatinine greater than 1.5 w/in past <x> days>
Danger Lvl: This order check is exported with a High clinical danger level.
```

4.3.4. Inpatient Duplicate Therapy Warning

Inpatient orders are checked for therapeutic duplication with drugs within similar therapeutic classes. If orders share similar classes with the order being processed, they will be included in the list within the therapeutic duplication warning.

The user will have the opportunity to discontinue duplicate therapy order(s) after the duplicate therapy warning is displayed as long as at least one of the orders listed is an inpatient order and that order is not being worked on (i.e. copy action taken).

Example: Duplicate Therapy Warning

```
_____
This patient is already receiving the following INPATIENT and/or OUTPATIENT
order(s) for a drug in the same therapeutic class(es) as SIMVASTATIN 40MG
TAB:
GEMFIBROZIL TAB, ORAL
                               C 02/08 05/19 A
Give: 600MG PO BID
GEMFIBROZIL TAB, ORAL
                              C 02/08 05/19 A
Give: 600MG PO BID
Local Rx #504563 (ACTIVE) for FLUVASTATIN NA 20MG CAP
SIG: TAKE ONE CAPSULE BY MOUTH TWICE A DAY
Processing Status: Not released locally (Window)
Class(es) Involved in Therapeutic Duplication(s): HMGCo-A Reductase
 Inhibitors, Antihyperlipidemics
Do you wish to continue with the current order? YES//
```

Example: Duplicate Order Entry Screen

```
Jun 27, 2006@16:08:46 Page:
Unit Dose Order Entry
                                                             1 of
                            Ward: 7B
PSJPATIENT, ONE
  PID: 666-666-1234
                         Room-Bed:
                                              Ht(cm): __
  DOB: --/--/70 (35)
                                               Wt(kg):
                                         Admitted: 03/08/06
  Sex: MALE
                          Last transferred: *******
   Dx: SICK
 CrCL: <Not Found>
                                        BSA (m2): ___
Select DRUG: WARF
 Lookup: GENERIC NAME
    1 WARFARIN (COUMADIN) 5MG INJ
2 WARFARIN (COUMADIN) NA 1MG TAB
                                       BL110
    3 WARFARIN (COUMADIN) NA 5MG TAB
    WARFARIN (COUMADIN) NA 10MG TAB BL110
5 WARFARIN (COUMADIN) NA 2.5MG TAB BL11
                                            BL110
Press <RETURN> to see more, '^' to exit this list, '^^' to exit all lists, OR
                                             BL110
CHOOSE 1-5: 2 WARFARIN (COUMADIN) NA 1MG TAB
Now doing allergy checks. Please wait...
Now processing Clinical Reminder Order Checks. Please wait ...
Now Processing Enhanced Order Checks! Please wait..
______
This patient is already receiving the following INPATIENT and/or OUTPATIENT
order(s) for a drug in the same therapeutic class(es) as WARFARIN (COUMADIN)
NA 1MG TAB:
                                   ? **** **** p
DIPYRIDAMOLE TAB
Give: 50MG PO TID
WARFARIN TAB
                                   2 ***** ***** D
Give: 15.3MG PO QPM
Class(es) Involved in Therapeutic Duplication(s): Oral Anticoagulants,
  Antiplatelet and Antithrombotic Drugs
-----
Do you wish to continue with the current order? YES//
```

4.3.5. Discontinuing Multiple Inpatient Orders

After a duplicate therapy warning is displayed, the user will be presented with the following prompt:

Do you wish to continue with the current order? YES//



Note: The wording of this existing prompt has been slightly modified. Also, the current default of NO has been changed to YES.

If the user takes the default of YES to continue processing the order, the following prompt will be presented if multiple orders are involved in the therapeutic duplication:

Do you wish to DISCONTINUE any of the listed INPATIENT orders? NO// YES



Note: If the user selects the default of NO, the order process continues.

If the user enters YES to the DISCONTINUE prompt, the following prompt is presented to allow selection of orders:

Enter a list or range of numbers to discontinue: (1-N):



Note: N represents the highest numbered duplicate order in the numbered list.

For each order selected, the order will be redisplayed and the user will be asked to confirm with the following prompt:

Enter DC to discontinue the above order or press <RETURN> to continue:

To discontinue the order, the user must enter DC. To continue order processing without discontinuing the order, the user can enter <RETURN> at the prompt. If the user chooses to <RETURN> past the prompt, a message stating 'No action taken!' will be displayed.

Each time a user chooses to discontinue an Inpatient duplicate order(s), the NATURE OF ORDER and Requesting PROVIDER prompts are presented for each order that was selected to be discontinued.

Example: Discontinued Multiple Order

This patient is already receiving the following INPATIENT and/or OUTPATIENT order(s) for a drug in the same therapeutic class(es) as WARFARIN (COUMADIN)

NA 1MG TAB:

DIPYRIDAMOLE TAB

? ***** ***** P

Give: 50MG PO TID

```
2 **** **** b
WARFARIN TAB
Give: 15.3MG PO QPM
Class(es) Involved in Therapeutic Duplication(s): Oral Anticoagulants,
  Antiplatelet and Antithrombotic Drugs
Do you wish to continue with the current order? YES//
Do you wish to DISCONTINUE any of the listed INPATIENT orders? NO// YES
1. DIPYRIDAMOLE TAB
    Give: 50MG PO TID
                                            ? **** **** P
2. WARFARIN TAB
    Give: 15.3MG PO QPM
Enter a list or range of numbers (1-2): 2
                                       ? **** **** P
DIPYRIDAMOLE TAB
Give: 50MG PO TID
Enter DC to discontinue the above order or press <RETURN> to continue: DC
NATURE OF ORDER: WRITTEN//
Requesting PROVIDER: PROVIDER, ONE //
Press Return to continue...
WARFARIN TAB
Give: 15.3MG PO QPM
Enter DC to discontinue the above order or press <RETURN> to continue: DC
NATURE OF ORDER: WRITTEN//
Requesting PROVIDER: PROVIDER, ONE //
```

4.3.5.1. Discontinuing a Single Order

After a duplicate therapy warning is displayed, the user will be presented with the following prompt:

Do you wish to continue with the current order? YES//



Note: The wording of this existing prompt has been slightly modified. Also, the current default of NO has been changed to YES.

If the user takes the default of YES to continue processing the order, and only one inpatient order is involved in the therapeutic duplication, the order will be displayed automatically and the user prompted if they want to discontinue.

```
Do you wish to continue with the current order? YES//

DIPYRIDAMOLE TAB ? ***** ***** P

Give: 50MG PO TID
```



Note: If the user selects the default of NO, the order process continues and a message that 'No action is taken!' is displayed.

If the user enters DC to discontinue the order, the NATURE OF ORDER and Requesting PROVIDER prompts are presented to enter a value.

Example 2: Discontinue Single Order

```
______
This patient is already receiving the following INPATIENT and/or OUTPATIENT
order(s) for a drug in the same therapeutic class(es) as WARFARIN (COUMADIN)
NA 1MG TAB:
DIPYRIDAMOLE TAB
                                2 ***** D
Give: 50MG PO TID
Class(es) Involved in Therapeutic Duplication(s): Antiplatelet and Antithrombotic Drugs
______
Do you wish to continue with the current order? YES//
                                2 ***** **** D
DIPYRIDAMOLE TAB
Give: 50MG PO TID
Enter DC to discontinue the above order or press <RETURN> to continue: DC
NATURE OF ORDER: WRITTEN//
Requesting PROVIDER: PROVIDER, ONE //
```

4.3.6. Allergy/ADR Example Order Checks

Inpatient Medications (Unit Dose and IV) order entry process with check for adverse allergy/ADR reactions: (conditions by which the user will get new order checks)

- Entering a new IV or Unit Dose medication order through pharmacy options
- Finishing a pending IV or Unit Dose medication order
- Renewing an IV or Unit Dose order
- Creating a new Unit Dose order when editing the orderable item (to a new orderable item) through pharmacy options
- When editing the IV additive field (changing existing additive or adding new additive) for an IV order through pharmacy options
- When editing the IV solution field (changing existing solution or adding a new solution)
 for an IV order through pharmacy options This applies only to IV solutions marked as a
 PreMix
- Entering a new Unit Dose medication order through pharmacy options using order sets
- Copying an IV or Unit Dose medication order, thereby creating a new order

Pharmacist Interventions for Allergy/ADR interactions are optional. Only one warning will be displayed for an Allergy/ADR. The Allergy/ADR warning shall display the following information:

- Drug Text 'A Drug-Allergy Reaction exists for this medication and/or class:'
- Drug Name
- Ingredient(s) (Indicate Local and/or Remote sites) if available
- VA Drug Class(es) (Indicate Local and/or Remote sites) if available

More than one ingredient and more than one VA Drug Class may be associated with an Allergy/ADR. After the Allergy/ADR warning is displayed, the system shall prompt the user if they want to intervene. The default for this prompt shall be 'No.' If the user chooses to intervene, the system will proceed with the intervention dialog. If the user chooses not to intervene, the system will proceed with the order entry dialog.

Example: Remote Allergy/ADR - New Order Entry Backdoor - Both Ingredient and Drug Class Defined

```
Select Action: View Profile// NO New Order Entry
Select DRUG: DILTIAZEM
 Lookup: GENERIC NAME
       DILTIAZEM (INWOOD) 120MG SA CAP
    2 DILTIAZEM (INWOOD) 120MG SA CAP
                                              CV200
    3 DILTIAZEM (INWOOD) 240MG SA CAP
                                              CV200
    4 DILTIAZEM (INWOOD) 300MG SA CAP CV200
5 DILTIAZEM (INWOOD) 360MG SA CAP CV200
Press <RETURN> to see more, '^' to exit this list, '^^' to exit all lists, OR
                                                  CV200
CHOOSE 1-5: 1 DILTIAZEM (INWOOD) 120MG SA CAP
A Drug-Allergy Reaction exists for this medication and/or class!
   Prospective Drug: DILTIAZEM 120MG SA CAP
    Causative Agent: DILTIAZEM (ALBANY 05/13/14)
 Historical/Observed: OBSERVED
          Severity: MODERATE
        Ingredients: DILTIAZEM
     Signs/Symptoms: ITCHING, WATERING EYES, ANOREXIA, NAUSEA, VOMITING,
                    ANXIETY, DROWSINESS, DRY MOUTH, DRY NOSE, RASH,
         Drug Class: CV200 CALCIUM CHANNEL BLOCKERS
   Provider Override Reason: N/A - Order Check Not Evaluated by Provider
Do you want to Intervene NO// YES
Now creating Pharmacy Intervention
For DILTIAZEM (INWOOD) 120MG SA CAP
PROVIDER: PSJPROVIDER, ONE
                                   OP PROVIDER
RECOMMENDATION: 9 OTHER
OTHER FOR RECOMMENDATION:
 No existing text
 Edit? NO// YES
==[ WRAP ]==[ INSERT ]=====< OTHER FOR RECOMMENDATION >=====[ <PF1>H=Help ]====
Discussed with doctor and okay to administer.
______
```

Note: The "OTHER FOR RECOMMENDATION" text field is best used for the Pharmacist reason for overriding the order check(s). For critical drug-drug and allergy/ADR interactions, this information will display when the OCI 'Hidden Action' is used in Inpatient Medications. It will also be available for the nurse to view in the BCMA Display Order detail report.

Example: New Order Entry - Backdoor - Local & Remote Allergy/ADR - Ingredients & Drug Class exist

```
Select Unit Dose Medications Option: IOE Inpatient Order Entry
You are signed on under the GLRISC IV ROOM
Current IV LABEL device is: TELNET
Current IV REPORT device is: NULL DEVICE
Select PATIENT:
                  PSJPATIENT, TEN
                                            000-00-0000 02/02/39
              *** Patient Requires a Means Test **
VP View Profile
Allergies - Verified: PENICILLIN, ASPIRIN
       Non-Verified: CODEINE PHOSPHATE 15MG TAB, DIAZEPAM, TETRACYCLINE
             Remote:
Reactions - Verified: SULFAMETHOXAZOLE/TRIMETHOPRIM, VANCOMYCIN
       Non-Verified:
             Remote:
  Adverse Reactions:
Inpatient Narrative: Place All Meds in NS
Outpatient Narrative:
         Enter ?? for more actions
PU Patient Record Update
                                     NO New Order Entry
DA Detailed Allergy/ADR List
                                      IN Intervention Menu
VP View Profile
Select Action: View Profile// NO New Order Entry
Select DRUG: SULFAMET
 Lookup: GENERIC NAME
                                            AM650
SULFAMETHOXAZOLE/TRIMETHOPRIM DS TAB
        ...OK? Yes// (Yes)
Now doing allergy checks. Please wait...
A Drug-Allergy Reaction exists for this medication and/or class!
Prospective Drug: SULFADIAZINE TABLETS 500MG
     Causative Agent: SULFADIAZINE/SULFAMERAZINE/SULFAMETHAZINE (ALBANY - 11/04/02)
 Historical/Observed: HISTORICAL
           Severity: Not Entered
        Ingredients: SULFADIAZINE
     Signs/Symptoms: ITCHING, WATERING EYES, ANOREXIA, NAUSEA, VOMITING,
                     ANXIETY, DROWSINESS,
         Drug Class: AM650 SULFONAMIDE/RELATED ANTIMICROBIALS
      Provider Override Reason: N/A - Order Check Not Evaluated by Provider
Do you want to Intervene? YES// ES
Now creating Pharmacy Intervention
for SULFAMETHOXAZOLE/TRIMETHOPRIM DS TAB
PROVIDER: PSJPROVIDER, ONE
                                         119
```

```
RECOMMENDATION: NO CHANGE

See 'Pharmacy Intervention Menu' if you want to delete this intervention or for more options.

Would you like to edit this intervention? N// O

Now processing Clinical Reminder Order Checks. Please wait ...

Now Processing Enhanced Order Checks! Please wait...

Available Dosage(s)

1. 1 TABLET
2. 2 TABLETS

Select from list of Available Dosages or Enter Free Text Dose: 1 1 TABLET

You entered 1 TABLET is this correct? Yes//
```

Example: New Order Entry Backdoor - IV order - Local Allergy/ADR with Ingredient info only

```
NO New Order Entry
PU Patient Record Update
Select Action: Quit// NO New Order Entry
Select DRUG:
Select IV TYPE: PIGGYBACK.
Select ADDITIVE: VANCOMYCIN
(The units of strength for this additive are in GM)
Strength: 1 1 GM
Select ADDITIVE:
Select SOLUTION: D5250 5% DEXTROSE
                                           250 MT
               *N/F*
 Restriction/Guideline(s) exist. Display? : (N/D/O/B): No// NO
Press Return to continue...
A Drug-Allergy Reaction exists for this medication and/or class!
   Prospective Drug: VANCOMYCIN 1GM VIAL
    Causative Agent: VANCOMYCIN (ALBANY 07/09/15, HINES 08/05/14)
 Historical/Observed: HISTORICAL
           Severity: Not Entered
        Ingredients: VANCOMYCIN
      Signs/Symptoms: HIVES, NAUSEA, VOMITING, DIARRHEA, DRY MOUTH, DRY
                    NOSE, RASH,
         Drug Class: AM900 ANTI-INFECTIVES,OTHE
   Provider Override Reason: N/A - Order Check Not Evaluated by Provider
Do you want to Intervene? YES// NO
INFUSION RATE:
```

Example: Finishing Pending Unit Dose Order - Local Allergy/ADR -Drug Class Only

```
(13) Comments:
Order Checks:
Previous adverse reaction to: (INACTIVE) PENICILLINS: (LOCAL)
Overriding Provider: PSJPROVIDER, ONE
Overriding Reason: TESTING Mar 25, 2008@10:14:15
ORDER NOT VERIFIED
        Enter ?? for more actions
Press Return to continue...
A Drug-Allergy Reaction exists for this medication and/or class!
Prospective Drug: AMOXICILLIN 500MG/CLAV ACID 125MG TABS
    Causative Agent: PENICILLIN (ALBANY 05/19/2012)
Historical/Observed: OBSERVED
           Severity: MILD
     Signs/Symptoms: ITCHING, WATERING EYES, ANOREXIA, NAUSEA, VOMITING,
                     DIARRHEA, DROWSINESS,
         Drug Class: AM110 PENICILLIN-G RELATED PENICILLINS
   Provider Override Reason: OK TO GIVE TO PATIENT PER PROVIDER
Do you want to Intervene? Y// NO
NON-VERIFIED UNIT DOSE
                           Mar 25, 2008@10:14:15
                                                          Page: 1 of 2
PSJPATIENT.TEN
  PID: 000-00-0000
                              Ward: 3AS
                                                                    Α
                             Room-Bed: 300-3
                                                     Ht(cm): 167.64 (06/10/93)
  DOB: 02/02/39 (69)
                                                     Wt(kg): 68.18 (06/10/93)
*(1)Orderable Item: AMOXICILLIN AND CLAVULANIC ACID TAB
     Instructions: 1 TABLET
*(2)Dosage Ordered: 1 TABLET
                                              (3)Start: 03/24/08 22:00
REQUESTED START: 03/24/08 22:00
         Duration:
*(4)
        Med Route: ORAL
                                                     (5) Stop: 04/03/08 22:00
(6) Schedule Type: CONTINUOUS
*(8)
     Schedule: Q8H
Admin Times: 0600-1400-2200
*(10) Provider: PSJPROVIDER,ONE [es]
(11) Special Instructions:
 (12) Dispense Drug
                                                    U/D
                                                              Inactive Date
    AMOXICILLIN 500MG/CLAV ACID 125MG TAB
         Enter ?? for more actions
ED Edit
                                       AC ACCEPT
Select Item(s): Next Screen//
```

Example: Finishing a Pending IV Order - Local Allergy/ADR - Drug Class only

```
PENDING IV (ROUTINE) Mar 24, 2008@22:29:21 Page: 1 of 2
(2) Solutions:
PSJPATIENT, TEN
                                 Ward: 3AS
  PID: 000-00-0000
                                                Ht(cm): 167.64 (06/10/93)
                          Room-Bed: 300-3
  DOB: 02/02/39 (69)
                                                 Wt(kg): 68.18 (06/10/93)
 (1) Additives:
                                                   Type:
                                                Start: ******
                                           (4)
        Duration:
(3) Infusion Rate:
                                         REQUESTED START: 03/24/08 21:00
                                           (6) Stop: ******
*(5) Med Route: IV
                                              Last Fill: ******
*(7)
        Schedule: Q12H
(8) Admin Times: 09-21
(9) Provider: PSJPROVIDER, ONE [es]
                                               Ouantity: 0
*(9)
                                                Cum. Doses:
*(10)Orderable Item: CEFAZOLIN INJ
     Instructions: 1GM/1VIAL of CEFAZOLIN 1GM VI
 (11) Other Print:
```

```
(12) Remarks:
       IV Room: GLRISC
       Entry By: PSJPROVIDER, ONE
                                                    Entry Date: 03/24/08 22:27
        Enter ?? for more actions
DC Discontinue FL Flag
ED
   Edit
                        FN
                              Finish
Select Item(s): Next Screen// FN Finish
COMPLETE THIS ORDER AS IV OR UNIT DOSE? IV//
IV TYPE: PIGGYBACK
Select ADDITIVE:
 1 CEFOX
      - CEF2Q6H -
 2
 3 CEFAZOLIN
Select (1 - 3): 3 CEFAZOLIN
 Restriction/Guideline(s) exist. Display? : (N/D): No//
Press Return to continue...
(The units of strength for this additive are in GM)
Strength: 1 1 GM
Select ADDITIVE:
Select SOLUTION: D5100 5% DEXTROSE
                                          100 MT.
Restriction/Guideline(s) exist. Display? : (N/D/O/B): No//
A Drug-Allergy Reaction exists for this medication and/or class!
Prospective Drug: CEFAZOLIN 1GM IV
    Causative Agent: CEFAZOLIN (ALBANY 10/05/11)
Historical/Observed: HISTORICAL
           Severity: Not Entered
         Ingredients: CEFAZOLIN
      Signs/Symptoms: ITCHING, WATERING EYES, ANOREXIA, NAUSEA, VOMITING,
                     ANXIETY, DROWSINESS,
          Drug Class: AM110 PENICILLIN-G RELATED PENICILLIN, AM115
                     CEPHALOSPORIN 1ST GENERATION,
   Provider Override Reason: OK TO GIVE TO PATIENT PER PROVIDER
Do you want to Intervene? Y// ES
Now creating Pharmacy Intervention
for CEFAZOLIN 1GM VI
            PSJPROVIDER, ONE
PROVIDER:
                                 LBB
                                        119
RECOMMENDATION:
                  NO CHANGE
See 'Pharmacy Intervention Menu' if you want to delete this
intervention or for more options.
Would you like to edit this intervention? N// O
INFUSION RATE:
```

Example: Local & Remote Allergy/ADR - Multi Ingredients, Pending Order

```
PENDING IV (ROUTINE)
                            Mar 24, 2008@22:29:21
                                                          Page:
                                                                  1 of
 (2) Solutions:
PSJPATIENT, TEN
                                   Ward: 3AS
  PID: 000-00-0000
                            Room-Bed: 300-3
                                                   Ht(cm): 167.64 (06/10/93)
  DOB: 02/02/39 (69)
                                                   Wt(kg): 68.18 (06/10/93)
 (1) Additives:
                                                     Type:
                                                   Start: ******
         Duration:
                                            (4)
 (3) Infusion Rate:
                                          REQUESTED START: 03/24/08 21:00
                                                  Stop: ******
*(5)
        Med Route: IV
                                             (6)
```

```
Last Fill: ******
          Schedule: Q12H
(8) Admin Times: 09-21
                                                  Quantity: 0
*(9)
        Provider: PSJPROVIDER, ONE [es]
                                                   Cum. Doses:
*(10)Orderable Item: CEFAZOLIN INJ
      Instructions: 1GM/1VIAL of CEFAZOLIN 1GM VI
 (11) Other Print:
 (12) Remarks:
       IV Room: GLRISC
      Entry By: PSJPROVIDER, ONE
                                                   Entry Date: 03/24/08 22:27
        Enter ?? for more actions
DC Discontinue FL Flag
ED Edit FN Finis
                             Finish
Select Item(s): Next Screen// FN Finish
COMPLETE THIS ORDER AS IV OR UNIT DOSE? IV//
IV TYPE: PIGGYBACK
Select ADDITIVE:
 1 CEFOX
 2
     - CEF2Q6H -
 3 CEFAZOLIN
Select (1 - 3): 3 CEFAZOLIN
 Restriction/Guideline(s) exist. Display? : (N/D): No// NO
Press Return to continue...
(The units of strength for this additive are in GM)
Strength: 1
            1 GM
Select ADDITIVE:
Select SOLUTION: D5100 5% DEXTROSE
                                          100 ML
Restriction/Guideline(s) exist. Display? : (N/D/O/B): No// NO
A Drug-Allergy Reaction exists for this medication and/or class!
Prospective Drug: CEFAZOLIN 1GM VI
     Causative Agent: CEFAZOLIN (ALBANY - 09/01/01, ST LOUIS - 05/16/05)
 Historical/Observed: HISTORICAL
           Severity: Not Entered
        Ingredients: CEFAZOLIN,
     Signs/Symptoms: ITCHING, WATERING EYES, ANOREXIA, NAUSEA, VOMITING,
                     ANXIETY, DROWSINESS,
         Drug Class: AM110 PENICILLIN-G RELATED PENICILLINS, AM115
                     CEPHALOSPORIN 1ST GENERATION ,
   Provider Override Reason: OK TO GIVE TO PATIENT PER PROVIDER.
Do you want to Intervene? Y// ES
Now creating Pharmacy Intervention
for CEFAZOLIN 1GM VI
PROVIDER:
          PSJPROVIDER, ONE
                               LBB 119
RECOMMENDATION: NO CHANGE
See 'Pharmacy Intervention Menu' if you want to delete this
intervention or for more options.
Would you like to edit this intervention? N// O
INFUSION RATE:
```

4.3.7. Sample Drug/Drug Interactions

Example: One Critical Drug Interaction – Backdoor New Order Entry for a Unit Dose Order – No Monograph Display

```
Now Processing Enhanced Order Checks! Please wait...
______
This patient is receiving the following order(s) that have a Drug Interaction with AMIODARONE
200MG TAB:
INDINAVIR CAP
                            C 08/15 08/30 A
Give: 800MG PO Q8H
The concurrent administration of amiodarone with indinavir,(1) nelfinavir,(2) ritonavir,(3)
or tipranavir coadministered with ritonavir(4) may result in increased levels, clinical
effects, and toxicity of amiodarone.
______
Display Professional Interaction Monograph? No// No
Do you want to Continue with AMIODARONE 200MG TAB ? N// n NO
Select DRUG:
Or
Do you want to Continue with AMIODARONE 200MG TAB ? N// YES
Now creating Pharmacy Intervention
for AMIODARONE 200MG TAB
PROVIDER: PSJPROVIDER, ONE
RECOMMENDATION: NO CHANGE
See 'Pharmacy Intervention Menu' if you want to delete this intervention or for more options.
Would you like to edit this intervention ? \mbox{N}//\mbox{ O}
Available Dosage(s)
          400MG
     1.
     2.
          800MG
Select from list of Available Dosages or Enter Free Text Dose:
```

Example: One Significant Drug Interaction – Backdoor New Order Entry for a Unit Dose Order – Display Monograph

This information is generalized and not intended as specific medical advice. Consult your healthcare professional before taking or discontinuing any drug or commencing any course of treatment.

MONOGRAPH TITLE: Anticoagulants/Salicylates

SEVERITY LEVEL: 2-Severe Interaction: Action is required to reduce the risk of severe adverse interaction.

MECHANISM OF ACTION: Multiple processes are involved: 1) Salicylate doses greater than 3 gm daily decrease plasma prothrombin levels. 2) Salicylates may also displace anticoagulants from plasma protein binding sites. 3) Salicylates impair platelet function, resulting in prolonged bleeding time. 4) Salicylates may cause gastrointestinal bleeding due to irritation.

CLINICAL EFFECTS: The concurrent use of anticoagulants and salicylates may result in increased INR values and increase the risk of bleeding.

PREDISPOSING FACTORS: None determined.

PATIENT MANAGEMENT: Avoid concomitant administration of these drugs. If salicylate use is necessary, monitor prothrombin time, bleeding time or INR values closely. When possible, the administration of a non-aspirin salicylate would be preferable.

DISCUSSION: This interaction has been reported between aspirin and warfarin and between aspirin and dicumarol. Diflunisal, sodium salicylate, and topical methyl salicylate have been shown to interact with anticoagulants as well. Based on the proposed mechanisms, other salicylates would be expected to interact with anticoagulants as well. The time of highest risk for a coumarin-type drug interaction is when the precipitant drug is initiated, altered, or discontinued.

REFERENCES:

- 1.Quick AJ, Clesceri L. Influence of acetylsalicylic acid and salicylamide on the coagulation of blood. J Pharmacol Exp Ther 1960;128:95-8.
- 2.Watson RM, Pierson RN, Jr. Effect of anticoagulant therapy upon aspirin-induced gastrointestinal bleeding. Circulation 1961 Sep;24:613-6.
- 3.Barrow MV, Quick DT, Cunningham RW. Salicylate hypoprothrombinemia in rheumatoid arthritis with liver disease. Report of two cases. Arch Intern Med 1967 Nov;120(5):620-4.
- 4.Weiss HJ, Aledort LM, Kochwa S. The effect of salicylates on the hemostatic properties of platelets in man. J Clin Invest 1968 Sep; 47(9):2169-80.
- 5.Udall JA. Drug interference with warfarin therapy. Clin Med 1970 Aug; 77:20-5.
- 6.Fausa O. Salicylate-induced hypoprothrombinemia. A report of four cases. Acta Med Scand 1970 Nov;188(5):403-8.
- 7.Zucker MB, Peterson J. Effect of acetylsalicylic acid, other nonsteroidal anti-inflammatory agents, and dipyridamole on human blood platelets. J Lab Clin Med 1970 Jul;76(1):66-75. 8.O'Reilly RA, Sahud MA, Aggeler PM. Impact of aspirin and chlorthalidone on the pharmacodynamics of oral anticoagulant drugs in man. Ann N Y Acad Sci 1971 Jul 6;179:173-86. 9.Dale J, Myhre E, Loew D. Bleeding during acetylsalicylic acid and anticoagulant therapy in patients with reduced platelet reactivity after aortic valve replacement. Am Heart J 1980 Jun;99(6):746-52.
- 10. Donaldson DR, Sreeharan N, Crow MJ, Rajah SM. Assessment of the interaction of warfarin with aspirin and dipyridamole. Thromb Haemost 1982 Feb 26;47(1):77.
- 11. Chesebro JH, Fuster V, Elveback LR, McGoon DC, Pluth JR, Puga FJ, Wallace RB, Danielson GK, Orszulak TA, Piehler JM, Schaff HV. Trial of combined warfarin plus dipyridamole or aspirin therapy in prosthetic heart valve replacement: danger of aspirin compared with dipyridamole. Am J Cardiol 1983 May 15;51(9):1537-41.
- 12. Chow WH, Cheung KL, Ling HM, See T. Potentiation of warfarin anticoagulation by topical methylsalicylate ointment. J R Soc Med 1989 Aug;82(8):501-2.
- 13. Meade TW, Roderick PJ, Brennan PJ, Wilkes HC, Kelleher CC. Extra-cranial bleeding and other symptoms due to low dose aspirin and low intensity oral anticoagulation. Thromb Haemost 1992 Jul 6:68(1):1-6.

Copyright <2010> First DataBank, Inc.

OR

Do you want to intervene with ASPIRIN 325MG TAB ? $\,$ N// YES

Now creating Pharmacy Intervention for ASPIRIN 325MG TAB

```
PROVIDER: PSJPROVIDER, ONE
RECOMMENDATION: NO CHANGE

See 'Intervention Menu' if you want to delete this intervention or for more options.

Would you like to edit this intervention? N// O

Available Dosage(s)

1. 325MG
2. 650MG

Select from list of Available Dosages or Enter Free Text Dose:
```

Example: One Critical Drug Interaction - Backdoor New Order Entry -IV Order, No Monograph Display

```
Select IV TYPE: PIGGYBACK.
Select ADDITIVE: GENTAMICIN
(The units of strength for this additive are in MG)
Strength: 120 120 MG
Select ADDITIVE:
Select SOLUTION: NS100
    1 NS100 0.9% SODIUM CHLORIDE
                                        100 ML
    2 NS1000 0.9% SODIUM CHLORIDE
                                        1000 ML
CHOOSE 1-2: 1 0.9% SODIUM CHLORIDE
                                       100 MT.
 Restriction/Guideline(s) exist. Display? : (N/O): No// NO
Press Return to continue...
Now doing allergy checks. Please wait...
Now processing Clinical Reminder Order Checks. Please wait ...
Now Processing Enhanced Order Checks! Please wait...
______
This patient is receiving the following order(s) that have a CRITICAL Drug Interaction with
GENTAMICIN 120MG:
FUROSEMIDE TAB
                                   C 06/05 09/03 A
Give: 80MG PO QAM
Rapid onset eighth nerve ototoxicity may be observed with possible severe permanent hearing
loss
______
Display Professional Interaction Monograph? No// No
Do you want to Continue with GENTAMICIN 120MG ? N// Yes
Now creating Pharmacy Intervention
for GENTAMICIN 40MG/ML 2ML VI
PROVIDER: IVPROVIDER, ONE
RECOMMENDATION: NO CHANGE
See 'Pharmacy Intervention Menu' if you want to delete this intervention or for more options.
Would you like to edit this intervention? N// O
INFUSION RATE:
```

Example: One Significant Drug Interaction – Backdoor New Order Entry for an IV Order – Monograph display

```
PU Patient Record Update
                                     NO New Order Entry
Select Action: Quit// NO New Order Entry
Select DRUG:
Select IV TYPE: ADMIXTURE.
Select ADDITIVE:
Select SOLUTION: HEPARI
    1 HEPARIN 25,000 IN
                                  250 ML
       HEPARIN 25000 UNITS/0.45% NACL
                                              250 ML
CHOOSE 1-3: 2 HEPARIN 25000 UNITS/0.45% NACL 250 ML
Now doing allergy checks. Please wait...
Now processing Clinical Reminder Order Checks. Please wait ...
Now Processing Enhanced Order Checks! Please wait...
______
This patient is receiving the following order(s) that have a SIGNIFICANT Drug interaction
with HEPARIN 25000 UNITS/0.45% NACL 250ML:
                                     C 10/22 01/20 A
ASPIRIN TAB.EC
Give: 325MG PO QAM
*** REFER TO MONOGRAPH FOR SIGNIFICANT INTERACTION CLINICAL EFFECTS
______
Display Professional Interaction Monograph? No// Y es
Device: Home// <Home would print to screen, or a specific device could be specified>
Professional Monograph
Drug Interaction with ASPRIRIN and HEPARIN/SODIUM CHLORIDE
This information is generalized and not intended as specific medical advice. Consult your
healthcare professional before taking or discontinuing any drug or commencing any course of
MONOGRAPH TITLE: Heparin/Salicylates
MECHANISM OF ACTION: Additive prolongation of bleeding time.
CLINICAL EFFECTS: Increased risk of bleeding which may extend for several days beyond
discontinuation of salicylates.
PREDISPOSING FACTORS: None determined.
PATIENT MANAGEMENT: Avoid concomitant administration of these drugs. If this combination is
used, monitor hematological status carefully. A non-acetylated salicylate may be used to
avoid antiplatelet activity.
DISCUSSION: This interaction is likely to occur.
REFERENCES:1. Weiss HJ, Aledort LM, Kochwa S. The effect of salicylates on the hemostatic
properties of platelets in man. J Clin Invest 1968 Sep; 47(9):2169-80.2.Zucker MB, Peterson
J. Effect of acetylsalicylic acid, other nonsteroidal anti-inflammatory agents, and
dipyridamole on human blood platelets. J Lab Clin Med 1970 Jul;76(1):66-75.3.Niklasson PM,
Blomback M, Lundbergh P, Strandell T. Thrombocytopenia and bleeding complications in severe
cases of meningococcal infection treated with heparin, dextran 70 and chlorpromazine. Scand J
Infect Dis 1972; 4(3):183-91.4. Schondorf TH, Hey D. Combined administration of low dose
```

heparin and aspirin as prophylaxis of deep vein thrombosis after hip joint surgery. Haemostasis 1976;5(4):250-7.5.Rubenstein JJ. Letter: Aspirin, heparin and hemorrhage. N Engl J Med 1976 May 13;294(20):1122-3.6.Yett HS, Skillman JJ, Salzman EW. The hazards of aspirin plus heparin. N Engl J Med 1978 May 11;298(19):1092.7. Jick H, Porter J. Drug-induced gastrointestinal bleeding. Report from the Boston Collaborative Drug Surveillance Program, Boston University Medical Center. Lancet 1978 Jul 8;2(8080):87-9.8. Walker AM, Jick H. Predictors of bleeding during heparin therapy. JAMA 1980 Sep 12;244(11):1209-12.9. Heiden D, Rodvien R, Mielke CH. Heparin bleeding, platelet dysfunction, and aspirin. JAMA 1981 Jul 24-31;246(4):330-1.10. Theroux P, Ouimet H, McCans J, Latour JG, Joly P, Levy G, Pelletier E, Juneau M, Stasiak J, deGuise P, et al. Aspirin, heparin, or both to treat acute unstable angina. N Engl J Med 1988 Oct 27;319(17):1105-11. Copyright <2010> First DataBank, Inc. Do you want to Intervene with HEPARIN 25000 UNITS/0.45% NACL 250ML ? N// Yes Now creating Pharmacy Intervention for HEPARIN 25,000UNITS IN 0.45% NACL 250ML PROVIDER: IVPROVIDER RECOMMENDATION: NO CHANGE See 'Pharmacy Intervention Menu' if you want to delete this intervention or for more options. Would you like to edit this intervention? N// O INFUSION RATE:

4.3.8. Sample Therapeutic Order Check Displays

Example: Outpatient Order Displays

This patient is already receiving the following INPATIENT and/or OUTPATIENT order(s) for a drug in the same therapeutic class as NIZATIDINE 150MG CAP: Local Rx #2593 (ACTIVE) for SUCRALFATE 1GM TAB SIG: TAKE ONE TABLET BY MOUTH THREE TIMES A DAY Processing Status: Released locally on 3/4/08@08:55:32 (Window) LOCATION: <VA OR DOD FACILITY> Remote Rx #95438B (ACTIVE) for RANITIDINE 150MG TAB SIG: TAKE ONE TABLET BY MOUTH THREE TIMES A DAY Last Filled On: 11/08/06 Pending Outpatient Drug for FAMOTIDINE 20MG TAB SIG: TAKE ONE TABLET BY MOUTH TWICE A DAY NON - VA Med: CIMETIDINE 300MG TAB (ACTIVE) Dosage: 300MG Schedule: TWICE A DAY Class(es) Involved in Therapeutic Duplication(s): Peptic Ulcer Agents, Histamine-2 Receptor Antagonists (H2 Antagonists)

Example: Inpatient Order Displays IV Additive

```
This patient is already receiving the following INPATIENT and/or OUTPATIENT order(s) for a drug in the same therapeutic class(es):

Drug(s) Ordered:
    CEFAZOLIN 1GM

CEFOXITIN INJ
    C 03/20 04/03 A

Give: 1GM/1VIAL IM Q12H
```

```
PENICILLIN TAB C 03/20 03/27 A
Give: 500MG PO QID

Class(es)Involved in Therapeutic Duplication(s): Beta-Lactams, Cephalosporins
```

Example: Unit Dose

Example: IV Solution Marked as PreMix

```
This patient is already receiving the following INPATIENT and/or OUTPATIENT order(s) for a drug in the same therapeutic class(es):

Drug(s) Ordered:
   PIPERACILIN 3GM IN DEXTROSE 100 ML

AMOXICILLIN/CLAVULANATE TAB
   C 03/21 04/20 A

Give: 1 TABLET PO Q6H

Class(es)Involved in Therapeutic Duplication(s): Beta-Lactams, Penicillins
```

Example: Unit Dose -New order Backdoor - Two Duplicate Therapy Warnings

```
SO Select Order
PI Patient Information
PU Patient Record Update
                                    NO New Order Entry
Select Action: Quit// NO New Order Entry
Select DRUG: NIZAT
 Lookup: GENERIC NAME
NIZATIDINE 150MG CAP
                            GA301
        ...OK? Yes// (Yes)
Now doing allergy checks. Please wait...
Now processing Clinical Reminder Order Checks. Please wait ...
Now Processing Enhanced Order Checks! Please wait...
______
This patient is already receiving the following INPATIENT and/or OUTPATIENT order(s)
for a drug in the same therapeutic class as NIZATIDINE 150MG CAP:
CIMETIDINE TAB
                                     C 03/12 04/11 A
Give: 400MG PO QHS
Local Rx #2593 (ACTIVE) for SUCRALFATE 1GM TAB
SIG: TAKE ONE TABLET BY MOUTH THREE TIMES A DAY
Processing Status: Released locally on 3/4/08@08:55:32 (Window)
LOCATION: <VA OR DOD FACILITY>
Remote Rx #95438B (ACTIVE) for RANITIDINE 150MG TAB
SIG: TAKE ONE TABLET BY MOUTH THREE TIMES A DAY
Last Filled On: 11/08/06
Pending Outpatient Drug for FAMOTIDINE 20MG TAB
```

```
SIG: TAKE ONE TABLET BY MOUTH TWICE A DAY
NON - VA Med: CIMETIDINE 300MG TAB (ACTIVE)
Dosage: 300MG
                      Schedule: TWICE A DAY
Class(es) Involved in Therapeutic Duplication(s): Peptic Ulcer Agents,
  Histamine-2 Receptor Antagonists (H2 Antagonists)
------
Do you wish to continue with the current order? YES//Yes
                                  C 03/12 04/11 A
CIMETIDINE TAB
Give: 400MG PO QHS
Enter DC to discontinue the above order or press <RETURN> to continue: <RETURN>
No action taken!
Available Dosage(s)
     1.
          150MG
          300MG
     2.
```

Example: IV New Order Entry Backdoor

```
Select Action: Next Screen// NO New Order Entry
Select IV TYPE: PIGGYBACK.
Select ADDITIVE: CEFAZOLIN
 Restriction/Guideline(s) exist. Display? : (N/D): No// NO
(The units of strength for this additive are in GM)
Strength: 1 1 GM
Select ADDITIVE:
Select SOLUTION: D5250 5% DEXTROSE
              *N/F*
 Restriction/Guideline(s) exist. Display? : (N/D/O/B): No// NO
Now doing allergy checks. Please wait...
Now processing Clinical Reminder Order Checks. Please wait ...
Now Processing Enhanced Order Checks! Please wait...
______
This patient is already receiving the following INPATIENT and/or OUTPATIENT order(s) for a
drug in the same therapeutic class(es):
Drug(s) Ordered:
 CEFAZOLIN 1GM
CEFOXITIN INJ
                                 C 03/20 04/03 A
Give: 1GM/1VIAL IM Q12H
PENICILLIN TAB
                                   C 03/20 03/27 A
Give: 500MG PO QID
Class(es)Involved in Therapeutic Duplication(s): Beta-Lactams, Cephalosporins
______
CEFOXITIN INT
                                   C 03/20 04/03 A
Give: 1GM/1VIAL IM Q12H
Duplicate Therapy Class(es): Cephalosporins
Do you wish to DISCONTINUE any of the listed INPATIENT orders? NO// Yes
1. CEFOXITIN INJ
                                     C 03/20 04/03 A
Give: 1GM/1VIAL IM Q12H
```

```
2. PENICILLIN TAB
                                           C 03/20 03/27 A
       Give: 500MG PO QID
Select (1-2): 1
                                       C 03/20 04/03 A
CEFOXITIN INJ
Give: 1GM/1VIAL IM Q12H
Enter DC to discontinue the above order or press <RETURN> to continue:DC
NATURE OF ORDER: WRITTEN//
Requesting PROVIDER: PROVIDER, ONE//
REASON FOR ACTIVITY:
INFUSION RATE: OVER 30 MINTUES
MED ROUTE: IV//IVPB IV PIGGYBACK
                                      IVPB
SCHEDULE: Q12H
ADMINISTRATION TIMES: 09-21//
```

4.3.9. Display of Provider Overrides and Pharmacist Interventions

In Inpatient Medications, the first time a field preceded by an asterisk (*) is selected for editing and when renewing an order, if Current Pharmacist Interventions exist for the order, entering Y (Yes) at the prompt, "Order Check Overrides/Interventions exist for this order. Display? (Y/N)? Y//," will display the following information when the fields are populated with data:

- Heading: **Current Pharmacist Interventions for this order**
- Intervention Date/Time
- Provider
- Pharmacist
- Drug,
- Instituted By
- Intervention
- Other For Recommendation
- Originating Package
- Was Provider Contacted

- Provider Contacted
- Recommendation Accepted
- Agree With Provider
- Rx #
- Division
- Financial Cost
- Other For Intervention
- Reason For Intervention
- Action Taken
- Clinical Impact
- Financial Impact

```
increased risk of bleeding. - Monograph Available

Press RETURN to Continue or '^' to Exit:

** Current Pharmacist Interventions for this order **

** Current Pharmacist Interventions for CRITICAL DRUG Interventions for this order **

** Current Pharmacist Interventions for this order
```

Intervention TIME displays to the right of the date (e.g., 01/18/11 09:04)

If Historical Overrides/Interventions exist for an order, entering Y (Yes) at the prompt: "View Historical Overrides/Interventions for this order (Y/N)? Y//," displays the Historical Pharmacist Intervention information:

```
______
     ** Historical Pharmacist Interventions for this order **
______
Intervention Date: 07/12/11 09:14
Provider: PSJPROVIDER, ONE
                                  Pharmacist: PSJPHARMACIST, ONE
Drug: METRONIDAZOLE 250MG TAB
                                  Instituted By: PHARMACY
Intervention: CRITICAL DRUG INTERACTION
Recommendation: OTHER
                                  Originating Package: INPATIENT
Other For Recommendation:
 Testing 9 OTHER
Press RETURN to Continue or '^' to Exit:
______
     ** Historical Provider Overrides for this order **
______
Overriding Provider: PSJPROVIDER, ONE (PROVIDER)
Override Entered By: PSJPROVIDER, ONE (PROVIDER)
 Date/Time Entered: 07/12/11 09:13
   Override Reason: Testing 9 OTHER
 CRITICAL drug-drug interaction: METRONIDAZOLE 250MG TAB and WARFARIN NA
 (GOLDEN STATE) 2MG TAB [ACTIVE] - Concurrent use of anticoagulants with
 metronidazole or tinidazole may result in reduced prothrombin activity and/or
 increased risk of bleeding. - Monograph Available
 CRITICAL drug-drug interaction: METRONIDAZOLE 250MG TAB and WARFARIN(GOLDEN
 ST) 0.5MG(1/2X1MG) TAB [UNRELEASED] - Concurrent use of anticoagulants with
 metronidazole or tinidazole may result in reduced prothrombin activity and/or
 increased risk of bleeding. - Monograph Available
```

Intervention TIME displays to the right of the date (e.g., 01/18/11 09:04. Current Pharmacist Intervention fields and labels also display, when the fields are populated.



Note: In Inpatient Medications, if no Current Pharmacist Interventions exist when editing a field preceded by an asterisk (*),the following displays:

4.3.10. Dosing Order Checks

MOCHA v2.0 implements the first increment of dosage checks and introduces the Maximum Single Dose Check for simple and complex orders for both Outpatient Pharmacy and Inpatient Medications applications. MOCHA v2.0 uses the same interface to First Databank (FDB) as MOCHA v1.0.



Please refer to the **Dosing Order Checks User Manual** for a detailed description of dosing order checks.

4.4. Check Drug Interactions[PSJ CHECK DRUG INTERACTION]

The Check Drug Interaction option allows a user to check for a drug interaction and Therapeutic Duplications between two or more drugs. This option shall be placed on the Unit Dose Medications [PSJU MGR] Menu, and the IV [PSJI MGR] Menu.

Example: Checking for drug interactions

```
Select IV Menu Option: Check Drug Interaction
Drug 1: CIMETIDINE 300MG TAB GA301
       ...OK? Yes// (Yes)
Drug 2: WARFARIN 5MG TAB
 Lookup: GENERIC NAME
WARFARIN 5MG TAB
                     BL110
       ...OK? Yes// (Yes)
Drug 3:
Now Processing Enhanced Order Checks! Please wait...
*** DRUG INTERACTION(S) ***
______
***Critical*** with WARFARIN 5MG TAB and
           CIMETIDINE 300MG TAB
CLINICAL EFFECTS: The pharmacologic effects of warfarin may be
increased resulting in severe bleeding.
______
Press Return to Continue...:
Display Professional Interaction monograph? N// YES
DEVICE: HOME// SSH VIRTUAL TERMINAL Right Margin: 80//
```

Professional Monograph

Drug Interaction with WARFARIN 5MG TAB and CIMETIDINE 300MG TAB

This information is generalized and not intended as specific medical
advice. Consult your healthcare professional before taking or
discontinuing any drug or commencing any course of treatment.

MONOGRAPH TITLE: Anticoagulants/Cimetidine

SEVERITY LEVEL: 2-Severe Interaction: Action is required to reduce the risk of severe adverse interaction.

MECHANISM OF ACTION: Inhibition of warfarin hepatic metabolism. The effect appears to be greater on the less active R-warfarin than on the S-warfarin.

CLINICAL EFFECTS: The pharmacologic effects of warfarin may be increased resulting in severe bleeding.

Press Return to Continue or "^" to Exit:

Professional Monograph

Drug Interaction with WARFARIN 5MG TAB and CIMETIDINE 300MG TAB

PREDISPOSING FACTORS: None determined.

PATIENT MANAGEMENT: Coadministration of cimetidine and warfarin should be avoided. If they are administered concurrently, monitor anticoagulant activity and adjust the dose of warfarin indicated. The H-2 antagonists famotidine and nizatidine are unlikely to interact with warfarin. The time of highest risk for a coumarin-type drug interaction is when the precipitant drug is initiated or discontinued. Contact the prescriber before initiating, altering the dose or discontinuing either drug.

DISCUSSION: The majority of drug interaction reports involving H-2 antagonists and warfarin have occurred with cimetidine. Reports of a possibly significant interaction between ranitidine and warfarin have been equivocal. Famotidine and nizatidine do not appear to affect prothrombin time.

Press Return to Continue or "^" to Exit:

Professional Monograph

Drug Interaction with WARFARIN 5MG TAB and CIMETIDINE 300MG TAB

REFERENCES:

1.Silver BA, Bell WR. Cimetidine potentiation of the hypoprothrombinemic effect of warfarin. Ann Intern Med 1979 Mar; 90(3):348-9.

2.Wallin BA, Jacknowitz A, Raich PC. Cimetidine and effect of warfarin. Ann Intern Med 1979 Jun; 90(6):993.

3.Serlin MJ, Sibeon RG, Breckenridge AM. Lack of effect of ranitidine on warfarin action. Br J Clin Pharmacol 1981 Dec;12(6):791-4.

4.Kerley B, Ali M. Cimetidine potentiation of warfarin action. Can Med Assoc J 1982 Jan 15;126(2):116.

5.Desmond PV, Mashford ML, Harman PJ, Morphett BJ, Breen KJ, Wang YM. Decreased oral warfarin clearance after ranitidine and cimetidine. Clin Pharmacol Ther 1984 Mar; 35(3): 338-41.

6.Toon S, Hopkins KJ, Garstang FM, Rowland M. Comparative effects of ranitidine and cimetidine on the pharmacokinetics and pharmacodynamics of warfarin in man. Eur J Clin Pharmacol 1987;32(2):165-72.

Press Return to Continue or "^" to Exit:

```
Professional Monograph

Drug Interaction with WARFARIN 5MG TAB and CIMETIDINE 300MG TAB

7.Cournot A, Berlin I, Sallord JC, Singlas E. Lack of interaction
between nizatidine and warfarin during chronic administration. J Clin
Pharmacol 1988 Dec;28(12):1120-2.

8.Hussey EK, Dukes GE. Do all histamine2-antagonists cause a warfarin
drug interaction?. DICP 1989 Sep;23(9):675-9.

9.Hunt BA, Sax MJ, Chretien SD, Gray DR, Frank WO, Lalonde RL.
Stereoselective alterations in the pharmacokinetics of warfarin
enantiomers with two cimetidine dose regimens. Pharmacotherapy 1989;
9(3):184.

10.Baciewicz AM, Morgan PJ. Ranitidine-warfarin interaction. Ann
Intern Med 1990 Jan 1;112(1):76-7.

Copyright 2012 First DataBank, Inc.

Enter RETURN to continue or '^' to exit:

Display Professional Interaction monograph? N// O
```

4.5. Pharmacy - Edit Clinic Med Orders Start Date/Time [PSJ ECO]

The *Edit Clinic Med Orders Start Date/Time* [PSJ ECO] option allows the user to change the selected date/range of all active or non-verified clinic orders (Unit Dose, IV, IVP/IVPB) to a new single START DATE/TIME for a patient(s) within a selected clinic. This option provides:

- An action that allows the pharmacist to edit the Start Date/Time of a patient order.
- Patient selection by medication order start date and by Clinic Group, Clinic, or Patient.
- A patient profile display of active or non-verified Clinic medication orders for date/time range selected.
- Automatic retrieval, one patient at a time, based on the type of patient selection, when editing a medication Start Date/Time for one or multiple patient Clinic medication orders. Date/Time edits are confirmed for each patient.
- Actions to view the patient's full order entry profile, details of specific clinic and nonclinic orders.
- Various warnings and message prompts to the user when certain profile or order conditions occur, allowing the user to view, exit, or proceed with the edit process.

The *Edit Clinic Med Orders Start Date/Time* [PSJ ECO] option has changes to reflect the new fields related to medications requiring removal. The user will be directed to go to the <u>Inpatient Order Entry</u> [PSJ OE] option to modify the orders that contain medications requiring removal.

4.5.1. Search Med Orders Date Entry

A search med orders date entry prompt is the first prompt from the *Edit Clinic Med Orders Start Date/Time* [PSJ ECO] menu option.

- The Begin Search Date defaults to "TODAY//" (current date).
- The End Search Date defaults to the entered Begin Search Date. The End Search Date shall not precede the Begin Search Date.

Example: Prompt that End Search Date Shall Not Precede Begin Search Date

```
Begin Search Date: TODAY//06/01 (JUN 01, 2012)

End Search Date: Jun 01, 2012// 05/15 (MAY 15, 2012)

Response must not precede 6/1/2012.

End Search Date: Jun 01, 2012//
```

- Time entry with the date is optional.
- The search results include all active or non-verified clinic orders within the selected date range, not just those with a start date within the range. Current business rules apply for date/time validation entry.

Example: Prompt to Search Begin and End Dates

```
Search for Active and Non-Verified CLINIC Medication Orders
that fall within the date range selected below:

Begin Search Date: TODAY// (default to current date)

End Search Date: (default to the entered Begin Search Date:)
```

4.5.2. Search by Clinic, Clinic Group or Patient

The entry prompt "Search by CLINIC (C), CLINIC GROUP (G), or PATIENT (P):" allows the user to search by clinic, clinic group or patient, with no default, from the *Edit Clinic Med Orders Start Date/Time* [PSJ ECO] menu option.

Example: Prompt to Select Clinic, Clinic Group or Patient

```
Search by CLINIC (C), CLINIC GROUP (G) or PATIENT (P):
```

The appropriate entry prompt "C," "G," or "P" is provided and allows the user to enter a Clinic, Clinic Group or Patient name. Current business rules apply to the entry of clinic name, clinic group or patient name.

Table: Prompt Entry for Clinic, Clinic Group or Patient

Entry Result	System Prompt	User Entry
C	"SELECT CLINIC:"	Clinic name – case inclusive (display clinics
		that are marked allow clinic orders)
G	"SELECT CLINIC GROUP"	Clinic group name
P	"SELECT PATIENT:"	Patient name

The entry prompt, "SELECT CLINIC:" or "SELECT PATIENT:" is repeated allowing the user to select multiple clinics or multiple patients by entering individual names for the search. A blank return stops the search, and the process continues.

4.5.3. Select Patient from Clinic

If the user selects "Clinic," the numbered list of active patients' full names displays in alphabetical order by last name for all active or non-verified clinic orders (Unit Dose, IV, IVP, IVPB) from the med orders date/time range entered.

Example: Display Patient List

```
CLINIC ORDERS - BECKY'S CLINIC

No. PATIENT

1 CPRSPATIENT, ONE (0091)
2 CPRSPATIENT, TWO (5555)
3 CPRSPATIENT, THREE (0038)

Select 1 - 3:
```

If the user selects "Clinic," an entry prompt of "Select N-N:" displays. N-N represents the begin/end number of displayed patients. The user may select one or multiple patients. Current business rules apply to numbered entry list selection.

Example: Prompt to Select Patient

```
Select 1 - 1:
```

4.5.4. View Patient Clinic Order Entry Profile

A Clinic Order Entry Patient profile view of active followed by non-verified orders, is provided, based on the filter selection choices previously made.

Example: Display Clinic Order Entry Patient Profile

```
Clinic Order Entry May 06, 2011@09:46:50
                                                        Page: 1 of
  RSPATIENT,ONE Ward: 3 North
PID: 666-01-0123 Room-Bed: 123-A Ht(cm): _____ (___
DOB: 10/10/58 (52) Wt(kg): _____ (___
CPRSPATIENT, ONE
                                       Last Admitted: 03/28/11
  Sex: MALE
                                          Discharged: 03/28/11
   Dx: SICK
                CLINIC ORDERS: May 10, 2013 to May 12, 2013@23:59
  FLUOROURACIL INJ, SOLN C 05/12 05/17 A Give: IV ONCE
   2 ABACAVIR/LAMIVUDINE TAB C 05/10 05/17 N
        Give: 1 TABLET PO BID
        Enter ?? for more actions
ES Edit Start Date VP View Profile VD View Order Detail CD Change Date Range
Select Action:Quit//
```



Note: If the user selects "by Patient," orders for all clinics for that patient are displayed rather than orders from a single clinic. This is the alternate path re-entry point when selecting by patient.

The following user actions are provided in the Clinic Order Entry Patient profile:

- ES Edit Start Date
- VD View Order Detail
- VP View Profile
- CD Change Date Range
- Ouit

4.5.4.1. ES Edit Start Date

The "ES" (Edit Start Date) action allows the user to select medication orders to edit. The system provides an entry prompt "Select Orders: (N-N):" when ES is entered. (N - N) represents the begin/end number from the displayed number list in the Clinic Order Entry profile. The system proceeds to entry prompt "NEW START DATE/TIME:"

4.5.4.2. VD View Order Detail

The "VD" (View Order Detail) action allows the user to select the medication orders to view. The following attributes are provided:

- View Only
- No Patient Demographics
- Order Details Only
- Allowed Action of QUIT

Example: Display VD View Order Detail

```
Patient: CPRSPATIENT, THREE
                                                     Status: ACTIVE
*(1) Additives:
                           Order number: 1
                                                  Type: ADMIXTURE
      5-FLUOURACIL 11 MG
*(2) Solutions:
     DEXTROSE 20% DEXTROSE TEST 500 ML
         Duration:
                                            *(4)
                                                    Start: 04/12/12 09:39
*(3) Infusion Rate: 11 ml/hr
                                            *(6) Stop: 04/13/12 24:00
*(5) Med Route: IM
*(7)
         Schedule:
                                               Last Fill: 04/12/12 09:44
(8) Admin Times:
                                                 Quantity: 1
        Provider: MACOY, BONES [es]
                                                Cum. Doses: 1
(10) Other Print: (11) Remarks: IV Room: TST ISC ROOM
      Entry By: PROVIDER, ONE
                                                Entry Date: 04/12/12 09:44
Enter RETURN to continue or '^' to exit: Select Action: Quit// Quit
```

4.5.4.3. VP View Profile

The "VP" (View Profile) action allows the user to view the order profile for all medication orders. The following attributes are provided:

- Entire Patient Profile Non-Clinic and Clinic medication orders are displayed.
- This is a display only action.

• The Quit action is allowed.

Medication orders display in the following sequence:

- a. Non-clinic inpatient medication orders display in the usual manner.
- b. Clinic medication orders display by clinic name in alphabetical order as follows:.
 - Pending
 - Non-verified
 - Active
 - Discontinued/expired
- c. Non-active, non-clinic medication orders display at the bottom of the profile list.

Example: Display VP View Profile

```
INPATIENT MEDICATIONS
                                                            03/06/13
10:17
              VAMC: ALBANY (500)
TESTPATNM, PATIENT Ward: IP WARD

PID: 666-00-0195 Room-Bed: * NF * Ht(cm): _____(

DOB: 07/07/67 (45) Wt(kg): _____(

Admitted: 10/31/94
                 Admitted: 10/31/94
Last transferred: 05/07/03
   Dx: SICK
  CrCL: <Not Found>
                                     BSA (m2): ___
Allergies: CEFAZOLIN, PENICILLIN, VALIUM, WARFARIN, ASPIRIN,
         BISMUTH SUBSALICYLATE, EGGS, LACTOSE, MILK, BACON ( FREE TEXT ),
        ICE CREAM, STRAWBERRIES
NV Aller.: CIMETIDINE
  ADR: AMPICILLIN
    -----ACTIVE----
 1 BACLOFEN TAB
                                    R 03/04 03/15 A
       Give: 10MG PO Q4H
 -----NON-VERIFIED-----
       Give: 10 GM IVP Q3D@0900
  2 CEFAMANDOLE INJ
                                    C 02/13 03/17 N
    5-FLUOURACIL 100 MG
                                     C 02/15 03/17 N
      in DEXTROSE 10% 1000 ML 200 ml/hr
 Give: 20MG PO BID
  5 CAPTOPRIL TAB
                                     C ***** ***** P
       Give: 25MG PO BID
  6 FLUOROURACIL INJ, SOLN
       Give: 100MG/2ML IV BID
 Give: 10MG ORALSL Q4H
        Instructions too long. See Order View or BCMA for full
View ORDERS (1-7):
```

4.5.4.4. CD Change Date Range

The "CD" (Change Date Range) action in the Clinic Order Entry view allows the user to change the search date range for the current patient's clinic orders. The user may begin a new search by entering a new Begin Search Date and End Search Date for the current patient and continue with the ECO process. The original date range entry remains unchanged for other patients after completing the CD action for the current patient.

To assist the user in selecting clinics and patients, clinics are displayed alphabetically along with the associated patients, within the selected date range and clinic group. The Clinic Order Entry profile displays after the completion of the patient selection for all the selected clinics.

Example: Clinic and Patient Display

```
Search by CLINIC (C), CLINIC GROUP (G), or PATIENT (P): gROUP

Select CLINIC GROUP: gROUP ONE

CLINIC ORDERS - PATIENT CLINIC

No. PATIENT

1 CPRSPATIENT, ONE (0091)
2 CPRSPATIENT, THREE (0038)
4 CPRSPATIENT, FOUR (0237)

Select 1 - 4: 3

CLINIC ORDERS - CLINIC (45)

No. PATIENT

1 CPRSPATIENT, TWO (5555)
2 CPRSPATIENT, THREE (0038)
Select 1 - 2: 1
```

If the user selects by "Patient," and no active/non-verified orders exist within the entered date range, the message below displays.

Example: No Active/Non-Verified Clinic Orders by Patient Message

```
No ACTIVE AND/OR NON-VERIFIED Clinic Orders found for this patient
```

If the user selects by "Clinic," and no active/non-verified orders exist within the entered date range, the message below displays.

Example: No Active/Non-Verified Clinic Orders by Clinic Message

```
NO ACTIVE AND/OR NON-VERIFIED ORDERS FOR SELECTED CLINIC
```

4.5.4.5. Quit

The entry prompt "Select Action: Quit//" displays on the Clinic Order Entry Patient profile after the Inpatient Medications profile displays for the selected patient(s). The number entered forces the use of the VD action with a "Enter RETURN to continue or '^' to exit:" prompt.

Example: Entering a Number Response to "Select Action: Quit//" Prompt

```
Admin Times: 09-17
Provider: PROVIDER, ONE [s]

Units Units Inactive

Dispense Drugs

U/D Disp'd Ret'd Date

ATENOLOL 100MG TAB

1 0 0

Self Med: NO

Entry By: MCCOY, BONES

Entry Date: 05/31/12 12:28>
Enter RETURN to continue or '^' to exit:
```

4.5.5. Entering a New Start Date/Time

The entry prompt, "NEW START DATE/TIME:," displays allowing the user to enter a new Start Date/Time. After the user enters a new Start Date/Time, a prompt displays giving the user the ability to change the calculated Stop Date/Time.

Example: Prompt Entry for New Start Date/Time

```
NEW START DATE/TIME: 05/16/2011@1100
```

4.5.6. Order Entry View with New Start Date

The Clinic Order Entry view, based on Begin search date and the NEW end date, if greater than the original entered end date of the search, re-displays after the user enters "YES" to the "CHANGE ALL START DATES/TIME TO" prompt.

Example: Display Clinic Order Entry with New Start Date

```
Apr 13, 2012@14:21:31 Page: 1 of 1
                 Wt(kg): _____(___)
 DOB: 09/16/60 (51)
 Sex: MALE
  Dx: FLUID IN LUNGS
     CLINIC ORDERS: Apr 20, 2013 to Apr 21, 2013@23:59
 ---- BECKY'S CLINIC -
 1 DIPHENHYDRAMINE INJ, SOLN
                               C 04/21 04/26 N
     Give: 10MG IM WEEKLY
    ACETAMINOPHEN TAB
                            R 04/20 04/25 N
     Give: 10 MG PO Q4H
          - - - - - - - - - CLINIC (45) - - - - -
 3 RANITIDINE TAB
     Give: 300 MG PO BID-AM
                               C 04/20 04/23 N
----- CLINIC PATTERN 45 -------
                         ? 04/20 04/21 N
 4 HEPARIN 11 ML (1)
    in 5% DEXTROSE 50 ML 100 ml/hr
-----Enter ?? for more actions-----
ES Edit Start Date VD View Order Detail VP View Profile
Select Action:Quit//
```

4.5.7. New Start Date Update Confirmation

After the user answers "YES" to the "Are you sure?" confirmation of the new Start Date/Time change, the prompt "NATURE OF ORDER: SERVICE CORRECTION//" displays for an ACTIVE Clinic Order, with a default of SERVICE CORRECTION.

Example: Nature of Order Prompt

```
NATURE OF ORDER: SERVICE CORRECTION//
```

The selected record(s), along with the applicable message for each order, is updated, using current business functionality.

Example: Update Message

```
Now working on order:
                                                 07/01/12 11:11
    BACLOFEN
        Give: 10 MG PO QID
NATURE OF ORDER: SERVICE CORRECTION//
                                            S
...discontinuing original order...
 ...creating new order....
Pre-Exchange DOSES:
Now working on order:
    CEFAMANDOLE
                                                 05/22/12 08:00
        Give: 44 GM IV
...updating order.....
...updating OE/RR...
Now working on order:
    DAPSONE
                                                 04/23/12 12:00
        Give: 50 MG PO QAM
...updating order.....
...updating OE/RR...
Now working on order:
    FLUOROURACIL
                                                 05/20/12 12:00
        Give: 11 MG IM
...updating order.....
...updating OE/RR...
```

After the user enters "QUIT" or when editing by clinic with multiple patients, the system mimics the *Non-Verified/Pending Orders* [PSJU VBW] option when cycling through the remaining selected patient(s).



Note: The Nature of Order prompt does not display for edits made to orders that are not active, e.g., orders with a status of non-verified.

4.5.8. Conditional Messages Displaying after New Start Date

Individual message prompts may or may not be presented after the new start date/time is entered for the patient. These depend on various validations that are being checked which the user may need to review or act upon. None, one, or more messages may display depending upon the entry.

4.5.8.1. New Start Date No Earlier than Now

A change to a new start date, earlier than "NOW" is not allowed. If the new start date entered is earlier than "NOW" the following prompt displays: "Start Date/Time earlier than NOW is not allowed. Re-enter start date. Enter new Start Date/Time:"

4.5.8.2. New Start Date beyond 365 Days

A change to a new Start DATE beyond 365 days is not allowed.

Example: Message Start Date Beyond 365 Days

```
Start Date cannot be more than 365 days from today. Re-enter Start Date. Enter new Start Date/Time:
```



Note: The system cycles back to the enter new start/date prompt entry until the new start/date time is less than 365 days.

4.5.8.3. Other Orders Exist

The message below displays when orders exist for the date entered at the "new Start Date/Time:" prompt. The existing active orders also display.

Example: Message Other Orders Exist

```
* This patient has active order(s) on Jun 04, 2012. *

PROCHLORPERAZINE 06/01/12 11:11

Give: 5 MG/1 ML IV WEEKLY

Do you want to view the profile?
```

• If the user answers "YES," a Profile View for the selected orders for the Start Date/Time edit for the new date displays followed by the prompt to continue.

Example: Display View Profile for Selected Order

- If the user answers "YES," the process continues.
- If the user answers "NO," the "new Start Date/Time:" prompt to re-enter a new Start Date/Time displays.

4.5.8.4. New Start Date After One or More Stop Dates

The message below and prompt display, with no default, when the new start date is after one or more stop date(s).

Example: Display Start Date After Stop Date

```
* The new start date is after one or more stop date(s). *
The stop date(s) will be automatically changed to reflect the new start date.

Do you want to view the profile?
```

- If the user answers "YES," the process continues.
- If the user answers "NO," the "new Start Date/Time:" prompt to re-enter a new Start Date/Time displays.

The selected changed med orders display followed by the message: "The Start Date/Time for the selected orders will now be changed to mm/dd/yy hh:mm (user entered Start Date/Time.) Are you sure?"

Example: Prompt to Confirm Changed Start Date

The process returns to the "Enter a new Start Date/Time:" prompt. The existing business rule for a new order is used to calculate the med order stop date from the med start date.

4.5.9. Conditional Messages Displaying after Selection of Orders

The following individual message prompts may or may not be presented after the ES selection when selecting the clinic med order(s). These depend on various validations that are being checked, which the user may need to review or act upon. None, one, or more messages display depending upon the entry.

4.5.9.1. ON CALL Orders

ON CALL (OC) status can only be set for IV orders. If the user selects a Clinic IV order with an ON CALL status, the message: "Orders with ON CALL Status cannot be edited..." displays. ES action changes to orders with ON CALL status are not allowed.

Example: Selecting ON CALL Orders

4.5.9.2. ON HOLD Orders

If the user selects ON HOLD orders, the message: "ON HOLD orders cannot be edited..." displays. ES action changes to orders ON HOLD are not allowed.

Example: Selecting ON HOLD Orders

4.5.9.3. Complex Orders

If the user selects complex orders, the message: "Complex Orders cannot be edited – no changes will be applied to any of the following Complex order components:..." displays. ES action changes to complex orders are not allowed.

Example: Selecting Complex Orders

4.5.9.4. Orders for More than One Clinic

If the user selects orders for more than one clinic, the message: "You have selected orders from different clinics do you want to continue?" displays.

- If the user answers "NO," the Clinic Order Entry profile view of order(s) for the selected patient(s) re-displays.
- If the user answers "YES," the process continues.

4.5.9.5. Orders with different Start Date/Times

If the user selects orders for more than one Start Date/Time, the message: "You have selected orders with different Start Date/Time, do you want to proceed?" displays.

- If the user answers "NO," the Clinic Order Entry profile view of order(s) for the selected patient(s) re-displays.
- If the user answers "YES," the process continues.

4.5.9.6. Orders for More than one Clinic with Different Start Date/Times

If the user selects orders for more than one clinic with different Start Date/Times, the message below displays:

Example: Orders for More than One Clinic with Different Start Date/Times

```
You have selected orders from different clinics
and with different Start Date/Times.

Do you want to continue?
You have selected orders from different clinics
and with different Start Date/Times.
```

- If the user answers "NO," the Clinic Order Entry profile view of order(s) for the selected patient(s) re-displays.
- If the user answers "YES," the process continues.

4.5.9.7. System Auto Adjusts the Start Time to the Current Time

The system will auto adjust the start date/time to "NOW" for <u>pending CPRS</u> clinic orders with a start/date time in the past.

For example, when the order was created in CPRS, the current 'NOW' Start Time was 13:02, but when the pending order is selected in Inpatient Medications, the current 'NOW' Start Time is 13:12.

4.5.9.8. Pharmacist Selecting Active Orders with Auto Verify Off

The message below, with entry prompt, displays if a pharmacist selects orders from the clinic order entry view, with auto verify off.

Example: Selecting Active Orders with Auto Verify Off

```
* ATTENTION: One or more selected orders have an ACTIVE status. *
You may choose to have ACTIVE orders remain ACTIVE after editing, or
you may choose to have the status of ACTIVE orders changed to NON-VERIFIED.

Should ACTIVE orders remain ACTIVE after editing?
```

- If the user answers "YES," the med order is auto verified and maintained in active status, after the Start Date/Time update.
- If the user answers "NO," the selected active order(s) is assigned to non-verified status, after the Start Date/Time update.

Example: Active Orders Assigned Non-Verify after Editing

```
All selected orders will have a status of NON-VERIFIED after editing

Enter new Start Date/Time:
```

4.5.9.9. Technician Selecting Active Orders with Auto Verify On or Off

The message below, with entry prompt, displays if a technician selects orders from the clinic order entry view, with auto verify on or off. If the technician changes the order(s) start date, the status of Active orders changes to non-verified.

Example: Selecting Active Orders with Auto Verify On or Off

Attention: One or more selected orders have an ACTIVE status. If you continue, the status of ACTIVE orders will be changed to NON-VERIFIED.

Continue editing orders? ?

(This page included for two-sided copying.)

5. Maintenance Options

5.1. Unit Dose

All of the Unit Dose Maintenance Options are located on the *Unit Dose Medications* menu.

5.1.1. Edit Inpatient User Parameters [PSJ UEUP]

The *Edit Inpatient User Parameters* option allows users to edit various Inpatient User parameters. The prompts that will be encountered are as follows:

• "PRINT PROFILE IN ORDER ENTRY:"

Enter **YES** for the opportunity to print a profile after entering Unit Dose orders for a patient.

• "INPATIENT PROFILE ORDER SORT:"

This is the sort order in which the Inpatient Profile will show inpatient orders. The options will be sorted either by medication or by start date of order. Entering the words "Medication Name" (or the number 0) will show the orders within schedule type (continuous, One-time, and then PRN) and then alphabetically by drug name. Entering the words "Start Date of Order" (or the number 1) will show the order chronologically by start date, with the most recent dates showing first and then by schedule type (continuous, One-time, and then PRN).



Note: The Profile first shows orders by status (active, non-verified, and then non-active).

"LABEL PRINTER:"

Enter the device on which labels are to be printed.

"USE WARD LABEL SETTINGS:"

Enter **YES** to have the labels print on the printer designated for the <u>ward</u> instead of the printer designated for the <u>pharmacy</u>.



Note: Any changes made take effect immediately.

5.1.2. Edit Patient's Default Stop Date [PSJU CPDD]



This option is locked with the PSJU PL key.

The "UD DEFAULT STOP DATE/TIME:" prompt accepts the date and time entry to be used as the default value for the STOP DATE/TIME of the Unit Dose orders during order entry and renewal processes. This value is used only if the corresponding ward parameter is enabled. The order entry and renewal processes will sometimes change this date and time.



Note: If the Unit Dose order, being finished by the user, is received from CPRS and has a duration assigned, the UD DEFAULT STOP DATE/TIME is displayed as the Calc Stop date/time.

When the SAME STOP DATE ON ALL ORDERS parameter is set to yes, the module will assign a default stop date for each patient. This date is initially set when the first order is entered for the patient. A new default stop date is assigned for the patient when an order is renewed and the order's stop date plus three days is greater than the current default stop date. This date is shown as the default value for the stop date of each order entered for the patient. However, if a day or dose limit exists for the selected Orderable Item, and the limit is less than the default stop date, the earlier stop date and time will be displayed.

5.2. IV

All of the IV Maintenance Options are located on the *IV Menu* option. Non-Standard Schedules is not an option on a menu, but is listed here for informational purposes.

5.2.1. Change Report/Label Devices (IV) [PSJI DEVICE]

The *Change Report/Label Devices (IV)* option allows the user to change the print output devices. When the user first signs into the IV module, the current default devices will be shown. This option <u>does not</u> change the default devices that are defined in the LABEL device or REPORT device site parameters, but will queue the report to the selected device.

This would be useful if the user wishes to print a short report to the screen. The new settings will remain unless the user changes them again or exits the system, at which time the settings will revert to the output devices defined in the site parameters.

5.2.2. Change to Another IV Room (IV) [PSJI CHANGE]

The Change to Another IV Room (IV) option allows the user to change from one IV room to another. This option can be selected from the main IV Medications Menu, which allows the user to change IV rooms, without having to leave and re-enter the IV module, while entering orders in different IV rooms. Once the new IV room has been selected, the current IV label and report devices, as defined in the site parameters, are displayed. However, if the IV label and/or report device has not been defined in the site parameters, the user must select the IV label and/or report device for the output.

6. Pick List Menu

[PSJU PLMGR]

All options under the *PIck List Menu* are locked with the PSJU PL key.

Example: Pick List Menu

```
Select Unit Dose Medications Option: PIck List Menu

Select PIck List Menu Option: ?

ENter Units Dispensed
EXtra Units Dispensed
Pick List
RRS Report Returns
RPL Reprint Pick List
Send Pick List to ATC
Update Pick List
```

6.1. Plck List [PSJU PL]

The *PIck List Menu* option is used to create the Pick List report. When selecting this option, the user will encounter several prompts.

- "WARD GROUP:" the ward group for which the pick list is to be run. Only pharmacy-type ward groups are selectable.
- "START DATE/TIME:" the start date and time of the pick list. This is the date and time the nurses will start administering the drugs from this pick list. The user is only prompted for the start date/time on the first pick list run for each ward group. For each pick list run afterwards, the *Pick List* option automatically sets the start date/time as one minute past the stop date/time of the previous pick list.
- "STOP DATE/TIME:" the stop date and time of the pick list. This is the date and time the nurses will stop administering the drugs from this pick list (and start using the next one). The stop date is automatically calculated by the "LENGTH OF PICK LIST (in hours):" parameter located in the *Ward Groups* option under the *SUPervisor's Menu* option.

Each pick list is normally sorted by the following patient information:

- TEAM The administering team (cart).
- WARD The wards found under the selected ward group.
- ROOM-BED The room and bed the patient is currently occupying.
- PATIENT NAME Patients on the wards in the selected ward group.

And for each patient, the orders are sorted by:

• SCHEDULE TYPE - The schedule type of the patient's orders.

• DRUG NAME - The names of each drug in the patient's orders. If a nurse has verified an order, but it has not been verified by a pharmacist, and no Dispense Drugs have been chosen, the Orderable Item will print. Otherwise, the pick list will print the Dispense Drug.

Note: The way the pick list sorts the patient information can be manipulated for each ward. If no data is entered into the INPATIENT WARD PARAMETERS file, the pick list will not sort by TEAM. By editing the corresponding ward parameters, the supervisor can choose not to sort by WARD, to sort by BED-ROOM instead of ROOM-BED, or not to sort by either ROOM or BED.

In addition to the previous sort information, the pick list will show (for each order):

- DOSAGE ORDERED
- MED ROUTE
- SCHEDULE
- ADMIN TIMES (if entered)
- SPECIAL INSTRUCTIONS (if entered)
- START and STOP DATE/TIMES
- UNITS PER DOSE
- UNITS NEEDED
- UNITS DISPENSED

The UNITS NEEDED are calculated by the pick list. Under the "Units Needed" column for an order, the pharmacist will see a number or one of the following codes:

- HD the order has been placed on hold.
- NV the order has been verified by a nurse, but not by a pharmacist.
- OE the order was being edited at the time the pick list was run.
- OI the order is invalid because of missing or invalid data.
- SM the order is a SELF MED.
- WS the drug is a Ward Stock item or a Controlled Substance.

When a patient has orders that have expired or have been discontinued within 24-hours prior to the start date/time, those orders will show either before or after the active orders. This will depend on how the "PRINT NON-ACTIVE ORDERS FIRST" option is set-up in the *Ward Groups* option under the *SUPervisor's Menu*.

For each order that can be dispensed through the ATC, the words ATC will print beside the drug name. Please note that any orders that have fractional units per dose, units needed/dispensed greater than 999, or orders for which units cannot be determined, cannot be sent to the ATC.

The pick list will start a new page for each team, and if sent to a printer, will print "Filled by:" and "Checked by:" lines for signatures after each team.

As with most other Unit Dose reports, the pick list can be queued, but it has an added feature unique to the *Pick List* option. After the pick list has been queued, the "DEVICE:" prompt will be displayed; if a caret (^) or period (.) is entered instead of a device, the pick list will still run and compile its data but will not be printed. This is most useful if the user does not need a printout until after an update has been run. The *RPL Reprint Pick List* option may also be used to print the compiled pick list.

If the start date of the last pick list run for a ward group has not passed, the user can <u>re-run</u> the pick list. After selecting the ward group, the *Pick List* option will automatically ask if the pick list is to be re-run. The user will then be able to enter a new stop date. Re-running a pick list deletes all of the old data and recalculates all of the orders. The user can also update the pick list as long as the start date has not passed.

Example: Pick List Report

```
Select PIck List Menu Option: Pick List
Select WARD GROUP NAME: TEAM 2 GROUP PHARMACY
The PICK LIST for this WARD GROUP was last run on 02/25/01 21:55
 for 04/16/99 15:01 through 02/21/01 21:55
Start date/time for this pick list: 02/21/01 21:56
Enter STOP date/time for this pick list: FEB 23,2001@21:55// <Enter> FEB 23, 2001@21:55)
Print on DEVICE: 0;80;999999 VIRTUAL
...this may take a while...(you really should QUEUE the pick list)...
Ward group: TEAM 2 GROUP
                                         02/25/01 21:56
                                                 Page: 1
          For 02/21/01 21:56 through 02/23/01 21:55
Team: GENERAL MED ONE
                             Units Units
ST U/D Needed Disp'd
                                                Units Units
Room-Bed Patient
    Medication
A-1 PSJPATIENT5, FIVE (0005):
      RAZEPAM 1MG TAB
Give: 2MG ORAL TID
                                          2 6 _
    LORAZEPAM 1MG TAB
                                   09-13-17
    Start: 02/20/01 17:00 Stop: 02/22/01 24:00
    METHYLDOPA 500MG TAB C 2 4 ____
Give: 1000MG ORAL BID
                                              09-17
     Start: 02/20/01 17:00 Stop: 02/22/01 24:00
                                    C 1 1 __
    WARFARIN 2MG TABS
      Give: 2MG ORAL QPM
                                               21
     Start: 02/20/01 21:00 Stop: 02/22/01 24:00
```

			:====== W. :6,SIX (000		MED =====	======	=====	:=====	=====
			No orde	rs found	for this	patient.			
(101) Ward 9	group: T	EAM 2 GROU	IP.	CK LIST 1				2/25/01 P	21:56 age: 2
Team:	GENERAL	For 0	2/21/01 21	:56 thro	ugh 02/23/	01 21:5	5		
Room-E		Patient cation			ST			Units Needed	Units Disp'd
			:====== W. IT1,ONE (00		AST =====	======	=====		====
		INOL 100MG			С		1	6	
		e: 100MG C	14:00	Stop:	02/24/01	02-08- 24:00	14-20		
			325MG TAB		C		1	1	
	Start:	02/20/01	14:40	_			1440		
	ASPIRIN	BUFFERED e: 650MG F			С			0	
		02/26/01 TING	14:40	Stop:	02/25/01	21:24	1440		
			325MG TAB		C		2	HD	
	Start:	02/26/01	14:40			24:00	1440		
		 E 0.4MG H. e: 0.8MG C	T. PRAL QDAILY		C		1	0	
			14:40	Stop:	02/25/01		1440		
		 N 10MG TAE e: 10MG OR			C		1	3	
	Start:	02/22/01	21:00	Stop:	02/24/01		-2100		
			IG/ML ELIXIR ORAL QDAIL		С		1	1	
	Start:	02/23/01	14:40	_		21:23	1440		
		TAMIN TABLE e: 1 TABLE			R			0	
	Start:	02/26/01	14:40	Stop:	02/28/01	24:00	1440		

B-1	PSJPATIENT7,SEVEN (0007):
	No orders found for this patient.
	FILLED BY:
	CHECKED BY:

Drug IEN and PADE Stock Item Indicator

The user can view the drug name from the drug Internal Entry Number (IEN) field in the VistA Pick List.

If the medication listed is a PADE stock item, the word "PADE" will be added to the VistA Pick List report.

Example: Pick List with Drug IEN and PADE stock item indicator

```
(106)
            PICK LIST REPORT
                                              03/18/15 11:19
Ward group: BCMA
                                                 Page: 12
             For 03/19/15 15:01 through 03/20/15 15:00
Team: ** N/F **
Room-Bed Patient
                                                Units Units
                                      U/D Needed Disp'd
     Medication
422-1 IAPATIENT, ONE (1234):
ASCORBIC ACID 250MG TAB (1353) C PADE ATC 1 1 1
       Give: 250MG PO DAILY
    Start: 03/13/15 14:02 Stop: 04/12/15 14:00
HEPARIN 5000 UNITS/ML INJ 1ML (154) C PADE ATC 1 WS
Give: 5000UNIT/1ML SC Q8H
06-14-22
    Start: 03/13/15 14:01 Stop: 04/12/15 14:00
LEVOTHYROXINE 0.025MG (989) C ATC 1 1 ____
       Give: 0.025MG BY MOUTH DAILY
    Start: 03/18/15 10:25 Stop: 06/26/15 24:00
MORPHINE SULFATE 10MG SYRINGE (322) P PADE 1 2
Give: 10MG/1ML IV BID PRN
    Start: 03/18/15 10:26 Stop: 06/26/15 24:00
```

6.2. ENter Units Dispensed [PSJU PLDP]

The *ENter Units Dispensed* option allows the pharmacist to enter units actually dispensed to the cart for each selected pick list. The pharmacist can even enter the units dispensed for a pick list that has been run, but for which the start time has not yet come.

The user can choose the length of patient profile needed to view. The long profile lists all orders, while the short profile lists only active orders. The user will be asked to select the order on which an action is to be taken.

Note: If an update is run after units dispensed are entered, the units dispensed are lost for those orders actually updated.

The user will be prompted, "DO YOU WANT TO SEE PRN MEDS ONLY?" If the user answers **YES**, only those orders that have PRN as a SCHEDULE TYPE or PRN as part of the schedule will be shown.

This report will print the orders in the sequence that they are printed in the pick list. When using this option, the pharmacist should have a printed copy of the selected pick list, marked with the units dispensed. For each order, the drug name and the number of units needed will be shown. If the units needed show as a code on the printed copy (e.g., **HD** for order placed on hold), they will show as 0 (zero) in this option.

For each order that does not have a WS or ATC or OI code, the pharmacist will be prompted to enter the actual number of units dispensed. There are a variety of ways to facilitate this process, especially if the units dispensed is the same as the units needed:

- If the units dispensed is the same as the units needed, simply press **Enter**>. The units needed will be accepted as the units dispensed.
- If the pharmacist wants to skip over to the next patient, enter a caret <^>. If the user wants to skip to a specific patient enter a caret and the first few letters of the patient's last name <^XXXXX>. Enter two carets <^^> to jump to the next team. Enter three carets <^^^> to jump to the end of the pick list. Any orders skipped over will use the units needed as the units dispensed when the pick list is filed away.

Once the pharmacist has reached the end of the pick list, the prompt, "ARE YOU FINISHED WITH THIS PICK LIST? YES//" will be displayed. By entering **N** here, the same pick list is displayed again, giving the pharmacist the chance to edit the data just entered. Simply press **Enter>** at this prompt when finished with the pick list.

Once the pharmacist has finished with a pick list, the prompt, "MAY I FILE THE DATA IN THIS PICK LIST AWAY? NO//" is displayed. Enter **N** (or press **Enter**) if the need to enter or edit the data at a later date is desired. Enter **Y** if no more data is to be entered or edited. When a pick list is filed away, the data is placed in the respective patients' orders and in a file used for printing cost reports. If an order does not have the units dispensed entered, the units needed value is used.

Example: Enter Units Dispensed Report

```
Select PIck List Menu Option: ENter Units Dispensed
Select WARD GROUP or PICK LIST: <Enter> TEAM 2 GROUP PHARMACY
      From: 05/12/96 09:01
                                      Through: 05/14/96 09:00
  2 From: 05/14/96 09:01 Through: 05/16/96 09:00
  2 From: 05/14/96 09:01 Through: 05/16/96 09:00
3 From: 05/16/96 09:01 Through: 05/18/96 09:00
4 From: 05/18/96 09:01 Through: 05/20/96 09:00
5 From: 05/20/96 09:01 Through: 08/27/98 06:00
6 From: 08/27/98 06:01 Through: 08/29/98 06:00
7 From: 08/29/98 06:01 Through: 08/31/98 06:00
8 From: 08/31/98 06:01 Through: 04/06/99 11:17
9 From: 04/06/99 11:18 Through: 04/08/99 11:17
 10 From: 04/08/99 11:18 Through: 04/10/99 11:17
11 From: 04/10/99 11:18 Through: 04/12/99 11:17
12 From: 04/12/99 11:18 Through: 04/14/99 11:17
13 From: 04/14/99 11:18 Through: 04/14/99 15:00
 14 From: 04/14/99 15:01 Through: 04/16/99 15:00 15 From: 04/16/99 15:01 Through: 02/21/01 21:55
 16 From: 02/21/01 21:56 Through: 02/23/01 21:55
Select 1 - 16: 16
Do you want to see PRN meds only? No// <Enter> (No)
TEAM: GENERAL MED ONE
                                                   WARD: GEN MED
      ROOM-BED: A-1
                                    PSJPATIENT5, FIVE (0005)
LORAZEPAM 1MG TAB
                                                     NEEDED: 6
                                                                      DISPENSED: 2
METHYLDOPA 500MG TAB
                                                     NEEDED: 4 DISPENSED: 4
WARFARIN 2MG TABS
                                                     NEEDED: 1 DISPENSED:
      ROOM-BED: A-2
                                    PSJPATIENT, SIX (0006)
                          (NO ORDERS)
TEAM: GENERAL MED TWO
                                                   WARD: 1 EAST
                             PSJPATIENT1,ONE (0001)
      ROOM-BED: B-4
ALLOPURINOL 100MG S.T.
                                                    NEEDED: 6 DISPENSED:
ASPIRIN BUFFERED 325MG TAB
                                                    NEEDED: 1 DISPENSED:
ASPIRIN BUFFERED 325MG TAB
                                                     NEEDED: 0
                                                                       DISPENSED:
                                                    NEEDED: HD DISPENSED: HD
ASPIRIN BUFFERED 325MG TAB
ATROPINE 0.4MG H.T.
                                                    NEEDED: 0 DISPENSED: 0
BACLOFEN 10MG TABS
                                                     NEEDED: 3
                                                                      DISPENSED:
                                                     NEEDED: 1
FLUPHENAZINE 0.5MG/ML ELIXIR (OZ)
                                                                      DISPENSED:
MULTIVITAMIN TABLETS
                                                     NEEDED: 0 DISPENSED: 0
      ROOM-BED: B-1
                                      PSJPATIENT7, SEVEN (0007)
                          (NO ORDERS)
ARE YOU FINISHED WITH THIS PICK LIST? Yes// <Enter> (Yes)
MAY I FILE THE DATA IN THIS PICK LIST AWAY? No// <Enter> (No)
```

6.3. EXtra Units Dispensed [PSJU EUD]

The *EXtra Units Dispensed* option allows the pharmacist to enter the number of extra units dispensed for an order, and is used when the nurse on the ward has medications that have been destroyed, lost, etc. and replacements are dispensed. Any data entered here is included in the various cost reports.

The user can choose the length of patient profile needed to view. The long profile lists all orders, but the short profile lists only active orders. The user will be asked to select the order on which an action is to be taken.

If the site is using an ATC for the dispensing of Unit Dose medications, the user will be given the opportunity to use the ATC to dispense any extra units entered for medication designated for the ATC. The prompt "DO YOU WANT TO DISPENSE THESE EXTRA UNITS THROUGH THE ATC: NO//" is displayed. The default is **NO**, but the user can enter **Y** or **YES** for the drug to be dispensed through the ATC.



Note: Pick lists are filed away when the user exits this option. Please allow approximately two hours for data to be entered before running any cost reports.

Example: Extra Units Dispensed Report

```
Select PIck List Menu Option: EXtra Units Dispensed
Select PATIENT: PSJPATIENT1,ONE
                              000-00-0001 08/18/20 1 EAST
SHORT, LONG, or NO Profile? SHORT// <Enter> SHORT
02/25/01 22:00
                  VAMC: ALBANY (500)
PSJPATIENT1,ONE Ward: 1 EAST PID: 000-00-0001 Room-Bed: B-12
                                        DOB: 08/18/20 (80)
  Sex: MALE
                                        Admitted: 05/03/00
   Dx: TESTING
 CrCL: <Not Found>
                                       BSA (m2): ___
Allergies: No Allergy Assessment
ADR:
 1 ASPIRIN TAB
                                      C 02/26 02/28 A
       Give: 650MG ORAL QDAILY
     MULTIVITAMINS TAB
                                   R 02/26 02/28 A
      Give: 1 TABLET IV QDAILY
      ---- RECENTLY DISCONTINUED/EXPIRED (LAST 24 HOURS) ----
       Give: 1GM/1VIAL IVPB 3ID
 3 CEFAZOLIN INJ
Select ORDERS 1-3: 1
ASPIRIN
Give: 650MG ORAL QDAILY
Dispense drug: ASPIRIN BUFFERED 325MG TAB (U/D: 2)
EXTRA UNITS DISPENSED: 3
Select PATIENT: <Enter>
Select PIck List Menu Option:
```

6.4. Report Returns [PSJU RET]

The *Report Returns* option allows the pharmacist to enter the number of returned units into the medication order record. Units can be returned when a patient is discharged or when the medication is discontinued, for example. Usually positive numbers are entered; however the system will allow negative numbers to be entered to allow for corrections. Any data entered here is reflected in the various cost reports.

Only active, discontinued, or expired orders are selectable. Once the user selects the patient, the system prompts to choose the length of patient profile needed to view. The profile will list the orders for that patient. The user can then select the order(s) needed to enter returns.

Example: Reporting Medication Returns

```
Select PIck List Menu Option: RRS Report Returns
Select PATIENT: PSJPATIENT1, ONE
                                 000-00-0001 08/18/20 1 EAST
SHORT, LONG, or NO Profile? SHORT// <Enter> SHORT
                                              02/25/01 22:02
                        VAMC: ALBANY (500)
PSJPATIENT1,ONE Ward: 1 EAST

PID: 000-00-0001 Room-Bed: B-12 Ht(cm): _____ (_____)

DOB: 08/18/20 (80) Wt(kg): ____ (____)

Sex: MALE Admitted: 05/03/00
   Dx: TESTING
                                           BSA (m2): _
  CrCL: <Not Found>
Allergies: No Allergy Assessment
  ADR:
 ----ACTIVE------
        Give: 650MG ORAL QDAILY
    ASPIRIN TAB
      Give: 1 TABLET ORAL QUAILY
  2 MULTIVITAMINS TAB
                                          R 02/26 02/28 A
 ---- RECENTLY DISCONTINUED/EXPIRED (LAST 24 HOURS) ------
 3 CEFAZOLIN INJ C 03/03 03/09 DE Give: 1GM/1VIAL IVPB 3ID
Select ORDERS 1-2: 1
ASPIRIN
Give: 650MG ORAL QDAILY
Dispense drug: ASPIRIN BUFFERED 325MG TAB (U/D: 2)
RETURNS: 1
Select PATIENT: <Enter>
Select PIck List Menu Option:
```

6.5. Reprint Pick List [PSJU PLRP]

The *Reprint Pick List* option allows the pharmacist to print or reprint any pick list or pick list update previously run. This option does not recalculate any data; it simply reprints the pick list. If the pick list selected has had an update run for it, the choice of printing the entire pick list or

only the last update run will be given. The entire pick list will include any data generated from an update. Any dispensed units that have been entered will also print.

Example: Reprint Pick List

```
Select PIck List Menu Option: RPL Reprint Pick List
Select WARD GROUP or PICK LIST: <Enter> TEAM 2 GROUP PHARMACY

      1
      From:
      05/12/96
      09:01
      Through:
      05/14/96
      09:00

      2
      From:
      05/14/96
      09:01
      Through:
      05/16/96
      09:00

      3
      From:
      05/16/96
      09:01
      Through:
      05/18/96
      09:00

      4
      From:
      05/20/96
      09:01
      Through:
      05/20/96
      09:00

      5
      From:
      05/20/96
      09:01
      Through:
      08/27/98
      06:00

      6
      From:
      08/27/98
      06:01
      Through:
      08/29/98
      06:00

      7
      From:
      08/29/98
      06:01
      Through:
      04/06/99
      11:17

      9
      From:
      04/06/99
      11:18
      Through:
      04/08/99
      11:17

      10
      From:
      04/10/99
      11:18
      Through:
      04/10/99
      11:17

      12
      From:
      04/12/99
      11:18
      Through:
      04/12/99
      11:17

      13
      From:
      04/14/99
      11:18
      Through:
      04/14/99
      15:00

      14
      From:
      04/14/99
      15:01
      Through:
      04/16/99
      <td
   1 From: 05/12/96 09:01 Through: 05/14/96 09:00
 15 From: 04/16/99 15:01 Through: 02/21/01 21:55
 16 From: 02/21/01 21:56 Through: 02/23/01 21:55
Select 1 - 16: 16
Select PATIENT to start from (optional): PSJPATIENT1, ONE PSJPATIENT1, ONE 8-18-20
       ASIAN OR PACIFIC ISLANDER 000000001 YES MILITARY RETIREE
Select PRINT DEVICE: 0;80;999999
 ...one moment, please...
                                                   PICK LIST REPORT 02/25/01 22:04
 (101)
Ward group: TEAM 2 GROUP
                                                                                                                    Page: 1
                         For 02/21/01 21:56 through 02/23/01 21:55
Team: GENERAL MED TWO
                                                                Units Units
ST U/D Needed Disp'd
                      Patient
Room-Bed
           Medication
B-12 PSJPATIENT1, ONE (0001):
         ALLOPURINOL 100MG S.T.
Give: 100MG ORAL Q6H
                                                                         С
                                                                                      02-08-14-20
          Start: 02/22/01 14:00 Stop: 02/24/01 24:00
         ASPIRIN BUFFERED 325MG TAB C
Give: 325MG ORAL QDAILY
          Start: 02/20/01 14:40 Stop: 02/22/01 24:00
                                                                                     1 0 0
         ATROPINE 0.4MG H.T.
                                                          C
               Give: 0.8MG ORAL QDAILY
                                                                                                  1440
          Start: 02/24/01 14:40 Stop: 02/25/01 21:23
         BACLOFEN 10MG TABS
Give: 10MG ORAL Q12H
                                                                                          1 3 3
                                                                          C
          090
Start: 02/22/01 21:00 Stop: 02/24/01 24:00
                                                                                          0900-2100
```

	FLUPHENAZINE 0.5MG/ML ELIXIR (C Give: 1MG/2ML ORAL QDAILY	OZ)	С		1	1	1
	Start: 02/23/01 14:40	Stop:	02/25/01	21:23	1440		
	MULTIVITAMIN TABLETS Give: 1 TABLET IV QDAILY		R		1	0	0
	Start: 02/26/01 14:40	Stop:	02/28/01	24:00	1440		
==: L	PSJPATIENT7, SEVEN (0007		MED =====		=====:	======	====
	No orders	found	for this	patient.			
•	FILLED BY:						
	CHECKED BY	•					

6.6. Send Pick List To ATC [PSJU PLATCS]

The Send Pick List To ATC option allows the pharmacist to send pick lists to the ATC, a dispensing machine for Unit Dose medications. Once the option has been entered, the user is asked to select the ward group to activate. Once the ward group is selected, the pick list needed to send to the ATC must be chosen. The pharmacist can only send the pick lists that have not been filed away.

Note: Only those medications previously designated as ATC items will be sent to the ATC. The pharmacist can now send the Pick List to the ATC by admin date/time by going into the *SUPervisor's Menu/PARameters Edit Menu/Systems Parameters Edit* option and setting the ATC SORT PARAMETERS to ADMIN TIME or ATC MNEMONIC. Orders with a fractional units per dose, units needed/dispensed over 999, or orders for which units cannot be determined will not be sent to the ATC.

If, for whatever reason, the pick list sent to the ATC does not completely fill, the pharmacist can restart the pick list at the point in which the fill stopped. If a fill has aborted, the pharmacist will need to wait approximately 15 minutes before being able to restart the same pick list.

Note: If a site elects to send Pick Lists to the ATC machine by ADMIN TIME, the following change must be made to the ATC machine parameter: At the password screen, enter <**F8>** for system parameter. Next, select the SORT parameter. The choices will be Time or Medication. Select Medication and press <**Enter>**.

6.7. Update Pick List [PSJU PLUP]

The *Update Pick List* option allows the pharmacist to update a pick list that has previously been run, but has not yet become active. Updating a pick list adds any new orders and any orders that have been edited since the pick list was first run.

The pharmacist will only be able to select ward groups that have a pick list for which the start date has not passed. The pharmacist can also select the pick list directly by its number, which prints in the upper left corner of every page of the pick list.

The user will enter P to have the entire pick list, including the updated orders, print. Enter U to have only the updated orders print. After the updated orders have printed, they are added to the original pick list.

If the pharmacist prints an update only, and has not queued the report, the prompt: "DO YOU NEED A REPRINT OF THIS UPDATE?" will appear. If the answer is **YES**, the report will prompt for a new device.

(This page included for two-sided copying.)

7. Production Options

All of the Production Options are located on the *IV Menu* option.

7.1. Ward List (IV) [PSJI WARD]

The Ward List (IV) option lists all active orders by patient within a ward. The module will predict how many doses are needed for a time period that is specified.


This option will calculate the number of doses due and when the doses are due for each active IV order. The Ward List <u>must</u> be run before the Manufacturing List, because the Manufacturing List is compiled from the Ward List or the updated Ward List (if updating is necessary). The standard sequence is to run a Ward List, send or take the list to the wards to compare against drugs on hand, update the Ward List from information gained on the ward, and then run the Manufacturing List. If a site chooses not to update the list, the Ward List must still be run.

When the Ward List is printed, the header on the sheet will show the date of ward list, the date and time of printing, types (i.e., admixtures, piggybacks, hyperals, chemos, or syringes), coverage time for each type, and manufacturing time for each type.

The coverage time shown gives the user some important information. For each type that is chosen, the coverage time is listed.

Note: PIGGYBACKS covering from FEB 24, 2001 12:00 to FEB 25, 2001 02:59. This Ward List will compile all active piggyback orders for the time frame between 12:00 noon and 02:59 a.m.

The Ward List will determine that a patient, with a Q8H order, will need two doses for this coverage period (e.g., at 13:00 and 21:00).



If any new orders are entered into the system after the Ward List has been run, the user will be instructed to print or suspend enough labels to get to the next coverage time since these orders were not included on this Ward List. For example, if a Q6H piggyback order was placed at 11:00 (administration times 01-07-13-19) and the Ward List shown above has been run, the labels for doses due at 1300, 1900, and 0100 are needed.

The program will check to see if the Ward List has been run and prompt the user to print or suspend three labels for those three doses.

The Ward List prints by ward and IV room, and within ward by type. It includes the patient name, room-bed, order information, stop date and time of the order, quantity needed, and the provider name.

Example: Ward List Report

```
Select IV Menu Option: Ward List (IV)
Run ward list for DATE: TODAY// <Enter> (MAR 19, 2001)
    The manufacturing times on file are:
         1 14:00 PIGGYBACKS covering 1600 to 1559.
          2 11:00 ADMIXTURES AND PRIMARIES covering 0700 to 0659.
         3 12:00 HYPERALS covering 1400 to 1359.
4 14:00 SYRINGE covering 1400 to 1359.
5 14:00 CHEMOTHERAPY covering 1400 to 1359.
Enter manufacturing time(s): 1,2
WARD LIST FOR IV ROOM: TST ISC ROOM AT MAR 19,2001
                                                     Printed on : MAR 19,2001 11:32
ADMIXTURES covering from MAR 19,2001 07:00 MAR 20,2001 06:59 Manufacturing time:MAR 19,2001
PIGGYBACKS covering from MAR 19,2001 12:00 MAR 20,2001 11:59 Manufacturing time: MAR 19,2001
14:00
                                                               Oty
Patient name Order
                                          Stop date needed Provider/Initial
      ----- Ward: GEN MED --
B-12 ACETAMINOPHEN 100 MEQ MAR 26,2001 24:00 20 PSJPROVIDER,ONE
PSJPATIENT1, ONE 0.9% SODIUM CHLORIDE 100 ML
0001 [65] 100 ml/hr
           MVI 100 ML
                                         MAR 20,2001 24:00 4 PSJPROVIDER,ONE
PSJPATIENT1, ONE 0.9% SODIUM CHLORIDE 1000 ML
0001 [64] INFUSE OVER 8 HOURS.
           ODAILY (09)
```

7.2. Update Daily Ward List (IV) [PSJI UP]

The *Update Daily Ward List (IV)* option allows the pharmacist to edit the doses to be manufactured for a specific patient and order number. It is not necessary to update the Ward List if the number of labels needed does not need to be modified. Using this option, the user can change the number of labels needed, discontinue an order, renew it, or put it on hold. (Of course, any action on the order will be reflected in the Activity Log.) The user can jump to any patient within a ward by using **^[PATIENT NAME]** (**^** alone means end this update).



Note: An asterisk (*) will appear after the number of labels if the original default value has been edited/changed. The user must enter the appropriate number of labels to let the system know that the user has acknowledged the change in the original default value.

Example: Update Daily Ward List Select IV Menu Option: UPdate Daily Ward List (IV)

```
Edit list for: TODAY// <Enter> (MAR 19, 2001)

The manufacturing times on file are:

1 14:00 PIGGYBACKS covering 1600 to 1559.
2 11:00 ADMIXTURES AND PRIMARIES covering 0700 to 0659.
```

```
3 12:00 HYPERALS covering 1400 to 1359.
        4 14:00 SYRINGE covering 1400 to 1359.
5 14:00 CHEMOTHERAPY covering 1400 to 1359.
Enter manufacturing time(s): 1,2
Enter a WARD, '^OUTPATIENT' or '^ALL': ^ALL
                                                 Wt (kg): _
Patient: PSJPATIENT1, ONE (000-00-0001)
 Ward: 1 EAST
                                                Ht (cm): _
Status: ACTIVE
______
*(1) Additives:
                                                 Type: ADMIXTURE <DIN>
     POTASSIUM CHLORIDE 40 MEO
*(2) Solutions:
     0.9% SODIUM CHLORIDE 1000 ML
         Duration: *(4) Start: 03/19/01 11:30
*(3) Infusion Rate: 100 ml/hr
     Med Route: IV
                                        *(6) Stop: 03/26/01 24:00
*(5)
                                          Last Fill: 03/19/01 12:06
*(7)
        Schedule:
(8) Admin Times:
                                             Quantity: 20
*(9)
       Provider: PSJPROVIDER,ONE [es]
                                           Cum. Doses: 21
(10) Other Print:
(11) Remarks:
                                Entry Date: 03/19/01 11:30
      Entry By: PSJPROVIDER, ONE
# of labels 20// <Enter>
Patient: PSJPATIENT1, ONE (000-00-0001)
                                                 Wt (kg): _
  Ward: 1 EAST
                                                 Ht (cm): ___
Status: ACTIVE
*(1) Additives:
                                                 Type: PIGGYBACK
     MVI 10 ML
(2) Solutions:
     0.9% SODIUM CHLORIDE 1000 ML
         Duration: *(4) Start: 03/19/01 11:30
(3) Infusion Rate: INFUSE OVER 10 MIN.
     Med Route: IVPB
(0) Stop: 03/20/01 24:00
(8) Admin Times: 09-13-17-21 Ouantity: 4
*(9) Provider: DSUPPOWERS
*(10)Orderable Item: MULTIVITAMINS INJ
Instructions: (11) Other Print:
(12) Remarks:
     Entry By: PSJPROVIDER, ONE
                                           Entry Date: 03/19/01 11:30
\# of labels 4// 2
Select IV Menu Option:
```

7.3. Manufacturing List (IV) [PSJI MAN]

The *Manufacturing List (IV)* option produces a listing by additive and strength or solution, of all orders due to be mixed at a scheduled manufacturing time. The option compiles the updated Ward List into a Manufacturing List to organize the IV room workload more efficiently. IVs are separated by additive (for intermittent orders) or solution (for continuous orders) to help increase

pharmacist productivity. The total number of admixtures, piggybacks, hyperals, chemotherapy, and syringes for each additive is shown, as well as how many belong to each patient.

The Ward List <u>must</u> be run before the Manufacturing List, because the Manufacturing List is compiled from the Ward List or the updated Ward List (if updating is necessary). The logical sequence is to run a Ward List, send or take the list to the wards to compare against drugs on hand, update the Ward List from information gained on the ward, and then run the Manufacturing List. If a site chooses not to update the Ward List, the Ward List must still be run.



Note: If the Manufacturing List is run, the scheduled labels will be printed in the order of the Manufacturing List (grouped by drug). If it is not run, the scheduled labels will be printed in the order of the Ward List.

Example: Manufacturing List

```
Select IV Menu Option: MANufacturing List (IV)
Run manufacturing list for DATE: TODAY// <Enter> (MAR 19, 2001)
     The manufacturing times on file are:
          1 14:00 PIGGYBACKS covering 1600 to 1559.
2 11:00 ADMIXTURES AND PRIMARIES covering 0700 to 0659.
          3 12:00 HYPERALS covering 1400 to 1359.
4 14:00 SYRINGE covering 1400 to 1359.
5 14:00 CHEMOTHERAPY covering 1400 to 1359.
Enter manufacturing time(s): 1,2
MANUFACTURING LIST FOR IV ROOM: TST ISC ROOM AT MAR 19,2001
                                : MAR 19,2001 11:45
ADMIXTURE manufacturing time: MAR 19,2001 11:00
ADMIXTURES covering from MAR 19,2001 07:00 to MAR 20,2001 06:59
                                               Totals
*** ADMIXTURES ***
0.9% SODIUM CHLORIDE 100 ML Total: 20
                ORIDE 100 ML
POTASSIUM CHLORIDE 40 MEQ
                                                               Lot#: _
  0.9% SODIUM CHLORIDE 100 ML
[65] PSJPATIENT1,ONE (0001) (1 EAST) 20
                                                           Lot#: __
                                   Overall Total: 20
MANUFACTURING LIST FOR IV ROOM: TST ISC ROOM AT MAR 19,2001
Printed on : MAR 19,2001 11:45
PIGGYBACK manufacturing time: MAR 19,2001 14:00
PIGGYBACKS covering from MAR 19,2001 12:00 to MAR 20,2001 11:59
         Order
                                              Totals
                                                         Lot #'s
*** PIGGYBACKS ***
```

```
MVI 10 ML Total: 4

MVI 10 ML Lot#: _____

in

0.9% SODIUM CHLORIDE 1000 ML Lot#: _____

[64] PSJPATIENT1,ONE (0001) (1 EAST) 4

Overall Total: 4
```


7.4. RETurns and Destroyed Entry (IV) [PSJI RETURNS]

The *RETurns and Destroyed Entry (IV)* option will allow the pharmacist to enter the number of Recycled, Destroyed, and Cancelled IV bags per day in the IV room or satellite.

If a returned IV bag is no longer usable for any reason, it should be recorded as a Destroyed IV bag. If a returned IV bag is reusable, it should be recorded as a Recycled IV bag. If a label for an IV bag is printed but the IV bag is not made, then the IV bag should be recorded as a Cancelled IV bag.

All of the information needed to enter a Recycled, Destroyed, or Cancelled IV into the system is on the label of the IV bag. This information consists of a Bar Code ID, patient name, ward location, and order number. It should be noted that the internal order number of the order is printed on the top left corner of the label in brackets ([]) below the unique Bar Code ID. This number can be used to speed up the entry of returned and destroyed bags by skipping the patient profile and proceeding directly to the order view for that order number.

Example: IV Label



In the example above, the internal number is four hundred fifty-nine (459).

Example: Entering Returns and Destroyed Medications

```
Select IV Menu Option: RETurns and Destroyed Entry (IV)
Select PATIENT: PSJPATIENT1,ONE 000-00-0001 08/18/20 1 EAST
Patient Information Feb 20, 2002@15:58:02 Page: 1 of 1
PSJPATIENT1,ONE Ward: 1 EAST
PID: 000-00-0001 Room-Bed: B-12 Ht(cm): ____ (_____)
DOB: 08/18/20 (80) Wt(kg): ____ (____)
                                                                                                    Admitted: 05/03/00
     Sex: MALE
       Dx: TESTING
                                                                                   Last transferred: ******
  Allergies/Reactions: No Allergy Assessment
  Adverse Reactions:
  Inpatient Narrative:
  Outpatient Narrative:
DA Detailed Allergy/ADR List IN Interventions

Order Entry

DA Detailed Allergy/ADR List IN Intervention
                                                                                IN Intervention Menu
Select Action: View Profile// <Enter> View Profile
SHORT, LONG, or NO Profile? SHORT// <Enter> SHORT
                                                          Feb 20, 2002@15:58:50
IV Profile
                                                                                                                            Page: 1 of 1
     Profile Feb 20, 2002@1

JPATIENT1,ONE Ward: 1 EAS

PID: 000-00-0001 Room-Bed: B-12

DOB: 08/18/20 (81)
                                                                Ward: 1 EAST
PSJPATIENT1, ONE
                                                                                                        Ht(cm): ____(_
                                                                                                       Wt(kg): _____
                                                                                                   Admitted: 09/10/01
     Sex: MALE
       Dx: TESTING
                                                                                    Last transferred: ******
    CrCL: <Not Found>
                                                                                                     BSA (m2):
  Additive Last fill Type Start Stop Stat
     1 POTASSIUM CHLORIDE FEB 20 15:55 #1 A 02/20 02/20 A
                  XXXXXXXXXX 35 MEQ
                in DEXTROSE 5% 1/2 NS 1000 ML 80 ml/
PI Patient Information SO Select Order
PU Patient Record Update NO (New Order Property Control of the Notice of th
                                                                                NO (New Order Entry)
Select Action: Quit// 1
           _____
          Patient: PSJPATIENT1,ONE
                                                                                                             Status: ACTIVE
*(1) Additives:
                                                          Order number: 445
                                                                                                                 Type: ADMIXTURE
             POTASSIUM CHLORIDE XXXXXXXXXX 35 MEQ
 *(2) Solutions:
             DEXTROSE 5% 1/2 NS 1000 ML
                   Duration: *(4) Start: 02/20/02 15:46
*(3) Infusion Rate: 80 ml/hr
*(5) Med Route: IV
                                                                                               *(6)
                                                                                                                  Stop: 02/20/02 24:00
BCMA ORDER LAST ACTION: 02/20/02 15:50 Infusing*
*(7) Schedule:
                                                                                                        Last Fill: 02/20/02 15:55
  (8) Admin Times:
                                                                                                           Quantity: 1
 *(9)
                  Provider: PSJPROVIDER,ONE [es]
                                                                                                      Cum. Doses: 1
  (10) Other Print:
  (11) Remarks:
             Entry By: PSJPROVIDER, ONE
                                                                                                      Entry Date: 02/20/02 15:55
Enter RETURN to continue or '^' to exit:
```

```
Feb 20, 2002@1
PATIENT1,ONE Ward: 1 EAS:
PID: 000-00-0001 Room-Bed: B-12
DOB: 08/18/20 (81)
                          Feb 20, 2002@16:06:39
Return IV Labels
                                                        Page: 1 of 0
                           Ward: 1 EAST
PSJPATIENT1, ONE
                                               Ht(cm): ____ (_
Wt(kg): ___ (_
        POTASSIUM CHLORIDE XXXXXXXXXX 35 MEQ C 02/20 02/20 A
       in DEXTROSE 5% 1/2 NS 1000 ML 80 ml/hr
          ------ Labels available for reprint ------
  1. 739V445 POTASSIUM CHLORIDE XXXXXXXXXX 35 MEQ
              DEXTROSE 5% 1/2 NS 1000 ML
               80 ml/hr
               2[3]
  2. 739V446
              POTASSIUM CHLORIDE XXXXXXXXXX 35 MEQ
               DEXTROSE 5% 1/2 NS 1000 ML
               80 ml/hr
               3[3]
              POTASSIUM CHLORIDE XXXXXXXXXX 35 MEO
 3. 739V447
              DEXTROSE 5% 1/2 NS 1000 ML
               80 ml/hr
        Enter ?? for more actions
                DT Destroyed CA Cancelled
RC Recycled
Select Item(s): Next Screen// RC Recycled
Select from 1 - 3 or <RETURN> to select by BCMA ID: 1
Return IV Labels
                           Feb 20, 2002@16:07:46
                                                    Page: 1 of 0
PSJPATIENT1,ONE
                            Ward: 1 EAST
  PID: 000-00-0001
                          Room-Bed: B-12
                                              Ht(cm): ____(__
  DOB: 08/18/20 (81)
                                                Wt(kg): ____
        POTASSIUM CHLORIDE XXXXXXXXXX 35 MEQ C 02/20 02/20 A
       in DEXTROSE 5% 1/2 NS 1000 ML 80 ml/hr
     ------ Labels available for reprint
 1. 739V446 POTASSIUM CHLORIDE XXXXXXXXXX 35 MEQ
               DEXTROSE 5% 1/2 NS 1000 ML
               80 ml/hr
               3[3]
  2. 739V447
              POTASSIUM CHLORIDE XXXXXXXXXX 35 MEQ
               DEXTROSE 5% 1/2 NS 1000 ML
               80 ml/hr
               1[3]
         Enter ?? for more actions
RC Recycled DT Destroyed Select Item(s): Quit// DT Destroyed
                                       CA Cancelled
  turn IV Labels Feb 20, 2002@16:09:41 Page: 1 of 0
JPATIENT1,ONE Ward: 1 EAST
PID: 000-00-0001 Room-Bed: B-12 Ht(cm): /
DOB: 08/18/20 (81)
Select from 1 - 2 or <RETURN> to select by BCMA ID: <Enter>
Enter a BCMA ID: 739V446
Return IV Labels
PSJPATIENT1,ONE
        POTASSIUM CHLORIDE XXXXXXXXXX 35 MEQ
                                              C 02/20 02/20 A
       in DEXTROSE 5% 1/2 NS 1000 ML 80 ml/hr
      ------ Labels available for reprint ------
 1. 739V447 POTASSIUM CHLORIDE XXXXXXXXXX 35 MEQ
               DEXTROSE 5% 1/2 NS 1000 ML
               80 ml/hr
               1[3]
         Enter ?? for more actions
```

```
RC Recycled DT Destroyed CA Cancelled
Select Item(s): Quit// CA Cancelled

Enter ward or ^OUTPATIENT: 1 EAST // <Enter>
Select from 1 - 1 or <RETURN> to select by BCMA ID: <Enter>
Enter a BCMA ID: 739V447
```

Note: Only labels that have not been marked as Infusing, Given, Stopped, or Completed in BCMA may be Recycled, Cancelled, or Destroyed. Reprinted labels may be Recycled, Cancelled, or Destroyed.

7.5. Barcode ID – Return and Destroy (IV) [PSJI RETURN BY BARCODE ID]

The *Barcode ID – Return and Destroy (IV)* option allows the pharmacist to scan or enter the Bar Code ID from the specific IV label to recycle, cancel, or destroy those IV medications. This option will save the pharmacist time and assure that the correct labels are returned or destroyed.

Example: Entering Barcode ID for Returns and Destroyed Medications

```
Select IV Menu Option: Barcode ID - Return and Destroy (IV)
Enter action to take (Recycle/Cancel/Destroy): ?
Enter a code from the list.
     Select one of the following:
                   RECYCLE
                   CANCEL
          C
                    DESTROY
Enter action to take (Recycle/Cancel/Destroy): <Enter> RECYCLE
Scan Barcode to Recycle: 730V79
... Invalid ID number. Please try again.
Scan Barcode to Recycle: 739V81
PSJPATIENT1, ONE
POTASSIUM CHLORIDE XXXXXXXXXX 40 MEQ
MULTIVITAMIN 10 ML
DEXTROSE 10% 1000 ML
Recycle: 739V81// <Enter>
...Done!
Scan Barcode to Recycle:
```

8. Output Options

8.1. Unit Dose

Most of the Output Options are located under the *Reports Menu* option on the *Unit Dose Medications* menu. The other reports are located directly on the *Unit Dose Medications* menu.

8.1.1. PAtient Profile (Unit Dose) [PSJU PR]

The *PAtient Profile (Unit Dose)* [PSJU PR] option allows a user to print a profile (list) of a patient's orders for the patient's current or last (if patient has been discharged) admission, by group (**G**), ward (**W**), clinic (**C**), or patient (**P**). When group is selected, a prompt to select by ward group (**W**) or clinic group (**C**) displays. If the user's terminal is selected as the printing device, this option will allow the user to select any of the printed orders to be shown in complete detail, including the activity logs, if any.

The *PAtient Profile (Unit Dose)* [PSJU PR] option also allows for viewing a list of clinic orders. New clinic orders cannot be created. Clinic orders are displayed separately from non-clinic orders.

Example: Patient Profile

```
Select Unit Dose Medications Option: PAtient Profile (Unit Dose)
Select by GROUP (G), WARD (W), CLINIC (C), or PATIENT (P): P Patient <Enter>
Select PATIENT: PSJPATIENT1, ONE 000-00-0001 08/18/20 1 EAST
Select another PATIENT: <Enter>
SHORT, LONG, or NO Profile? SHORT// <Enter> SHORT
Show PROFILE only, EXPANDED VIEWS only, or BOTH: PROFILE// <Enter>
Select PRINT DEVICE: <Enter> NT/Cache virtual TELNET terminal
              UNIT DOSE PROFILE 09/13/00 16:20
              SAMPLE HEALTHCARE SYSTEM
PSJPATIENT1,ONE Ward: 1 EAST
PID: 000-00-0001 Room-Bed: B-12
DOB: 08/18/20 (80)
                                      Ht(cm): ____ (____
Wt(kg): ____ (____
  Sex: MALE
                                         Admitted: 05/03/00
   Dx: TESTING
 CrCL: <Not Found>
                                        BSA (m2): _
Allergies: No Allergy Assessment
-----ACTIVE---
    AMPICILLIN CAP
       Give: 500MG PO QID
                                         C 09/07 09/21 A NF
 C 03/09 03/10 N
  2 CEFAZOLIN INJ
       Give: 2GM/2VIAL IVPB 3ID
      ---- RECENTLY DISCONTINUED/EXPIRED (LAST 24 HOURS) ------
  3 CEFAZOLIN INJ
                                         C 03/03 03/09 DE
       Give: 1GM/1VIAL IVPB 3ID
View ORDERS (1-3): 1
```

```
Patient: PSJPATIENT1,ONE
                                             Status: ACTIVE
Orderable Item: AMPICILLIN CAP
 Instructions:
Dosage Ordered: 500MG
                                            Start: 09/07/00 15:00
     Duration:
    Med Route: ORAL (PO)
                                              Stop: 09/21/00 24:00
 Schedule Type: CONTINUOUS
     Schedule: QID
  Admin Times: 01-09-15-20
     Provider: PSJPROVIDER,ONE [w]
                                        Units Units Inactive U/D Disp'd Ret'd Date
Dispense Drugs
AMPICILLIN 500MG CAP
                                         1 0 0
ORDER NOT VERIFIED
Self Med: NO
Entry By: PSJPROVIDER, ONE
                                                   Entry Date: 09/07/00 13:37
```

8.1.2. Reports Menu [PSJU REPORTS]

The *Reports Menu* option contains various reports generated by the Unit Dose package. All of these reports are <u>QUEUABLE</u>, and it is <u>strongly suggested</u> that these reports be queued when run.

Example: Reports Menu

```
Select Unit Dose Medications Option: REPorts Menu

Select Reports Menu Option: ?

7 7 Day MAR
14 14 Day MAR
24 24 Hour MAR
AP1 Action Profile #1
AP2 Action Profile #2
AUthorized Absence/Discharge Summary
Extra Units Dispensed Report
Free Text Dosage Report
INpatient Stop Order Notices
Medications Due Worksheet
Patient Profile (Extended)
```

8.1.2.1. 24 Hour MAR [PSJU 24H MAR]

The 24 Hour MAR option creates a report that can be used to track the administration of a patient's medications over a 24-hour period. The 24 Hour MAR report includes:

- Date/time range covered by the MAR using a four-digit year format
- Institution Name
- Ward/Clinic*
- Patient demographic data
- Time line
- Information about each order

^{*}For Outpatients receiving Inpatient Medication orders in an appropriate clinic.

The order information consists of:

- Order date
- Start date
- Stop date
- Schedule type (a letter code next to the administration times)
- Administration times (will be blank if an IV order does not have a schedule)
- Drug name
- Strength (if different from that indicated in drug name)
- Medication route abbreviation
- Schedule
- Verifying pharmacist's and nurse's initials

The MAR is printed by group (G), ward (W), clinic (C), or patient (P). When group is selected, a prompt to select by ward group (W) or clinic group (C) displays. If the user chooses to print by patient, the opportunity to select more than one patient will be given. The system will keep prompting, "Select another PATIENT:". If a caret (^) is entered, the user will return to the report menu. When all patients are entered, press **Enter>** at this prompt to continue.



Note: If the user chooses to select by ward, administration teams may be specified and the MAR may be sorted by administration team, and then by room-bed or patient name. The default for the administration team is ALL and multiple administration teams may be entered. If selecting by ward group, the MAR may be sorted by room-bed or patient name. When the report is printed by clinic or clinic group, and the order is for an outpatient, the report leaves Room/Bed blank.

When selecting by Ward, Ward Group, Clinic, or Clinic Group, the following prompts are included. All orders for a patient are grouped together by the patient's name, regardless of location.

Select by Ward:

```
Select by GROUP (G), WARD (W), CLINIC (C), or PATIENT (P): WARD

Include Clinic Orders?
```

Entering **YES** for Clinic Orders prints both ward and clinic orders for patients on a ward. Entering **NO** for Clinic Orders prints only the ward orders.

Select by Ward Group:

```
Select by GROUP (G), WARD (W), CLINIC (C), or PATIENT (P): GROUP
Select by WARD GROUP (W) or CLINIC GROUP (C): WARD
Include Clinic Orders?
```

Entering **YES** for Clinic Orders prints both ward and clinic orders for patients in a Ward Group. Entering **NO** for Clinic Orders prints only the ward orders for patients in a Ward Group.

Select by Clinic:

```
Select by GROUP (G), WARD (W), CLINIC (C), or PATIENT (P): CLINIC

Include Ward Orders?
```

Entering **YES** for Ward Orders prints both clinic and ward orders for patients in a clinic. Entering **NO** for Ward Orders prints only the clinic orders.

Select by Clinic Group:

```
Select by GROUP (G), WARD (W), CLINIC (C), or PATIENT (P): GROUP
Select by WARD GROUP (W) or CLINIC GROUP (C): CLINIC
Include Ward Orders?
```

Entering **YES** for Ward Orders prints both clinic and ward orders for patients in a Clinic Group. Entering **NO** for Ward Orders prints only the clinic orders for patients in a Clinic Group.

There are six medication choices. The user may select multiple choices of medications to be printed on the 24 Hour MAR. Since the first choice is ALL Medications, the user will not be allowed to combine this with any other choices. The default choice is "Non-IV Medications only" if:

- 1. The MAR ORDER SELECTION DEFAULT parameter was not defined.
- 2. Selection by Ward group.
- 3. Selected by patients and patients are from different wards.

The MAR is separated into two sheets. The first sheet is for continuous medications and the second sheet is for One-time and PRN medications. When the 24 Hour MAR with orders is run, both sheets will print for each patient, even though the patient might only have one type of order. The user can also print blank MARs and designate which sheets to print. The user can print continuous medication sheets only, PRN sheets only, or both. The blank MARs contain patient demographics, but no order data. Order information can be added manually or with labels.

Each sheet of the 24 Hour MAR consists of three parts:

- 1. The top part of each sheet contains the patient demographics.
- 2. The main body of the MAR contains the order information and an area to record the medication administration.
 - a. The order information prints on the left side of the main body, and is printed in the same format as on labels. Labels can be used to add new orders to this area of the MAR (Labels should <u>never</u> be placed over order information already on the MAR). Renewal dates can be recorded on the top line of each order.

- b. The right side of the main body is where the actual administration is to be recorded. It is marked in one-hour increments for simplicity.
- 3. The bottom of the form allows space for signatures/titles, initials for injections, allergies, injection sites, omitted doses, reason for omitted doses, and initials for omitted doses.

At the "Enter START DATE/TIME for 24 Hour MAR:" prompt, indicate the date and the time of day, in military time, the 24 Hour MAR is to start, including leading and trailing zeros. The time that is entered into this field will print on the 24 Hour MAR as the earliest time on the time line. If the time is not entered at this prompt, the time will default to the time specified in the ward parameter, "START TIME OF DAY FOR 24 HOUR MAR:". If the ward parameter is blank, then the time will default to 0:01 a.m. system time.

Please keep in mind that the MAR is designed to print on stock 8 ½" by 11" paper at 16 pitch (6 lines per inch).



Note: It is strongly recommended that this report be queued to print at a later time.

Example: 24 Hour MAR Report

```
Select Reports Menu Option: 24 24 Hour MAR
Select the MAR forms: 3// ?
     Select one of the following:
         Print Blank MARs only
Print Non-Blank MARs only
                  Print both Blank and Non-Blank MARs
Select the MAR forms: 3// <Enter> Print both Blank and Non-Blank MARs
Enter START DATE/TIME for 24 hour MAR: 090700@1200 (SEP 07, 2000@12:00)
Select by GROUP (G), WARD (W), CLINIC (C), or PATIENT (P): PATIENT <Enter>
Select PATIENT:
                  PSJPATIENT1,ONE
                                       000-00-0001 08/18/20 1 EAST
Select another PATIENT: <Enter>
Enter medication type(s): 2,3,6// ?
1. All medications
2. Non-IV medications only
3. IVPB (Includes IV syringe orders with a med route of IV or IVPB.
         All other IV syringe orders are included with non-IV medications).
5. TPNs
6. Chemotherapy medications (IV)
A combination of choices can be entered here except for option 1.
e.g. Enter 1 or 2-4,5 or 2.
Enter medication type(s): 2,3,6// 1
Select PRINT DEVICE: 0;132 NT/Cache virtual TELNET terminal
```

	INUOUS		T ARE SYSTE	M				24	Н	OUF	R M	AR				09	/07	/20	00										11:59
01111					!						TAT	eia'	h+	(ka	١:			(Pr:	ınt	ed	on	U.O.C	9/20 •: 1	/20 EA	00 st	16:15
	PID:	000	JPATIENT1 -00-0001	DOB:	08/18	3/1920	(80)			Н	eig!	ht	(cm):			(_			_ /		1	Root	n-Be	ed:	B-1	2	
	Sex:	MAL	E	Dx:	TEST	ING																Adı	mit	ted	0.5	03	/20	00	13:29
777			Found>			7 DD						В	SA	(m2):			-											
Alle.	rgies.	NO	Allergy A		Admin		•																						
Orde	r Sta	rt	Stop		Times	1	2 1	3 1	4	15	16	17	18	19	20	21	22	23	24	01	02	03	04	05	06	07	80	09	10 11
	- 1		1																										
			1																										
	•																												
	ı		1																										
	1																												
	'		1																										
S	IGNATU	RE/TI	TLE		INIT	:								N S				ME:	D/D(OSE	OM:	ITT:	ED		RE	ASO	N		INIT
				-		 				- 1				RI			- 1							- -				- -	
				-						- j	or	LE:	FT	(L)			´							- -				- -	
				-						-	1.	DE:	LTO	ID EN										- -				- -	i
				-										IEN ! CR			-							- -				- -	
				-										AL										- -				- -	
j				-		İ				- j	5.	TH	IGH				j							- j -				- j -	i
				-																				- -				- -	
1				-						-		N=1	NOT	Ef		C1V	e I							- -				- [-	

PSJPATIENT1,ONE	000-00-0001	Room-Bed: B-12			VA FORM 10-2	2970
ONE-TIME/PRN SHEET SAMPLE HEALTHCARE SYSTEM			09/07/2000	Printed on	09/20/2000	
Name: PSJPATIENT1,OI PID: 000-00-0001 DO: Sex: MALE D: CrCL: <not found=""> Allergies: No Allergy Asse</not>	x: TESTING		(kg):((cm):() Ro	Loc: 1 EAST com-Bed: B-12 d: 05/03/2000	
Order Start Stop	Admin Times 12	13 14 15 16 17 18	3 19 20 21 22 23	24 01 02 03 04 0	05 06 07 08 09 3	10 11
I I						
SIGNATURE/TITLE	INIT ALLERGI	Indicate F or LEFT (I 1. DELTOII 2. ABDOMEN 3. ILIAC (4. GLUTEAI 5. THIGH PRN: E=Effe	RIGHT (R)	DOSE OMITTED	REASON II	NIT

PSJPATIENT1,ONE	00	10-00-	0001		-Bed OUR M		12			ng	/07/20	100	12:00	thr			RM 10. 8/2000	
SAMPLE HEALTHCARE SYSTEM Name: PSJPATIENT1,ONE PID: 000-00-001 DOB: 08	3/18/1920) (80))	2 I II	JOK IVI	Wei				_ (Pr	inted	on	09/2	8/2000 0/2000 AST 12 3/2000	16
Sex: MALE Dx: TE							_							Admi	ted:	05/0	3/2000	13
CrCL: <not found=""> llergies: No Allergy Assessmen</not>	nt AD	DR:					BSA (m2):		_								
		P	Admin															
rder Start Stop			Times 1	.2 13	14 1	5 16 .	 17 18	19 2	20 21 :		24 0.	L 02	03 04 			J8 09 	10 11	
 09/07 09/07 15:00 09/21/00 24: MMPICILLIN CAP		1 9			1	5		2	20		0:	l.				09		
Give: 500MG PO QID		2	20															
RPH: PI	RN: _																	
09/07 09/07 15:00 09/14/00 16	5:54(A911		9		1						0:					09		
in 0.9% NACL 100 ML IVPB QID					_	5		2	.0		0.	L				0,5		
See next label for continuation THIS IS AN INPATIENT IV EXAMPLE																		
HIO 10 AN INFAILMI IV BANK BE	_		į															
			į															
RPH: PI	L RN:																	
YDROCORTISONE CREAM, TOP			L7	ı														
YDROCORTISONE CREAM, TOP			 17	I														
YDROCORTISONE CREAM, TOP ive: 1% TOP QDAILY RPH: PI	[RN: _	c 1 	' 	 		 	 	 		 	 		 	 	 	 	 	
YDROCORTISONE CREAM, TOP (ive: 1% TOP QDAILY RPH: PI	E RN: _ 2:50 (A91	c 1		****	 	 ****	 ****	 ****	 - - - - - - - - -	 ****	 ****	 	 ****	 ****	 ****	 ****	 ****	
YDROCORTISONE CREAM, TOP ive: 1% TOP QDAILY RPH: PI RPH: PI 9/07 09/07 17:00 09/07/00 12 ETHYLPREDNISOLNE INJ ive: 500MG IV Q12H	I RN: _ 2:50 (A91	c 1 (111)			1	 ****	1	1	- - - - -		1			1	1	1	1 1	
MYDROCORTISONE CREAM, TOP Hive: 1% TOP QDAILY RPH: PI R	I RN: _ 2:50 (A91	c 1	. 09		1	1	1	1			1			1	1	1	1 1	
YDROCORTISONE CREAM, TOP ive: 1% TOP QDAILY RPH: PI RPH: PI 9/07 09/07 17:00 09/07/00 12 ETHYLPREDNISOLNE INJ ive: 500MG IV Q12H	I RN: _ 2:50 (A91 E MLV RN:	c 1	. 09		1	1	1	1			1			1	1	1	1 1	
YDROCORTISONE CREAM, TOP Live: 1% TOP QDAILY RPH: PI P/O7 09/07 17:00 09/07/00 12 ETHYLPREDNISOLNE INJ Live: 500MG IV Q12H HIS IS AN INPATIENT IV EXAMPLE RPH: N	I RN: _ 2:50 (A91 E MLV RN:	c 1	. 09		1	1	1	1			1			1	1	1	1 1	
YDROCORTISONE CREAM, TOP ive: 1% TOP QDAILY RPH: P1	E RN: _ 2:50 (A91 E MLV RN: 	c 1	09		1	1	1	1			1			1	1	1	1 1	
YDROCORTISONE CREAM, TOP ive: 1% TOP QDAILY RPH: PI 9/07 09/07 17:00 09/07/00 12 ETHYLPREDMISOLME INJ ive: 500MG IV 012H HIS IS AN INPATIENT IV EXAMPLE RPH: M 9/07 09/07 17:00 09/07/00 12 ETHYLPREDMISOLME INJ	E RN: _ 2:50 (A91 E MLV RN: 	c 1	09		1	1	1	1			1			1	1	1	1 1	
YDROCORTISONE CREAM, TOP ive: 1% TOP QDAILY RPH: PI	C RN: _ 2:50 (A91	c 1	09		1	1	1	1			1			1	1	1	1 1	
ZPROCORTISONE CREAM, TOP Live: 1% TOP QDAILY RPH: PI 2/07 09/07 17:00 09/07/00 12 ETHYLPREDNISOLNE INJ Live: 500MG IV Q12H HIS IS AN INPATIENT IV EXAMPLE RPH: N 2/07 09/07 17:00 09/07/00 12 ETHYLPREDNISOLNE INJ Live: 1000MG IV QDAILY	C RN: _ 2:50 (A91	c 1	09		1	1	1	1			1			1	1	1	1 1	
YDROCORTISONE CREAM, TOP ive: 1% TOP QDAILY RPH: PI	C RN: _ 2:50 (A91	c 1	09	****	**** ****	1	**** **** SITES	**** **** 		**** ****	1	****		****	1	1	1 1	
YDROCORTISONE CREAM, TOP ive: 1% TOP QDAILY RPH: PI 9/07 09/07 17:00 09/07/00 12 ETHYLPREDMISOLME INJ ive: 500MG IV Q12H HIS IS AN INPATIENT IV EXAMPLE 8/9/07 09/07 17:00 09/07/00 12 ETHYLPREDMISOLME INJ ive: 1000MG IV QDAILY HIS IS AN INPATIENT IV EXAMPLE RPH: M	E RN:	c 1	09 21 17	****	**** INJEC	**** **** **** TION ;	**** **** SITES 	**** 		**** ****	**** 	****		****	**** 	1	**** ****	
YDROCORTISONE CREAM, TOP ive: 1% TOP QDAILY RPH: PI 9/07 09/07 17:00 09/07/00 12 ETHYLPREDNISOLNE INJ ive: 500MG IV Q12H HIS IS AN INPATIENT IV EXAMPLE ETHYLPREDNISOLNE INJ ive: 1000MG IV QDAILY HIS IS AN INPATIENT IV EXAMPLE ETHYLPREDNISOLNE INJ ive: 1000MG IV QDAILY HIS IS AN INPATIENT IV EXAMPLE RPH: M	E RN:	c 1	09 21 17	**** ****	**** INJEC	**** **** te RI' T (L)	**** **** SITES	**** 		**** ****	**** 	****		****	**** 	1	**** ****	
YDROCORTISONE CREAM, TOP ive: 1% TOP QDAILY RPH: PI 9/07 09/07 17:00 09/07/00 12 ETHYLPREDMISOLME INJ ive: 500MG IV Q12H HIS IS AN INPATIENT IV EXAMPLE 8/9/07 09/07 17:00 09/07/00 12 ETHYLPREDMISOLME INJ ive: 1000MG IV QDAILY HIS IS AN INPATIENT IV EXAMPLE RPH: M	E RN:	c 1	09 21 17	**** ****	**** INJEC	**** **** te RI' T (L)	**** **** SITES	**** 		**** ****	**** 	****		****	**** 	1	**** ****	
YDROCORTISONE CREAM, TOP ive: 1% TOP QDAILY RPH: PI 9/07 09/07 17:00 09/07/00 12 ETHYLPREDMISOLINE INJ ive: 500MG IV Q12H HIS IS AN INPATIENT IV EXAMPLE 8/9/07 09/07 17:00 09/07/00 12 ETHYLPREDMISOLINE INJ ive: 1000MG IV QDAILY HIS IS AN INPATIENT IV EXAMPLE RPH: M	E RN:	c 1	09 21 17	****	**** **** injec LEF DEL	**** **** **** TION ;	**** **** SITES GHT (**** 		**** ****	**** 	****		****	**** 	1	**** ****	
YDROCORTISONE CREAM, TOP ive: 1% TOP QDAILY RPH: PI 9/07 09/07 17:00 09/07/00 12 ETHYLPREDMISOLINE INJ ive: 500MG IV Q12H RPH: M 9/07 09/07 17:00 09/07/00 12 ETHYLPREDMISOLINE INJ ive: 1000MG IV QDAILY HIS IS AN INPATIENT IV EXAMPLE RPH: M RPH: M	E RN:	c 1	09 21 17	****	**** **** injec ****	**** **** SITES GHT (**** 		**** ****	**** 	****		****	**** 	1	**** ****	 	
YDROCORTISONE CREAM, TOP Hive: 1% TOP QDAILY RPH: PI 19/07 09/07 17:00 09/07/00 12 HIVE SOUNG IV Q12H HIS IS AN INPATIENT IV EXAMPLE RPH: N 19/07 09/07 17:00 09/07/00 12 HIVE SOUNG IV QDAILY HIS IS AN INPATIENT IV EXAMPLE RPH: N RPH: N	E RN:	c 1	09 21 17	****	INJEC	****	**** **** GHT (**** 		**** ****	**** 	****		****	**** 	1	**** ****	
19/07 09/07 17:00 09/07/00 12 IETHYLPREDNISOLNE INJ Sive: 500MG IV Q12H HIS IS AN INPATIENT IV EXAMPLE RPH: N 19/07 09/07 17:00 09/07/00 12 IETHYLPREDNISOLNE INJ Sive: 1000MG IV QDAILY HIS IS AN INPATIENT IV EXAMPLE RPH: N	E RN:	c 1	09 21 17	**** **** 1 1 1 2 3 4 5 PRN	**** **** injec Ler Del Abd Ili Thi	**** **** te RIC f (L) rOID OMEN AC CR. TEAL GH Effec	**** **** SITES GHT (***** 		**** **** 	**** 	****		****	**** 	1	**** ****	

ONE-TI SAMPL N P	ME/P E HE Iame: ID:	ALTHC PSJI 000-	EET ARE SYS PATIEN 00-0003	STEM T1,ON: 1 DOB	E : 08/18,	/1920	(80)	24	пооі	PC IVIA	TLC.							Pri	nted	no f	ı	09/	2.0/	2000	11:59 16:15
Cr	CL:	<not< th=""><th>Found></th><th>7 0000</th><th>amont</th><th>ורוע</th><th></th><th></th><th></th><th>BSA</th><th>A (m2)</th><th>: _</th><th></th><th></th><th></th><th></th><th></th><th>1</th><th>Aam:</th><th>ltte</th><th>ea:</th><th>05/</th><th>03/</th><th>2000</th><th>13:29</th></not<>	Found>	7 0000	amont	ורוע				BSA	A (m2)	: _						1	Aam:	ltte	ea:	05/	03/	2000	13:29
Order	Sta	rt rt	Stop	ABBCB	Admir Times	ועה פ		14	15	16	17 18	19	20 2	21 2:	2 23	24	01	02	03	04	05	06	07	08 09	10 11
	I																								
	 I																								
	·																								
	Ī																								
	ı		1																						
SI	GNAT	URE/T	ITLE		INIT 	AL	LERGIE	s			CTION				MED	/DC	SE	OMI'	TTEI	 > 		REA	ASON	 -	INIT
											ate R)						j				-	
									0:	r LE	FT (I	,)												-	
									2	. AE	ELTOID	I												-	
ļ									3	. II	JIAC C	REST	Т	j						İ				j -	i
									4	. GI	UTEAL ITGH													-	
									PRI	N: E	E=Effe	ctiv	ve											-	
						1					N=Not												 	- 1	
DQ.T	DATT	ENT1	ONE		000-00-					 d: F						Т	.дст							10-5	

8.1.2.2. 7 Day MAR [PSJU 7D MAR]

The 7 Day MAR option creates a report form that can be used to track the administration of patients' medications.

The 7 Day MAR report includes:

- Date/time range covered by the MAR using a four-digit year format
- Institution Name
- Ward/Clinic*
- Patient demographic data
- Time line
- Information about each order

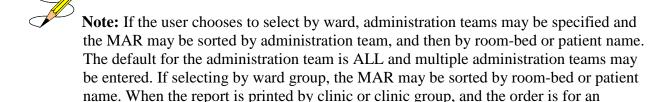
The order information consists of:

- Order date
- Start date
- Stop date
- Schedule type (a letter code next to the administration times)
- Administration times (will be blank if an IV order does not have a schedule)
- Drug name
- Strength (if different from that indicated in drug name)

outpatient, the report leaves Room/Bed blank.

- Medication route abbreviation
- Schedule
- Verifying pharmacist's and nurse's initials

The MAR is printed by group (G), ward (W), clinic (C), or patient (P). When group is selected, a prompt to select by ward group (W) or clinic group (C) displays. If the user chooses to print by patient, the opportunity to select more than one patient will be given. The system will keep prompting, "Select another PATIENT:". If a caret $(^{\wedge})$ is entered, the user will return to the report menu. When all patients are entered, press <Enter> at this prompt to continue.



When selecting by Ward, Ward Group, Clinic, or Clinic Group, the following prompts are included. All orders for a patient are grouped together by the patient's name, regardless of location.

Select by Ward:

```
Select by GROUP (G), WARD (W), CLINIC (C), or PATIENT (P): WARD

Include Clinic Orders?
```

Entering **YES** for Clinic Orders prints both ward and clinic orders for patients on a ward. Entering **NO** for Clinic Orders prints only the ward orders.

^{*}For Outpatients receiving Inpatient Medication orders in an appropriate clinic.

Select by Ward Group:

```
Select by GROUP (G), WARD (W), CLINIC (C), or PATIENT (P): GROUP
Select by WARD GROUP (W) or CLINIC GROUP (C): WARD
Include Clinic Orders?
```

Entering **YES** for Clinic Orders prints both ward and clinic orders for patients in a Ward Group. Entering **NO** for Clinic Orders prints only the ward orders for patients in a Ward Group.

Select by Clinic:

```
Select by GROUP (G), WARD (W), CLINIC (C), or PATIENT (P): CLINIC

Include Ward Orders?
```

Entering **YES** for Ward Orders prints both clinic and ward orders for patients in a clinic. Entering **NO** for Ward Orders prints only the clinic orders.

Select by Clinic Group:

```
Select by GROUP (G), WARD (W), CLINIC (C), or PATIENT (P): GROUP
Select by WARD GROUP (W) or CLINIC GROUP (C): CLINIC
Include Ward Orders?
```

Entering **YES** for Ward Orders prints both clinic and ward orders for patients in a Clinic Group. Entering **NO** for Ward Orders prints only the clinic orders for patients in a Clinic Group.

There are six medication choices. The user may select multiple choices of medications to be printed on the 7 Day MAR. Since the first choice is ALL Medications, the user will not be allowed to combine this with any other choices. The default choice is "Non-IV Medications only" if:

- 1. The MAR ORDER SELECTION DEFAULT parameter was not defined.
- 2. Selection by Ward group.
- 3. Selected by patients and patients are from different wards.

The 7 Day MAR option also allows the user to choose whether to print one of the two sheets, continuous, PRN, or both. The MAR is separated into two sheets. The first sheet is for continuous medications and the second sheet is for One-time and PRN medications. When the 7 Day MAR with orders is run, both sheets will print for each patient, even though the patient might only have one type of order. The user can also print blank MARs and designate which sheets to print. The user can print continuous medication sheets only, PRN sheets only, or both. The blank MARs contain patient demographics, but no order data. Order information can be added manually or with labels.

Each sheet of the 7 Day MAR consists of three parts:

1. The top part of each sheet contains the patient demographics.

- 2. The main body of the MAR contains the order information and an area to record the medication administration.
 - a. The order information prints on the left side of the main body, printed in the same format as on labels. Labels can be used to add new orders to this area of the MAR (Labels should <u>never</u> be placed over order information already on the MAR). Renewal dates can be recorded on the top line of each order.
 - b. The right side of the main body is where the actual administration is to be recorded. On the continuous medication sheet, the right side will be divided into seven columns, one for each day of the range of the MAR. Asterisks will print at the bottom of the columns corresponding to the days on which the medication is not to be given (e.g., Orders with a schedule of Q3D would only be given every three days, so asterisks would appear on days the medication should not be given).
- 3. The bottom of the form is designed to duplicate the bottom of the current CMR (VA FORM 10-2970), the back of the current PRN and ONE TIME MED RECORD CMR (VA FORM 10-5568d). The MAR is provided to record other information about the patient and his or her medication(s). It is similar to the bottom of the 24 Hour MAR, but lists more injection sites and does not allow space to list allergies.

For IV orders that have no schedule, ****** will print on the bottom of the column corresponding to the day the order is to expire. On the continuous medication sheet only, there might be additional information about each order under the column marked notes. On the first line, SM will print if the order has been marked as a self-med order. The letters HSM will print if the order is marked as a hospital supplied self-med. On the second line, WS will print if the order is found to be a ward stock item, CS will print if the item is a Controlled Substance and/or NF will print if the order is a non-formulary. If the order is printed in more than one block, the RPH and RN initial line will print on the last block.

The answer to the prompt, "Enter START DATE/TIME for 7 Day MAR:" determines the date range covered by the 7 Day MAR. The stop date is automatically calculated. Entry of <u>time</u> is not required, but if a time is entered with the date, only those orders that expire after the date and time selected will print. If no time is entered, all orders that expire on or after the date selected will print.

Please keep in mind that the MAR is designed to print on stock 8 ½" by 11" paper at 16 pitch (6 lines per inch).



Note: It is strongly recommended that this report be queued to print at a later time.

Example: 7 Day MAR Report

```
Select Reports Menu Option: 7 7 Day MAR
Select the MAR forms: 3// <Enter> Print both Blank and Non-Blank MARS

Select TYPE OF SHEETS TO PRINT: BOTH// <Enter>
Enter START DATE/TIME for 7 day MAR: 090700@1200 (SEP 07, 2000@12:00:00)

Select by GROUP (G), WARD (W), CLINIC (C), or PATIENT (P): PATIENT <Enter>
```

Select another PATIENT: <enter 2<="" medication="" th="" type(s):=""><th></th><th>09/07/2000 through 09/13/200</th></enter>		09/07/2000 through 09/13/200
SAMDLE HEALTHCARE SYSTEM	Weight (kg): 8/18/1920 (80) Height (cm): ESTING nt ADR:	Printed on 09/20/2000 16:1
		0 09/11 09/12 09/13 notes
		_
	::	:
	iiiii	
1 1		
SIGNATURE/TITLE INI	T INJECTION SITES	MED/DOSE OMITTED REASON INIT
	Indicate RIGHT (R) or LEFT (L)	
	(TM)	
	(IM) (SUB Q) 1.DELTOID 6. UPPER ARM	
	1.DELTOID 6. UPPER ARM 2.VENTRAL GLUTEAL 7. ABDOMEN	
	2.VENTRAL GLUTEAL 7. ABDOMEN 3.GLUTEUS MEDIUS 8. THIGH	
	4.MID(ANTERIOR) THIGH 9. BUTTOCK	
	5.VASTUS LATERALIS 10. UPPER BACK	
	PRN: E=Effective N=Not Effective	

PSJPATI	IENT1,ONE		000-	-00-0001 Ro	om-Bed:	B-12			VF	A FORM 10-	-2970
PID: Sex:	LE HEALTHO : PSJPAT: : 000-00-	CARE SYSTEM	: 08/18/ : TESTI	/1920 (80) NG		(kg):	()	09/07/2000 thm Printed on (Loc: Room-Bed Admitted: (09/20/2000	0 16:14
Order St	art	Stop							Stop		
								 	l		
	l										
DATE	TIME	MEDICAT:	ION/DOSI	E/ROUTE	INIT	F	REASON		RESULTS	TIME	INIT
İ					İ	ļ		j			ii
						ļ					
		! 				i				 	
						ļ					
						i					
[ļ					
						ļ					
STGNZ	ATURE/TIT	LE	 INIT	 т	NJECTIO	N SITES		 	SIGNATURE/TITLE		TNTT
				!							
				Indicate	RIGHT	(R) or I	LEFT (L)				
				 (IM)			(SUB Q)				
				1. DELTOID		6.	UPPER ARM				
				2. VENTRAL 3. GLUTEUS	GLUTEAL	7.	ABDOMEN				
				3. GLUTEUS 4. MID(ANTE							
				5. VASTUS I							
				PRN: E=Eff							

PSJPATIENT1,ONE	000-0	00-000	l Roc	om-Be	ed: B	-12								VA	FORM	10-5	5568d
CONTINUOUS SHEET SAMPLE HEALTHCARE SYSTEM Name: PSJPATIENT1,ONE PID: 000-00-0001 DOB: 08/18 Sex: MALE Dx: TESTI	NG))		AY MA Weigh Heig	nt (kg	m): _ d):		())			rinted Roo	d on Loc: om-Bed	09/20 1 EA 1: B-1)/2000 .ST .2	713/2000 16:14 0 13:29
Allergies: No Allergy Assessment Order Start Stop		Admin Times	00//	0.77	00/	n o	00/	0.0	00/1	1.0	00/	11	00/	1.0	00/1	2	notes
order Start Stop																	
09/07 09/07 15:00 09/21/00 24:00 AMPICILLIN CAP Give: 500MG PO QID	(A9111)		*****	1 -		 				 				- - -			
RPH: PI	RN:			- 		¦						 		¦-		¦	
09/07 09/07 15:00 09/14/00 16:54 AMPICILLIN 1 GM in 0.9% NACL 100 ML IVPB QID See next label for continuation	(A9111) C		*****	****				 				 		- - - -		 	
THIS IS AN INPATIENT IV EXAMPLE						[.		[[-			
RPH: PI R	N:		İ 	i		i		İ		i		i		i			
09/07 09/07 17:00 09/07/00 12:34 HYDROCORTISONE CREAM,TOP Give: 1% 0 QDAILY		17	****	****	****	****	****	****	****	****	****	****	****	****	****	**	
RPH: MLV	RN:													-			
09/07 09/07 17:00 09/07/00 12:50 METHYLPREDNISOLNE INJ GIVE: 500MG IV Q12H THIS IS AN INPATIENT IV EXAMPLE RPH: MLV	RN:	 09 21			 **** ****		 **** ****						-			****	
 09/07 09/07 17:00 09/07/00 12:50 METHYLPREDNISOLNE INJ	(A9111)			 ****	 ****	 ****	 ****			 ****	 ****			 ****	 ****	 ****	
Give: 1000MG IV QDAILY THIS IS AN INPATIENT IV EXAMPLE				 				ļ					.	 			
RPH: MLV		- 		l 	 	 	 			l 	 	 		 	 	·	
	IIT 	II						M	ED/DOS	SE OM	ITTED			REASOI	N 	II -	JIT
	Ir	ndicate	RIGHT	(R)	or LE	FT (L)					 					
	· (1 · 1. DE	M)			(:	SUB Q)					į				·	·i
	1. DE	ELTOID ENTRAL (GLUTEAL	Ĺ	7. Al	PPER . BDOME!	ARM N					 				.	
	2. VE																
	4. M] 5. VA PRN:	ASTUS LA E=Effe	ATERAL: ective	IS N=	10. U	PPER :	back					 					
PSJPATIENT1,ONE	000-00-000)1 Room							LAST	PAGE	: 1			VA	FORM	10-29	70

8.1.2.3. 14 Day MAR [PSJU 14D MAR]

The 14 Day MAR option is a report form that can be used to track the administration of patients' medications.

The 14 Day MAR includes:

- Date/time range covered by the MAR using a four-digit year format
- Institution Name
- Ward/Clinic*
- Patient demographic data
- Time line
- Information about each order

*For Outpatients receiving Inpatient Medication orders in an appropriate clinic.

The order information consists of:

- Order date
- Start date
- Stop date
- Schedule type (a letter code next to the administration times)
- Administration times (will be blank if an IV order does not have a schedule)
- Drug name
- Strength (if different from that indicated in drug name)
- Medication route abbreviation
- Schedule
- Verifying pharmacist's and nurse's initials

The MAR is printed by group (**G**), ward (**W**), clinic (**C**), or patient (**P**). When group is selected, a prompt to select by ward group (**W**) or clinic group (**C**) displays. If the user chooses to print by patient, the opportunity to select more than one patient will be given. The system will keep prompting, "Select another PATIENT:". If a caret (^) is entered, the user will return to the report menu. When all patients are entered, press **Enter>** at this prompt to continue.



Note: If the user chooses to select by ward, administration teams may be specified and the MAR may be sorted by administration team, and then by room-bed or patient name. The default for the administration team is ALL and multiple administration teams may be entered. If selecting by ward group, the MAR may be sorted by room-bed or patient name. When the report is printed by clinic or clinic group, and the order is for an outpatient, the report leaves Room/Bed blank.

When selecting by Ward, Ward Group, Clinic, or Clinic Group, the following prompts are included. All orders for a patient are grouped together by the patient's name, regardless of location.

```
Select by Ward:

Select by GROUP (G), WARD (W), CLINIC (C), or PATIENT (P): WARD

Include Clinic Orders?
```

Entering **YES** for Clinic Orders prints both ward and clinic orders for patients on a ward. Entering **NO** for Clinic Orders prints only the ward orders.

Select by Ward Group:

```
Select by GROUP (G), WARD (W), CLINIC (C), or PATIENT (P): GROUP
Select by WARD GROUP (W) or CLINIC GROUP (C): WARD
Include Clinic Orders?
```

Entering **YES** for Clinic Orders prints both ward and clinic orders for patients in a Ward Group. Entering **NO** for Clinic Orders prints only the ward orders for patients in a Ward Group.

Select by Clinic:

```
Select by GROUP (G), WARD (W), CLINIC (C), or PATIENT (P): CLINIC

Include Ward Orders?
```

Entering **YES** for Ward Orders prints both clinic and ward orders for patients in a clinic. Entering **NO** for Ward Orders prints only the clinic orders.

Select by Clinic Group:

```
Select by GROUP (G), WARD (W), CLINIC (C), or PATIENT (P): GROUP
Select by WARD GROUP (W) or CLINIC GROUP (C): CLINIC
Include Ward Orders?
```

Entering **YES** for Ward Orders prints both clinic and ward orders for patients in a Clinic Group. Entering **NO** for Ward Orders prints only the clinic orders for patients in a Clinic Group.

There are six medication choices. The user may select multiple choices of medications to be printed on the 14 Day MAR. Since the first choice is ALL Medications, the user will not be allowed to combine this with any other choices. The default choice is "Non-IV Medications only" if:

- 1. The MAR ORDER SELECTION DEFAULT parameter was not defined.
- 2. Selection by Ward group.
- 3. Selected by patients and patients are from different wards.

The *14 Day MAR* option allows the user to choose whether to print continuous, PRN, or both. The MAR is separated into two sheets. The first sheet is for continuous medications and the second sheet is for One-time and PRN medications. When the 14 Day MAR with orders is run, both sheets will print for each patient, even though the patient might only have one type of order. The user can also print blank MARs and designate which sheets to print. The user can print continuous medication sheets only, PRN sheets only, or both. The blank MARs contain patient demographics, but no order data. Order information can be added manually or with labels.

Each sheet of the MAR consists of three parts:

- 1. The top part of each sheet contains the patient demographics.
- 2. The main body of the MAR contains the order information and an area to record the medication administration.
 - a. The order information prints on the left side of the main body, printed in the same format as on labels. Labels can be used to add new orders to this area of the MAR (Labels should <u>never</u> be placed over order information already on the MAR). Renewal dates can be recorded on the top line of each order.

- b. The right side of the main body is where the actual administration is to be recorded. On the continuous medication sheet, the right side will be divided into 14 columns, one for each day of the range of the MAR. Asterisks will print at the bottom of the columns corresponding to the days on which the medication is not to be given (e.g., Orders with a schedule of Q3D would only be given every three days, so asterisks would appear on two days out of three).
- 3. The bottom of the MAR is provided to record other information about the patient and his or her medication(s). It is similar to the bottom of the 24-hour MAR, but lists more injection sites.

For IV orders that have no schedule, **** will print on the bottom of the column corresponding to the day the order is to expire. On the continuous medication sheet only, there might be additional information about each order under the column marked notes. On the first line, SM will print if the order has been marked as a self-med order. The letters HSM will print if the order is marked as a hospital supplied self-med. On the second line, WS will print if the order is found to be a ward stock item, CS will print if the item is a Controlled Substance and/or NF will print if the order is a non-formulary. If the order is printed in more than one block, the RPH and RN initial line will print on the last block.

The answer to the prompt, "Enter START DATE/TIME for 14 Day MAR:" determines the date range covered by the 14 Day MAR. The stop date is automatically calculated. Entry of time is not required, but if a time is entered with the date, only those orders that expire after the date and time selected will print. If no time is entered, all orders that expire on or after the date selected will print.

Please keep in mind that the MAR is designed to print on stock 8 ½" by 11" paper at 16 pitch (6 lines per inch).



Note: It is strongly recommended that this report be queued to print at a later time.

Example: 14 Day MAR Report

```
Select Reports Menu Option: 14 Day MAR
Select the MAR forms: 3// <Enter> Print both Blank and Non-Blank MARS

Select TYPE OF SHEETS TO PRINT: BOTH// <Enter>
Enter START DATE/TIME for 14 day MAR: 090700@1200 (SEP 07, 2000@12:00:00)

Select by GROUP (G), WARD (W), CLINIC (C), or PATIENT (P): PATIENT <Enter>

Select PATIENT: PSJPATIENT1,ONE 000-00-0001 08/18/20 1 EAST
Select another PATIENT: <Enter>
Enter medication type(s): 2,3,6// 1
Select PRINT DEVICE: 0;132 NT/Cache virtual TELNET terminal
```

	INUOUS	SHEET	Г				14 D	AY MA	R					09/	07/20	00 tl	hrougl	ı	
		HEALT	THCARE S	YSTEM										P	rinte	d on	09/2	0/200	0
13:29	Name: PID: Sex:	000-0		ONE DOB: 08/1 Dx: TEST) (8	0)	Weig Heig	ht (k ht (c	g): _ m): _		()	Ro Admi		d: B-	12	0
Aller	gies:			ssessment Admin	SEP														
order		rt 	Stop 	Times															notes
	l							 			 		 	 	 	 	 		
	I						 			 	 		 	 	 	 	 		
			I				 				 			 			 		
	SIGNA	TURE/1	 TITLE	INIT			 INJEC	TION	 SITES			M	ED/DO	SE OM	ITTED	·	REAS	ON	INIT
				 												'			
												1				'			
				 												· ·			

PSJPATI	ENT1,ONE		000-00	-0001 Room-Be	d: B-12			V	A FORM 10	-2970
SAMPI Name	e: PSJPAT	CARE SYSTEM	08/18/1		4 DAY MA	kg): ()	09/07/2000 thr Printed on (Loc:	9/20/2000 1 EAST	16:11
Sex:	MALE No Alle	Dx: ergy Assessm	TESTING	}	ergiio (′	Room-Bed: Admitted: (05/03/2000	13:29
Order St	art 	Stop				Order Sta	rt 	Stop		
l		I						I		
DATE	TIME	MEDICA	ATION/DO		INIT	REASON		RESULTS	TIME	INIT
[
İ		j			İ	İ				
		! 			 	 				
ii		İ			j	İ		i		
İ					ļ	ļ				
ii		j			j	j	j			ii
SIG	NATURE/T	ITLE	INIT	INJ	ECTION S	SITES	1	SIGNATURE/TIT	LE	INIT
i			i				- İ			ii
				Indicate R	IGHT (R) or LEFT (L)				
				(IM)		(SUB Q)				
				1. DELTOID		6. UPPER ARM				
i				2. VENTRAL GL	UTEAL	7. ABDOMEN				
ļ				3. GLUTEUS MEI		8. THIGH				
				4. MID(ANTERIO						
						10. UPPER BAC N=Not Effective				
1				FETTEC	cive i	N-NOC ELLECTIVE				

PSJPATIENT1,ONE	000-00-	0001	Room-	Bed:	B-1	2							V	A FOR	M 10	-5568	8d
CONTINUOUS SHEET SAMPLE HEALTHCARE SYSTEM Name: PSJPATIENT1,ONE PID: 000-00-0001 DOB: 08/1 Sex: MALE Dx: TEST Allergies: No Allergy Assessment	ING	0)			AY MA Weigh Heigh	nt (kg	m):		(!)	Pr	inted Roo	on Loc: m-Bed	09/20 1 EAS : B-1	/2000 ST 2	20/2000 16:11 13:29
Order Start Stop		Admin Times		08	09	10	11	12	13	14	15	16	17	18	19	20	notes
09/07 09/07 15:00 09/21/00 24:00 AMPICILLIN CAP Give: 500MG PO QID	(A9111) C		* * * * * * * * 	 	 	 	 		 	 	 	 	 	 		 	
RPH: PI	RN:	 	 	 	 	 	 		 	 	 	 	 	 	 	 	
09/07 09/07 15:00 09/14/00 16:54 AMPICILLIN 1 GM in 0.9% NACL 100 ML IVPB QID See next label for continuation	(A9111) C	01 09 15 20	* * * * * * * * 	 	 	 			 	I ———	 * * * * * * * *	* * * * * * * * * * * * * * * *	 * * * * * * * *	 * * * * * * * *	* * * * * * * *	 * * * * * * * *	
THIS IS AN INPATIENT IV EXAMPLE			 I	 I	 I	 I			 I	 I		 I	 I	 I			 I
INIO 13 AN INFAILENI IV EARNELE		 		 	 						 			 		 	
RPH: PI	RN:			 	 						 			 			
09/07 09/07 17:00 09/07/00 12:34 HYDROCORTISONE CREAM, TOP Give: 1% 0 QDAILY		 17 	 ****	 ****	 ****	 ****	 **** 	****	 * * * *	 ****	 ****	 * * * *	 * * * *	 ****		 ****	
RPH: MLV	RN:	İ	İ	İ	İ	İ	İ i		İ	İ	İ	İ	İ	İ	İ	İ	İ
09/07 09/07 17:00 09/07/00 12:50 METHYLPREDNISOLNE INJ Give: 500MG IV Q12H THIS IS AN INPATIENT IV EXAMPLE RPH: MLV	C RN:	 09 21 	1	 **** ***		 **** ****	 **** ***					 **** ****			1		
09/07 09/07 17:00 09/07/00 12:50	(A9111)		 		 	 			 	 	 	 ****	 	 ****	 ****	 	
METHYLPREDNISOLNE INJ Give: 1000MG IV QDAILY THIS IS AN INPATIENT IV EXAMPLE RPH: MLV						 			 	 		 	 	 			
	INIT		TNJEC	TTON :	STTES				 MED/1	DOSE (' MTTTT	 ED	' 	 REA	SON		' INIT
	i	 Indicat					(L)	- 					- -			- -	
		(IM)				(SUB	Q)						- ·			-	
	1.	DELTOID VENTRAL	GLUTI	EAL	6. 7.	UPPE:	R ARM MEN						- -			-	
	3. 4.	MID(ANT	ERIOR) THI	GH 9.	BUTT	OCK	 					- : - :	 		-	
	PR												- i			-	
PSJPATIENT1,ONE	000-00-00	01 Roc	m-Bed	: B-1	2				L	AST P	AGE:	1		VA	FORM	10-29	70

8.1.2.4. Action Profile #1 [PSJU AP-1]

The Action Profile #1 [PSJU AP-1] option creates a report form that contains all of the active inpatient medication orders for one or more patients. These patients may be selected by ward group (**G**), ward (**W**), or patient (**P**). If selection by ward is chosen, the administration teams may be specified. The default for the administration team is ALL and multiple administration teams may be entered. If selecting by ward or ward group, the profile may be sorted by patient name or room-bed. Entering a Ward Group of ^OTHER will automatically sort by patient and print a report for Outpatients that are receiving Inpatient Medications and that meet the report parameters. If the user chooses to run this option by patient, the opportunity is given to select as many patients as needed, but only those that have active orders will print.

The Action Profile #1 [PSJU AP-1] option also allows for viewing a list of clinic orders. New clinic orders cannot be created. Clinic orders are displayed separately from non-clinic orders.

There are six medication choices. The user may select multiple choices of medications to be printed on the Action Profile #1 report. Since the first choice is ALL Medications, the user will not be allowed to combine this with any other choices. The default choice is "Non-IV Medications only" if:

- 1. The MAR ORDER SELECTION DEFAULT parameter was not defined.
- 2. Selection by Ward group.
- 3. Selected by patients and patients are from different wards.

The form is printed so the attending provider will have a method of periodically reviewing these active medication orders.

Also on this profile, the provider can renew, discontinue, or not take any action regarding the active orders for each patient. A new order will be required for any new medication prescribed or for any changes in the dosage or directions of an existing order. If no action is taken, a new order is not required.

It is recommended that the action profiles be printed on two-part paper, if possible. Using two-part paper allows a copy to stay on the ward and the other copy to be sent to the pharmacy.



Note: This report uses a four-digit year format.

Example: Action Profile #1 Report

```
Select Reports Menu Option: AP1 Action Profile #1
Select by WARD GROUP (G), WARD (W), or PATIENT (P): Patient <Enter>
Select PATIENT: PSJPATIENT1, ONE
                                   000-00-0001 08/18/20 1 EAST
Select another PATIENT: <Enter>
Enter medication type(s): 2,3,6// 1
...this may take a few minutes...(you should QUEUE this report)...
Select PRINT DEVICE: <Enter> NT/Cache virtual TELNET terminal
Enter RETURN to continue or '^' to exit: <Enter>
                         UNIT DOSE ACTION PROFILE #1
                                                           09/11/2000 11:01
                          SAMPLE HEALTHCARE SYSTEM
                      (Continuation of VA FORM 10-1158)
  This form is to be used to REVIEW/RENEW/CANCEL existing active medication
orders for inpatients. Review the active orders listed and beside each order
circle one of the following:
                             R - to RENEW the order
                             D - to DISCONTINUE the order
                             N - to take NO ACTION (the order will remain
                                 active until the stop date indicated)
  A new order must be written for any new medication or to make any changes
in dosage or directions on an existing order.
PSJPATIENT1,ONE Ward: 1 EAST PID: 000-00-0001 Room-Bed: B-12
                                                    Ht(cm): _
   DOB: 08/18/1920 (80)
                                                    Wt(ka):
```

		MALE TESTING		A	dmi	itted:	05/03	/2000
Cr	CL:	<not found=""></not>		E	SA	(m2):		_
Alle		es: No Allergy Assessme	nt					
		DR: 						
No.	Acti	ion Drug						Status/Info
			A C T					
1 R	DN	AMPICILLIN 1 GM in 0.9% NACL 100 ML	OTC		C	09/07	09/14	A
		Special Instructions		AN INPATIEN	T I	IV EXAM	MPLE	
2	D D	N AMDICILIAN CAD			a	00/07	00/01	7.
2	R D	N AMPICILLIN CAP Give: 500MG PO QID			C	09/07	09/21	A
3	R D	N HYDROCORTISONE CREAM	,TOP		C	09/07	09/21	A
4	R D	Give: 1% TOP QDAILY N MULTIVITAMINS 5 ML			С	09/07	09/12	Α
-	2	in 0.9% NACL 1000 ML	20 ml/hr		Ū	05,0,	05,12	
_	D D	N DDODDANOLOL 10MG II/D			~	00/07	00/01	
5	R D	N PROPRANOLOL 10MG U/D Give: PO QDAILY			C	09/07	09/21	A
		0170 10 <u>x</u> 221						
		Date AND Time	 P	HYSICIAN'S	SIC	NATURE	 C	
		MULTIDISCIPLINARY REV	TEM					
		(WHEN APPROPRIA						
			P	HARMACIST'S	S	GNATUF	ξE.	
			- N	URSE'S SIGN	JTAI	JRE		
ДΓ	וידדמ	IONAL MEDICATION ORDERS	:					
	,,,,,,,,,,,,,,,,,,,,,,,,,,,,,,,,,,,,,,,							
		Date AND Time	P	HYSICIAN'S	SIC	SNATURE	C	
PSJ	PATI	IENT1,ONE	000-00-	0001			08/18	3/1920

8.1.2.5. Action Profile #2 [PSJU AP-2]

The *Action Profile #2* [PSJU AP-2] option is similar to the *Action Profile #1* option (see previous report) with the added feature that the pharmacist can show only expiring orders, giving in effect, stop order notices (see *INpatient Stop Order Notices*).

The *Action Profile #2* [PSJU AP-2] option also allows for viewing a list of clinic orders. New clinic orders cannot be created. Clinic orders are displayed separately from non-clinic orders.

The user can run the *Action Profile #2* [PSJU AP-2] option by group (**G**), ward (**W**), clinic (**C**), or patient (**P**). When group is selected, a prompt to select by ward group (**W**) or clinic group (**C**)

displays. If this option is run by patient, the opportunity to select as many patients as desired is given, but the user will not get a report if the patient has no <u>active</u> orders.

If the option for a ward or a ward group is chosen, a prompt to choose the ward or ward group for which the user wants to run the option is displayed. The user will then be asked to sort (print) Action Profiles by team (**T**) or treating provider (**P**). If Ward Group of ^OTHER is entered, the user will not be given a sort (print) option; it will automatically sort by treating provider and print a report of Outpatients that are receiving Inpatient Medications and that meet the report parameters.

Start and stop dates will be prompted next. Only those patients with at least one active order that has a stop date between the dates chosen will print. If entered, the start and stop dates must be in the future (**NOW** is acceptable). Time is required only if the current date of **TODAY** or **T** is entered. A future date does not require time to be entered.

At the "Print (A)ll active orders, or (E)xpiring orders only? A//" prompt, the user can choose to print all active orders for the patient(s) selected, or print only orders that will expire within the date range selected for the patient(s) selected.

There are six medication choices. The user may select multiple choices of medications to be printed on the Action Profile #2 report. Since the first choice is ALL Medications, the user will not be allowed to combine this with any other choices.

It is recommended that the action profiles be printed on two-part paper, if possible. Using two-part paper allows a copy to stay on the ward and the other copy to be sent to the pharmacy.



Note: This report uses a four-digit year format.

Example: Action Profile #2 Report

```
Select Reports Menu Option: AP2 Action Profile #2
Select by GROUP (G), WARD (W), CLINIC (C), or PATIENT (P): PATIENT <Enter>
Select PATIENT: PSJPATIENT1, ONE
                                      000-00-0001 08/18/20 1 EAST
Select another PATIENT: <Enter>
Enter START date/time: NOW// <Enter> (SEP 11, 2000@11:02)
Enter STOP date/time: SEP 11,2000@11:02// T+7 (SEP 18, 2000)
Print (A)11 active orders, or (E)xpiring orders only? A// <Enter> (ALL)
Enter medication type(s): 2,3,6// 1
Select PRINT DEVICE: <Enter> NT/Cache virtual TELNET terminal
...this may take a few minutes...(you really should QUEUE this report)...
Enter RETURN to continue or '^' to exit: <Enter>
                         UNIT DOSE ACTION PROFILE #2 09/11/2000 11:03
                          SAMPLE HEALTHCARE SYSTEM
                      (Continuation of VA FORM 10-1158)
                                                                      Page: 1
  A new order must be written for any new medication or to make any changes
in dosage or directions on an existing order.
```

				OT FOUND				
	SJPATIENT1,ONE PID: 000-00- DOB: 08/18/1 Sex: MALE Dx: TESTING	-0001 -920 (80)	Ward: 1 Room-Bed: B		V	It(cm): It(kg): nitted: 05/)
	ADR:							
	Action	Drug	A C	ST FIVE -	Start	Stop Sta	tus/Info	
1	AMPICILLIN 1 in 0.9% NAC	GM CL 100 ML QI		С	09/07	'09/14 A		
	TAKE NO A	ACTION _	_DISCONTINUE	RE	NEW	COST/DOSE:	1.32	
2	AMPICILLIN CA			С	09/07	'09/21 A		
	TAKE NO A	ACTION _	_DISCONTINUE	RE	NEW	COST/DOSE:	0.731	
3	HYDROCORTISON Give: 1% TO			С	09/07	09/21 A		
	TAKE NO A	ACTION _	_DISCONTINUE	RE	NEW	COST/DOSE:	0.86	
4	MULTIVITAMINS in 0.9% NAC	5 ML CL 1000 ML 2	0 ml/hr	С	09/07	' 09/12 A		
	TAKE NO A	ACTION _	_DISCONTINUE	RE	NEW	COST/DOSE:	468.795	
		Date AND Ti	me	PHYSICIA	N'S SI	GNATURE		_
	MULTII	DISCIPLINARY (WHEN APPRO						
		(WILLIA ALLICO	IKIAIB	PHARMACI	ST'S S	SIGNATURE		_
				NURSE'S	SIGNAT	URE		_
	ADDITIONAL ME	EDICATION OR	DERS:					
		Date AND Ti	 me	PHYSICIA	N'S SI	GNATURE		_
	OC.TDATTENTT1 ON		000-00				18/1920	

8.1.2.6. AUthorized Absence/Discharge Summary [PSJU DS]

The AUthorized Absence/Discharge Summary option creates a report to allow the user to determine what action to take on a patient's Unit Dose orders if the patient is discharged from the hospital or will leave the hospital for a designated period of time (authorized absence). The form is printed so that the provider can place the active orders of a patient on hold, not take any action on the order, or continue the order upon discharge or absence. If the provider wishes to continue the order upon discharge, then he or she can identify the number of refills, the quantity, and the number of days for the order to remain active. If no action is taken on the order, it will expire or be discontinued.

The user can run the Authorized Absence Discharge Summary by ward group, ward, or by patient. If the user chooses to run this report by patient, the opportunity is given to select as many patients as desired, but only patients with <u>active</u> orders will print.

If the option by ward or ward groups is chosen, the user will be prompted for start and stop date. Entry of these dates is not required, but if a start and stop date is entered, a discharge summary will print only for those patients that have at least one order that will be active between those dates. If the user does not enter a start date, all patients with active orders will print (for the ward or ward group chosen). If a clinic visit has been scheduled, the date will print. If more than one has been scheduled, only the first one will print. It is recommended that this report be queued to print when user demand for the system is low.

For co-payment purposes, information related to the patient's service connection is shown on the first page of the form (for each patient). If the patient is a service-connected less than 50% veteran, the provider is given the opportunity to mark each non-supply item order as either SERVICE CONNECTED (SC) or NON-SERVICE CONNECTED (NSC).



Note: This report uses a four-digit year format.

Example: Authorized Absence/Discharge Summary Report

```
Select Reports Menu Option: AUthorized Absence/Discharge Summary

Print BLANK Authorized Absence/Discharge Summary forms? NO// <Enter>

Select by WARD GROUP (G), WARD (W), or PATIENT (P): Patient <Enter>

Select PATIENT: PSJPATIENT2,TWO 000-00-0002 02/22/42 1 West

Select another PATIENT: <Enter>
...this may take a few minutes...(you should QUEUE this report)...

Select PRINT DEVICE: <Enter> TELNET
```

			BSENCE/DISCH REGION 5 (ERS	09/19/	/2000	12:	:43
Eff	FORM: 10-7978M Tective Date:							Page:	
Inst	2. any medica 3. any new ma B. If a medication C. To continue a management of the continue and the continue	hysician: blank (VA FO II narcotics ations marked edications in h is not to b medication, y ections, quan order, enter	as 'nonrener addition to e continued, ou MUST: tity, and response	must be vable' those er mark "Ti	used f	or: on this ACTION' the dat	s form	n. D tim	ne.
C All	ENT, IN PID: 666-00-9999 DOB: 12/31/1962 Sex: MALE Dx: NEEDS NHCU CrCL: <not found=""> .ergies: CARAMEL, O NUTS, STRA ADR:</not>	CN900, LOMEFL AWBERRIES, DU	OXACIN, PENTA	Adm: BSA AMIDINE,	itted: (m2): PENTAZ	04/08/2 OCINE,	2003 CHOC		
	***	THIS PATIENT	HAS NON-VER	IFIED ORI	DERS. *	**			
	AUTHORIZED ABS								
	REGULAR DISCHA	ARGE OP	T NSC	SC					
	SC Percent: %								
	Disabilities: NO	NE STATED							
	Next schedule	d clinic visi							
		d clinic visi	=======			ule	(Cost	per
No.	Next scheduled	d clinic visi			Sched	ule 	Do	Cost ose	per
No.	Next schedule	d clinic visi	 LY		Sched Type CONTI	ule 	Do	Cost ose	per
No. 	Next scheduled Medication ACETAMINOPHEN 650 Inpt Dose: 650MG	d clinic visi	 LY		Sched Type CONTI	ule 	Do	Cost ose	per
No. 	Medication ACETAMINOPHEN 650 Inpt Dose: 650MG 1	d clinic visi	LY NOT RECEI	/E MEDIC <i>i</i>	Sched	ule NUOUS	(Do	Cost ose 0.088	per 3
No. 1	Next scheduled Medication ACETAMINOPHEN 650 Inpt Dose: 650MG 1 TAKE NO ACTION Outpatient Direct	d clinic visi	LY NOT RECEI	7E MEDICA	Sched Type CONTI	ule NUOUS 6 7 8	(Do	Cost ose 0.088	per 3
No. 1	Next scheduled Medication ACETAMINOPHEN 650 Inpt Dose: 650MG 1 TAKE NO ACTION Outpatient Direct:SCNSC Qu	d clinic visi	LL NOT RECEIVE	7E MEDICA	Sched Type CONTI	ule NUOUS 6 7 8	(Do	Cost ose 0.088	per 3
No. 1	Next scheduled Medication ACETAMINOPHEN 650 Inpt Dose: 650MG 1 TAKE NO ACTION Outpatient DirectSCNSC Quantum Physician's Signater RETURN to conting	d clinic visi	LY LL NOT RECEIVE	/E MEDICA	Sched Type CONTI	ule NUOUS 6 7 8	(Do () () () () () () () () () (Cost ose 0.088	per
No. 1	Next scheduled Medication ACETAMINOPHEN 650 Inpt Dose: 650MG 1 TAKE NO ACTION Outpatient Direct: SCNSC Q Physician's Signat	d clinic visi	LY LL NOT RECEIV efills: 0 : DEA # exit: BSENCE/DISCHL REGION 5 (6)	/E MEDICA	Sched Type CONTI	ule NUOUS 6 7 8	3 9	Cost	per
No. 1	Medication ACETAMINOPHEN 650 Inpt Dose: 650MG 1 TAKE NO ACTION Outpatient Direct SCNSC Q Physician's Signater RETURN to conting	MG SUPP RECTALLY QDAI N (PATIENT WI ions: R ture nue or '^' to AUTHORIZED A VAMC:	LY LL NOT RECEIVE TO THE PROPERTY OF THE PROP	7E MEDICA L 2 3 ARGE ORDI 560) -0002	Sched Type CONTI	ule NUOUS 6 7 8 ND Time 2/22/19	3 9 P	Cost	per
VA PSJ	Medication ACETAMINOPHEN 650 Inpt Dose: 650MG 1 TAKE NO ACTION Outpatient Direct: SCNSC Q: Physician's Signater RETURN to conting FORM: 10-7978M PATIENT2,TWO	d clinic visi	LY LL NOT RECEIV efills: 0 DEA # exit: BSENCE/DISCHAREGION 5 (0) 000-000	7E MEDICA L 2 3 ARGE ORDI 560) -0002	Sched Type CONTI	ule NUOUS 6 7 8 ND Time 2/22/19	3 9 P	lose 2 age:	per

	Outpatient Directions:													
	SCNSC Qty:	_ Refil	ls: 0	1	2	3	4	5	6	7	8	9	10	11
	Physician's Signature		DEA ‡	‡				te A	AND	Ti	me			
3	RANITIDINE 150MG Inpt Dose: 150MG PO BID						C	ONT:	INU	ous			0.5	
	TAKE NO ACTION (PATIEN	NT WILL N	OT RECE	EIVE	MEI	DIC	ATI	ON)						
	Outpatient Directions:													
	SCNSC Qty:	_ Refil	ls: 0	1	2	3	4	5	6	7	8	9	10	11
	Physician's Signature		DEA ‡	‡			Dat	ce A	AND	Ti	me			
4	THEO-24 200MG Inpt Dose: 400MG PO QID Special Instructions: TEST						C	ONT:	INU	ous			0.08	16
	TAKE NO ACTION (PATIEN	NT WILL N	OT RECE	EIVE	MEI	DIC	ATI	ON)						
	Outpatient Directions:													
	SCNSC Qty:	_ Refil	ls: 0	1	2	3	4	5	6	7	8	9	10	11
	Physician's Signature							ce A						
	OTHER MEDICATIONS:													
5	Medication:													
	Outpatient Directions:													
	SCNSC Qty:	Refil	ls: 0	1	2	3	4	5	6	7	8	9	10	11
	scnsc Qty	_												
	Physician's Signature		 DEA ‡	‡				te A	AND	Ti	me			
	Physician's Signature						Dat	 .e 1	AND	Ti:	me 			
6	Physician's Signature Medication:						Dat	te A	AND	Ti	me			
6	Physician's Signature Medication: Outpatient Directions:													
6	Physician's Signature Medication:											9	10	11
6	Physician's Signature Medication: Outpatient Directions:			1			4		6	7	8	9	10	11
	Physician's Signature Medication: Outpatient Directions: SCNSC Qty:	_ Refil	ls: 0	1	2		4	5	6	7	8	9	10	11
nt	Physician's Signature Medication: Outpatient Directions: SCNSC Qty: Physician's Signature er RETURN to continue or 'A	Refil	ls: 0 DEA #	1 # RGE	2 INS	3	4 	5 te <i>I</i>	6 AND	7 Ti	8 me			
nt: VA Ef:	Physician's Signature Medication: Outpatient Directions: SC NSC Qty: Physician's Signature er RETURN to continue or 'AUTHORIZED FORM: 10-7978M fective Date:	_ Refil ^' to exi ABSENCE/ //AMC: RE	ls: 0 DEA # t: <ent< td=""><td>1</td><td>2 INS⁵ 0)</td><td>3 </td><td>4 Dat</td><td>5 5 DNS</td><td>6 AND</td><td>7 Ti</td><td>8 8 9/2</td><td>000</td><td>12</td><td></td></ent<>	1	2 INS ⁵ 0)	3 	4 Dat	5 5 DNS	6 AND	7 Ti	8 8 9/2	000	12	
nt VA Ef: PS	Physician's Signature Medication: Outpatient Directions: SC NSC Qty: Physician's Signature er RETURN to continue or '' AUTHORIZED FORM: 10-7978M fective Date: JPATIENT2,TWO PID: 000-00-0002 Room DOB: 02/22/1942 (58) Sex: MALE Dx: TEST PATIENT	_ Refil To exi ABSENCE/ /AMC: RE Ward: 1 n-Bed: A- Team: *	ls: 0 DEA # t: <ent *<="" 5="" 6="" dischargion="" nf="" td="" west=""><td>1</td><td>2 INS:0)</td><td>3 TRUG</td><td>4 Date of the control of the contro</td><td>5 DNS n): gy): ed:</td><td>6 09 09 09 09 09 09 09 09 09 09 09 09 09</td><td>7 Ti 9/1 7.665.0/16</td><td>8 me 9/2 === 4 (0 (/19</td><td>0000 ==== 04/ 04/ 99</td><td>12 ==== 21/1 21/1</td><td>:: 43 :===: .999 .999</td></ent>	1	2 INS:0)	3 TRUG	4 Date of the control of the contro	5 DNS n): gy): ed:	6 09 09 09 09 09 09 09 09 09 09 09 09 09	7 Ti 9/1 7.665.0/16	8 me 9/2 === 4 (0 (/19	0000 ==== 04/ 04/ 99	12 ==== 21/1 21/1	:: 43 :===: .999 .999
NT: VA Ef: PS: Al:	Physician's Signature Medication: Outpatient Directions: SCNSC Qty: Physician's Signature er RETURN to continue or '' AUTHORIZED FORM: 10-7978M fective Date: JPATIENT2,TWO PID: 000-00-0002 Room DOB: 02/22/1942 (58) Sex: MALE	Refil ABSENCE/ /AMC: RE Ward: 1 n-Bed: A- Team: *	ls: 0 DEA t: <ent *<="" 5="" 6="" dischargion="" nf="" td="" west=""><td>1</td><td>2 INS:0)</td><td>3</td><td>4 Date CTIO</td><td>5 DNS n): g): ed:</td><td>6 AND 09 167 89 09 ZOCE</td><td>7 Ti 9/1 === 7.6 5.0 //16 INE</td><td>8 me 9/2 === 4 (0 (/19 , C</td><td>0000 ==== 04/ 04/ 99</td><td>12 ==== 21/1 21/1</td><td>.:43 :===: .999 .999</td></ent>	1	2 INS:0)	3	4 Date CTIO	5 DNS n): g): ed:	6 AND 09 167 89 09 ZOCE	7 Ti 9/1 === 7.6 5.0 //16 INE	8 me 9/2 === 4 (0 (/19 , C	0000 ==== 04/ 04/ 99	12 ==== 21/1 21/1	.:43 :===: .999 .999

	IONS: (Check One) NS RESTRICTIONS (Specify)	
HYSICAL ACTIVITY	Y LIMITATIONS: (Check One) NS RESTRICTIONS (Specify)	
ECIAL INSTRUCT	IONS: (list print information, tinent to patient's condition)	handouts, or other
AGNOSES:		
er RETURN to co	ontinue or '^' to exit: <enter></enter>	
FORM: 10-7978N	VAMC: REGION 5 (66	INSTRUCTIONS 09/19/2000 12:43 50)
JPATIENT2,TWO PID: 000-00-00	Ward: 1 West 002 Room-Bed: A-6 42 (58) Team: * NF *	Ht(cm): 167.64 (04/21/1999) Wt(kg): 85.00 (04/21/1999) Admitted: 09/16/1999
Dx: TEST PATE	EL, CN900, LOMEFLOXACIN, PENTAM	IIDINE, PENTAZOCINE, CHOCOLATE,
Dx: TEST PATI lergies: CARAME NUTS,	STRAWBERRIES, DUST CILLIN, AMPICILLIN, TAPE, FISH,	FLUPHENAZINE DECANOATE
Dx: TEST PAT: lergies: CARAMI NUTS, / Aller.: AMOXIO ADR:	CILLIN, AMPICILLIN, TAPE, FISH,	, FLUPHENAZINE DECANOATE
Dx: TEST PAT: llergies: CARAMI NUTS, V Aller.: AMOXIO ADR:	CILLIN, AMPICILLIN, TAPE, FISH,	
Dx: TEST PAT: lergies: CARAMI NUTS, Aller.: AMOXIC	CILLIN, AMPICILLIN, TAPE, FISH,	
Dx: TEST PAT: lergies: CARAMI NUTS, Aller.: AMOXIC	CILLIN, AMPICILLIN, TAPE, FISH,	

	Patient's Signature	Date And Time	
PSJPATIENT2,TWO	000-00-0002	02/22/1942	

8.1.2.7. Extra Units Dispensed Report [PSJU EUDD]

The *Extra Units Dispensed Report* option allows the user to print a report showing the amounts, date dispensed, and the initials of the person who entered the dispensed drug. This can be printed by ward group, ward, or patient. If the user chooses to select by ward, the administration teams may be specified. The default for the administration team is ALL and multiple administration teams may be entered. If selecting by ward or ward group, the profile may be sorted by patient name or room-bed.

Example: Extra Units Dispensed Report

```
Select Reports Menu Option: EXtra Units Dispensed Report
Enter Start Date and Time: T@1000 (SEP 19, 2000@10:00) Enter Ending Date and Time: T@2400 (SEP 19, 2000@24:00)
Select by WARD GROUP (G), WARD (W), or PATIENT (P): Patient <Enter>
Select PATIENT: PSJPATIENT2, TWO 2-22-42 000000002 YES ACTIVE DUTY
Select another PATIENT: <Enter>
Select output device: 0;80 TELNET
this may take a while...(you should QUEUE the Extra Units Dispensed report)
                          EXTRA UNITS DISPENSED REPORT
                                                           PAGE: 1
               REPORT FROM: 09/19/00 10:00 TO: 09/19/00 24:00
PSJPATIENT2, TWO
                                  Room_Bed: A-6
000-00-0002
                                     Ward: 1 West
                                         UNIT DATE
                                              DISPENSED
DRUG NAME
                                                           DISP.
                                            3 09/19/00 12:54 MV
ACETAMINOPHEN 650 MG SUPP
                                           5 09/19/00 12:54 MV
    BENZOYL PEROXIDE 10% GEL (20Z)
                                           2 09/19/00 12:58 PM
   ......
RANITIDINE 150MG
                                            3 09/19/00 12:54 MV
                                           3 09/19/00 12:58 PM
   TOTAL FOR PSJPATIENT2, TWO.....
Press Return to continue...
```

8.1.2.8. Free Text Dosage Report [PSJU DOSAGE REPORT]

The *Free Text Dosage Report* option creates a report to track commonly ordered free text dosages over a date range. This report evaluates Unit Dose orders that were active during the specified dates against the DISPENSE DRUG file. If the applicable Possible Dosages or Local Possible Dosages do not match the Dosage Ordered, then this is considered a Free Text Dosage Entry and is contained in this report. This report includes the:

- Dispense Drug
- Free Text Dosage Entry
- Total number of occurrences of each Free Text Dosage Entry
- Number of occurrences by the Provider Name

Each entry in the Free Text Dosage Report consists of at least two lines of display. The first line shows the Dispense Drug name, followed by the drug internal entry number in parentheses. The first line continues with the Free Text Dosage Entry and the total number of occurrences of this entry. The second line shows the name of the Providers that used this Free Text Dosage Entry during the requested date range, and the number of times Providers used this free text dosage. Since all Providers are listed, multiple lines will be displayed.

Unit Dose orders that were active during the specified date range and have free text dosages are included in this report. The user is prompted to enter the "Beginning Date:" and an "Ending Date:" for the report to print. If no value is entered in either of the two prompts, the report will not print. The date range will be listed in the "Period:" section of the report header with the beginning date appearing as the first date and the ending date appearing as the second date.

It is strongly recommended that this report be queued to print at a later time.

Example: Free Text Dosage Report

```
Select Reports Menu Option: FREE Text Dosage Report
Beginning Date: T-100 (SEP 29, 2001)
Ending Date: T (JAN 07, 2002)
DEVICE: HOME// 0;80 NT/Cache virtual TELNET terminal
Working - please wait.....
                                                                     Page 1
              Inpatient Free Text Dosage Entry Report
              Period: Sep 29, 2001 to Jan 07, 2002
                                     Free Text Entry
                                                                      Count
   Provider:Count
A-METHYL-PARA-TYROSINE CAPS, 25 (5098) 100MG
                                                                        1
   PSJPROVIDER, ONE:1
ACETAMINOPHEN 325MG C.T. (263)
                                      1000MG
                                                                        1
   PSJPROVIDER, TWO:1
                                      100MG
```

```
PSJPROVIDER,THREE:1 PSJPROVIDER,FOUR:1
100mg 1
PSJPROVIDER,FOUR:1 300MG 1
PSJPROVIDER,TWO:1 325MG 7
PSJPROVIDER,ONE:1 PSJPROVIDER,TWO:4
PSJPROVIDER,FIVE:2
Press Return to Continue or ^ to Exit:
```

8.1.2.9. INpatient Stop Order Notices [PSJ EXP]

The *INpatient Stop Order Notices* option produces a list of patients' medication orders that are about to expire. Action must be taken (using VA FORM 10-1158) if these medications are to be re-ordered.

The next prompt allows the pharmacist to select by group (**G**), ward (**W**), clinic (**C**), or patient (**P**). When group is selected, a prompt to select by ward group (**W**) or clinic group (**C**) displays.

Start and stop dates will be prompted next.

This option will list both Unit Dose orders and IV orders. The user may choose to print All, which is the default, or either the Unit Dose or IV orders

Special Instructions for Unit Dose orders and Other Print Information for IV orders are listed on the report. IV orders are sorted by the Orderable Item of the first additive or solution in the order. The Orderable Item with each additive and solution is displayed along with the strength/volume specified. The schedule type for all IV orders is assumed to be continuous.

If the user chooses to print by ward, the selection to sort by administration teams is displayed. ALL teams, which is the default, multiple teams, or one administration team may be chosen.

Example: Inpatient Stop Order Notices

```
Select Reports Menu Option: INpatient Stop Order Notices

Select by GROUP (G), WARD (W), CLINIC (C), or PATIENT (P): PATIENT <Enter>

Select PATIENT: PSJPATIENT2,TWO 000-00-0002 02/22/42 1 West

Enter start date: T (SEP 19, 2000)

Enter stop date: T+7 (SEP 26, 2000)

List IV orders, Unit Dose orders, or All orders: ALL// <Enter>

Select PRINT DEVICE: 0;80 TELNET

...this may take a few minutes...

...you really should QUEUE this report, if possible...

Enter RETURN to continue or '^' to exit: <Enter>

AS OF: 09/19/00 13:14

Page: 1
```

```
THE FOLLOWING MEDICATIONS WILL EXPIRE
                 FROM 09/19/00 00:01 THROUGH 09/26/00 24:00
          TO CONTINUE MEDICATIONS, PLEASE REORDER ON VA FORM 10-1158.
   PID: 000-00-0002 Room-Bed: A-6
DOB: 02/22/42 (58)
Sex: MAI T
                          Ward: 1 West
PSJPATIENT2, TWO
                                                     Ht(cm): 167.64 (04/21/99)
                                                     Wt(kg): 85.00 (04/21/99)
                                                   Admitted: 09/16/99
   Sex: MALE
    Dx: TEST PATIENT
  CrCL: <Not Found>
                                                   BSA (m2): 1.59
Allergies: CARAMEL, CN900, LOMEFLOXACIN, PENTAMIDINE, PENTAZOCINE, CHOCOLATE,
          NUTS, STRAWBERRIES, DUST
NV Aller.: AMOXICILLIN, AMPICILLIN, TAPE, FISH, FLUPHENAZINE DECANOATE
      ADR:
                                          ST Start Stop
Medication
                                                                   Status/Info
                                                                   Provider
  Dosage
                                  C 09/19 09/22/00 18:00 A
AMPICILLIN 1 GM
  in 0.45% NACL 100 ML QID
                                                        PSJPROVIDER, ONE
PENTAMIDINE ISETHIONATE 1 MG C 09/19 09/22/00 18:00 A in 0.45% NACL 1000 ML 8 MG/HR PSJPROVIDER,
                                                       PSJPROVIDER, ONE
IV 8 MG/HR@1
ACETAMINOPHEN 300/CODEINE 30 TAB C 09/16 09/22/00 22:00 A
Give: 2TABS PO QDAILY
                                                        PSJPROVIDER.ONE
BENZOYL PEROXIDE GEL, TOP C 09/19 09/22/00 22:00 A Give: APPLY SMALL AMOUNT TOP QDAILY PSJPROVIDER, C
                                                       PSJPROVIDER, ONE
    Special Instructions: TEST
RANITIDINE TAB
                                        C 09/18 09/22/00 22:00 A
Give: 150MG PO BID
                                                        PSJPROVIDER, ONE
THEOPHYLLINE CAP, SA
                                          C 09/18 09/22/00 22:00 A
Give: 400MG PO QID
                                                        PSJPROVIDER, ONE
    Special Instructions: TESTING
PSJPATIENT2, TWO
                                000-00-0002 1 West
```

8.1.2.10. Medications Due Worksheet [PSJ MDWS]

The *Medications Due Worksheet* option creates a report that lists active medications (Unit Dose and IV) that are due within a selected 24-hour period. The user will be able to select by ward group, ward, or individual patients. If the user chooses to select by ward, the administration teams may be specified. The default for the administration team is ALL and multiple administration teams may be entered. If selecting by ward or ward group, the Medications Due Worksheet may be sorted by administration time, room-bed, or patient name. However, if the user chooses to select by patient, multiple patients can be entered.

Note: If you specify ^OTHER as the ward group, it will select orders for outpatients in clinics that allow inpatient medication orders.

For IV orders that have no schedule, the projected administration times will be calculated based on the order's volume, flow rate, and start time. An asterisk (*) will be printed for the administration times instead of the projected administration times.

If the MAR ORDER SELECTION DEFAULT prompt for the ward parameter is defined, the default will be displayed at the "Enter medication type(s):" prompt.

The default choice is 2 or Non-IV Medications only if:

- 1. The MAR ORDER SELECTION DEFAULT parameter was not defined.
- 2. Selection by Ward group.
- 3. Selected by patients and patients are from different wards.

The PRN medication orders will be printed if the user enters **YES** at the "Would you like to include PRN Medications (Y/N)? NO//" prompt. PRN orders will be listed after all continuous and one-time orders are printed.

Example: Medications Due Worksheet

```
Select Reports Menu Option: MEDications Due Worksheet
Would you like to include PRN Medications (Y/N)? NO// YES
Enter Start Date and Time: T@1000 (SEP 19, 2000@10:00)
Enter Ending Date and Time: T@2400 (SEP 19, 2000@24:00)
Select by WARD GROUP (G), WARD (W), or PATIENT (P): Patient <Enter>
Select PATIENT: PSJPATIENT2, TWO 2-22-42 000000002 YES ACTIVE DUTY
Select another PATIENT: <Enter>
Enter medication type(s): 2// 1
Select output device: 0;80 TELNET
MEDICATIONS DUE WORKSHEET For: PSJPATIENT2, TWO
                                                                 Page: 1
MEDICATIONS DUE WORKSHEET For: PSJPATIENT2,TWO Page: 1

Report from: 09/19/00 10:00 to: 09/19/00 24:00 Report Date: 09/19/00
Continuous/One time Orders for: ALL MEDS
For date: 09/19/00
PSJPATIENT2,TWO A-6 12:00 09/18 | 09/18 12:00 | 09/22/00 22:00
000-00-0002
                                       RANITIDINE TAB
                                       Give: 150MG PO BID
1 West
                                       RN/LPN Init:
                                       09/18 | 09/18 12:00 | 09/22/00 22:00
                                       THEOPHYLLINE CAP, SA
                                       Give: 400MG PO QID
                                       TESTING
                                       RN/LPN Init: _
                                    09/19 | 09/19 12:00 | 09/22/00 18:00
                                       AMPICILLIN 1 GM
                                       in
                                       0.45% NACL 1000 ML QID
                                       IV OID
                                       RN/LPN Init: _
                                 15:00 09/18 | 09/18 12:00 | 09/22/00 22:00
                                       RANITIDINE TAB
                                       Give: 150MG PO BID
                                       RN/LPN Init:
```

```
09/18 | 09/18 12:00 | 09/22/00 22:00
                                   THEOPHYLLINE CAP, SA
                                   Give: 400MG PO QID
                                   TESTING
                                   RN/LPN Init: _
                             20:00 09/18 | 09/18 12:00 | 09/22/00 22:00
                                   RANITIDINE TAB
                                   Give: 150MG PO BID
                                   RN/LPN Init:
                                   THEOPHYLLINE CAP, SA
                                   Give: 400MG PO QID
                                   TESTING
                                   RN/LPN Init: _
* Projected admin. times based on order's volume, flow rate, and start time.
Enter RETURN to continue or '^' to exit:
```

8.1.2.11. Patient Profile (Extended) [PSJ EXTP]

The *Patient Profile (Extended)* option creates a report to allow the viewing of all the orders on file for a patient. The user can view all of the orders that have not been purged or enter a date to start searching from.

Example: Extended Patient Profile Report

```
Select Reports Menu Option: PATient Profile (Extended)
Select PATIENT: PSJPATIENT1, ONE
                                    000-00-0001 08/18/20 1 EAST
Date to start searching from (optional): 083101
Select another PATIENT: <Enter>
Show PROFILE only, EXPANDED VIEWS only, or BOTH: PROFILE// BOTH
Show SHORT, LONG, or NO activity log? NO// SHORT
Select PRINT DEVICE: <Enter> DECSERVER
             INPATIENT MEDICATIONS 02/28/02 14:12
               VAMC: ALBANY, NY (500)
PSJPATIENT1,ONE Ward: 1 EAST
PID: 000-00-0001 Room-Bed: B-12
DOB: 08/18/20 (81)
                                           Ht(cm): _____ (____
Wt(kg): ____ (____
                                     Admitted: 05/03/00
 Dx: TESTING
CrCL: <Not Found>
  Sex: MALE
                                  Last transferred: ******
                                          BSA (m2): __
 Allergies: No Allergy Assessment
     ADR:
 -----ACTIVE------
    MULTIVITAMINS 5 ML
                                          C 02/28/02 03/30/02 A
       in 0.9% SODIUM CHLORIDE 1000 ML Q8H
  2 BACLOFEN TAB
                                          C 02/20/02 03/06/02 A
        Give: 10MG PO QDAILY
         PATIENT SPITS OUT MEDICINE
                                         C 02/25/02 03/11/02 A
  3 PREDNISONE TAB
        Give: 5MG PO TU-TH-SA@09
```

```
4 RESERPINE TAB
                                        C 02/20/02 03/06/02 A
        Give: 1MG PO QDAILY
     PANCREATIN CAP, ORAL
                                       O 02/21/02 03/23/02 A
       Give: 1 CAPSULE PO ONCE
 -----NON-VERIFIED------
  6 CEFTAZIDIME INJ
                                        ? ****** ****** N
        Give: 1 GM IV QDAILY
                                        > ****** ****** N
    TRACE ELEMENTS INJ
       Give: 1 ML IV QDAILY
     ----NON-ACTIVE-
 8 CEFAZOLIN 1 GM
                                       C 11/02/01 12/07/01 E
      in 5% DEXTROSE 1000 ML QID
      zC2TESTDRUG 1 LITER
in 5% DEXTROSE 1000 ML QDAILY
                                       C 12/14/01 12/21/01 E
Enter RETURN to continue or '^' to exit: <Enter>
   Patient: PSJPATIENT1,ONE
                                           Status: ACTIVE
*(1) Additives:
                     Order number: 29
                                          Type: PIGGYBACK
     MULTIVITAMINS 5 ML
 (2) Solutions:
     0.9% SODIUM CHLORIDE 1000 ML
        Duration: *(4) Start: 02/28/02 13:56
(3) Infusion Rate: INFUSE OVER 8 HOURS.
*(5) Med Route: IV
*(7) Schedule: QDAILY
                                           Stop: 03/30/02 24:00
                                     *(6)
                                          Last Fill: ******
(8) Admin Times: 09-13-17-21 Quantity: *(9) Provider: PSJPROVIDER,ONE [w] Cum. Doses:
                                         Quantity: 0
*(10)Orderable Item: MULTIVITAMINS INJ
    Instructions:
 (11) Other Print:
 (12) Remarks:
                                       Entry Date: 02/28/02 13:56
     Entry By: PSJPROVIDER,ONE
ACTIVITY LOG:
# DATE TIME REASON USER
______
1 FEB 28,2002 13:58:30 VERIFY
                                       PSJPHARMACIST, ONE
  Comment: ORDER VERIFIED BY PHARMACIST
           _____
Patient: PSJPATIENT1,ONE
Orderable Item: BACLOFEN TAB
                                    Status: ACTIVE
 Instructions:
Dosage Ordered: 10MG
                                     Start: 02/20/02 15:20
    Duration:
                                      Stop: 03/06/02 24:00
   Med Route: ORAL (PO)
Schedule Type: CONTINUOUS
    Schedule: QDAILY
  Admin Times: 1440
    Provider: PSJPROVIDER,ONE [w]
Special Instructions: PATIENT SPITS OUT MEDICINE
                                      Units Units Inactive
                                 U/D Disp'd Ret'd Date
Dispense Drugs
                                 1 0 0
BACLOFEN 10MG TABS
Entry By: PSJPROVIDER, ONE
                                        Entry Date: 02/20/02 15:20
ACTIVITY LOG:
                             USER
# DATE TIME REASON
______
  (THE ORDERABLE ITEM IS CURRENTLY LISTED AS INACTIVE.)
  Date: 02/20/02 15:20 User: PSJPHARMACIST,ONE
Activity: ORDER ENTERED AS ACTIVE BY PHARMACIST
Patient: PSJPATIENT1, ONE
                                    Status: ACTIVE
Orderable Item: PREDNISONE TAB
Instructions:
Dosage Ordered: 5MG
                                       Start: 02/25/02 10:58
    Duration:
```

```
Med Route: ORAL (PO)
                                     Stop: 03/11/02 24:00
Schedule Type: CONTINUOUS
   Schedule: TU-TH-SA@09
  Admin Times: 09
    Provider: PSJPROVIDER,ONE [w]
                               Units Units Inactive U/D Disp'd Ret'd Date
Dispense Drugs
PREDNISONE 5MG TAB 1 0 0
Self Med: NO
Entry By: PSJPROVIDER, ONE
                                      Entry Date: 02/25/02 10:58
ACTIVITY LOG:
# DATE TIME REASON
______
  Date: 02/25/02 10:58 User: PSJPHARMACIST,ONE
Activity: ORDER VERIFIED BY PHARMACIST
```

8.1.3. Align Labels (Unit Dose) [PSJU AL]

The *Align Labels (Unit Dose)* option allows the user to align the label stock on a printer so that Unit Dose order information will print within the physical boundaries of the label.

Example: Align Labels (Unit Dose)

8.1.4. Label Print/Reprint [PSJU LABEL]

The *Label Print/Reprint* option allows the user to print new unprinted labels and/or reprint the latest label for any order containing a label record. When entering this option, the pharmacist will be informed if there are any unprinted new labels from auto-cancelled orders (i.e., due to ward or service transfers). The pharmacist will be shown a list of wards to choose from if these labels are to be printed at this time. The pharmacist can delete these auto-cancel labels; however, deletion will be for all of the labels.

Next, the pharmacist will be instructed if there are any unprinted new labels. The pharmacist can then decide whether to print them now or later.

The pharmacist can choose to print the labels for a group (G), ward (W), clinic (C), or patient (P). When group is selected, a prompt to select by ward group (W) or clinic group (C) displays. If ward, ward group, clinic, or clinic group is chosen, the label start date will be entered and the labels will print on the specified printer device. When the option to print by individual patient is chosen, an Inpatient Profile will be displayed and the pharmacist can then choose the labels from the displayed Unit Dose and IV orders to be printed on a specified printer.

8.1.5. Patients on Specific Drug(s) [PSJ PDV]

The *Patients on Specific Drug(s)* option creates a report that lists patients on specific Orderable Item(s), Dispense Drug(s), or Veterans Affairs (VA) class(es) of drugs. When more than one of these drugs is chosen, the user will have the option to only display patients with orders containing ALL of the selected drugs or classes. The default behavior will be to display patients with orders of ANY of the selected drugs or classes.

This option can be found under the *Supervisor's* menu or may have been added to a locally created pharmacist's menu.

The user will be prompted for the start and stop dates. Orders that are active between these two dates will be listed on the report. The user then has the choice to see only IV orders, Unit Dose orders, or both types of orders. These orders may be sorted by patient name or by the start date of the orders. The user will choose to sort by Orderable Items, Dispense Drug, or VA class of drugs and then choose one or multiple drugs or classes. If a single drug or class is chosen, the orders for that drug or class will be listed. If multiple matches for drugs or classes are designated, the report will only include patients for whom orders are found meeting the designated number of matches to drugs or classes. By using the "Select number of matches" prompt, the user may select how many of the items entered must be on the patient's record in order for the patient to be displayed in the report.

For example: Patient A has an order for ACETAMINOPHEN TAB, patient B has an order for ASPIRIN TAB, and patient C has orders for both. If the user chooses two Orderable Items (ACETAMINOPHEN TAB and ASPIRIN TAB), and enters '1' (default) on the number of matches screen, the orders of all three patients will print. If the user chooses two Orderable Items and enters '2' on the number of matches screen, only patient C's orders will print.

Selecting a parent VA class will function as if the user had selected all of its children classes manually. Users will also be able to select one or more divisions and/or wards, which will limit the results to print only patients from the locations entered. When selecting all divisions and all wards, an additional prompt is shown to allow selection of one pharmacy ward group for selected locations.

Example: Patients on Specific Drug(s) Report

```
Select MANagement Reports Menu Option: Patients on Specific Drug(s)

Enter start date: T-9 (JAN 30, 2001)

Enter stop date: T (FEB 08, 2001)
```

```
List IV orders, Unit Dose orders, or All orders: ALL// <Enter>
Do you wish to sort by (P)atient or (S)tart Date: Patient// <Enter>
List by (0)rderable Item, (D)ispense Drug, or (V)A Class of Drugs: Orderable Item
Select PHARMACY ORDERABLE ITEM NAME: WARFARIN TAB
Dispense Drugs for WARFARIN are:
WARFARIN 10MG U/D
WARFARIN 5MG U/D
WARFARIN 2.5MG U/D
WARFARIN 2MG U/D
WARFARIN 5MG
WARFARIN 7.5MG U/D
WARFARIN 2.5MG
WARFARIN 2MG
WARFARIN 7.5MG
WARFARIN 10MG
Select PHARMACY ORDERABLE ITEM NAME: <Enter>
Select number of matches: 1// <Enter>
Select division: ALL// <Enter>
Select ward: ALL// <Enter>
You may optionally select a ward group...
Select a Ward Group: <Enter>
Select PRINT DEVICE: NT/Cache virtual TELNET terminal
...this may take a few minutes...
...you really should QUEUE this report, if possible...

Press RETURN to continue "^" to exit: <Enter>
02/08/01
                                                                      PAGE: 1
         LISTING OF PATIENTS WITH ORDERS CONTAINING ORDERABLE ITEM(S):
                                    WARFARIN
                    FROM 01/30/01 00:01 TO 02/08/01 24:00
                                                                   Start Stop
                                                                   Date Date
                               Order
Patient
PSJPATIENT, ONE
                                WARFARIN TAB
                                                                    01/30 01/31
000-00-0001
                                Give: 5MG PO QPM PRN
1 EAST
                                                                   01/30 01/31
                                WARFARIN TAB
                                Give: 5MG PO QPM PRN
```

8.2. IV

All of the IV Output Options are located under the specified menus on the IV Menu option.

8.2.1. Label Menu (IV) [PSJI LBLMENU]

The *Label Menu (IV)* option allows the printing or reprinting of labels for all IV orders. All labels will have a unique Bar Code ID. This ID number is comprised for the patient internal entry number (IEN), a "V" as a delimiter, and the label sequetial number for the patient (not the order). Orders suspended for a particular delivery time; however, cannot be printed from here, but must be printed from the suspense functions. This option contains five sub-options.

Example: IV Label Menu

```
Select IV Menu Option: LABel Menu (IV)

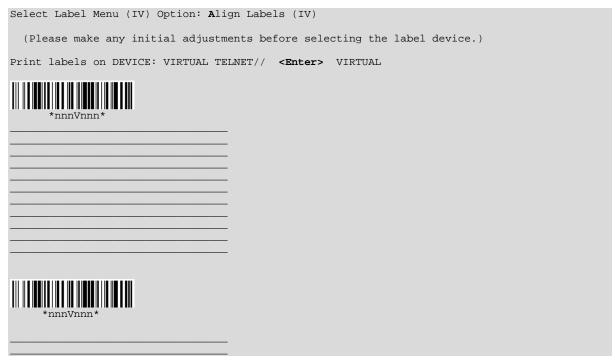
Select Label Menu (IV) Option: ?

Align Labels (IV)
Individual Labels (IV)
Scheduled Labels (IV)
Reprint Scheduled Labels (IV)
Test Control Codes (IV)
```

8.2.1.1. Align Labels (IV) [PSJI ALIGNMENT]

The *Align Labels (IV)* option allows the user to align the labels on the Label printer. It will always print three test labels which display a generic Bar Code ID.

Example: IV Align Labels





8.2.1.2. Individual Labels (IV) [PSJI LBLI]

The *Individual Labels (IV)* option allows the printing of labels for a patient's order. The pharmacist can choose whether or not the labels are to be counted as daily usage. This is often used for On-call orders or those not automatically delivered.

Once an order is selected from the patient profile, all of the printed labels that have not been marked as Completed or Given by BCMA, or have not been Reprinted, Recycled, Cancelled, or Destroyed, display on the order view. The pharmacist can select to print new labels or reprint IV labels.

Example: IV Individual Labels

```
Enter ?? for more actions
PU Patient Record Update NO New Order Entry
DA Detailed Allergy/ADR List IN Intervention Menu
VP View Profile
Select Action: View Profile// View Profile
SHORT, LONG, or NO Profile? SHORT// SHORT

    IV Profile
    Apr 19, 2010@09:05:31
    Page: 1 of 1

    BCMA, ONE HUNDRED-PATIENT
    Ward: BCMA
    A

    PID: 666-33-0100
    Room-Bed: 14-C
    Ht(cm): _____ (_____)

    DOB: 04/07/35 (75)
    Wt(kg): _____ (_____)

                                       Wt(kg).
Admitted: 02/08/02
   Sex: FEMALE
   Dx: SEVERA ANEMIA
                                           Last transferred: ******
  CrCL: <Not Found>
                                                    BSA (m2): _
     dditive Last fill Type Start Stop Stat Renew
  Additive
   1 CALCIUM GLUCONATE 5 GM (1) ** N/P ** #0 H 04/19 04/22 A
     MAGNESIUM SULFATE 8 GM (2)
     POTASSIUM CHLORIDE 20 MEQ
     in DEXTROSE 10% IN WATER 1000 ML 150
       ml/hr
PI Patient Information SO Select Order
PU Patient Record Update NO (New Order Entry)
Select Action: Ouit// 1
          Enter ?? for more actions
Select Action: Quit// 1
     Patient: BCMA,ONE HUNDRED-PATIENT Status: ACTIVE
                              Order number: 9 Type: HYPERAL
*(1) Additives:
       CALCIUM GLUCONATE 5 GM 1
       MAGNESIUM SULFATE 8 GM 2
       POTASSIUM CHLORIDE 20 MEQ
*(2) Solutions:
      DEXTROSE 10% IN WATER 1000 ML
           Duration:
                                                  *(4) Start: 04/19/10 13:30
*(3) Infusion Rate: 150 ml/hr
*(5) Med Route: IV
*(7) Schedule:
                                                  *(6) Stop: 04/22/10 24:00
                                                   Last Fill: ******
*(7)
(8) Admin Times: Quantity: *(9) Provider: PHARMACIST, SEVENTEEN [w] Cum. Doses:
                                                        Quantity: 0
 (10) Other Print:
 (11) Remarks:
        IV Room: ONE BCMA
       Entry By: PHARMACIST, SEVENTE
                                                     Entry Date: 04/19/10 07:30
Enter RETURN to continue or '^' to exit:
```

Example: IV Individual Labels (Print New Labels)

Individual IV Labels	Apr 19, 2010@09:06:	:27	Page:	1 of	1	
BCMA, ONE HUNDRED-PATIENT	Ward: BCMA			A		
PID: 666-33-0100	Room-Bed: 14-C	Ht(c	m):	. ()	
DOB: 04/07/35 (75)		Wt(k	g):	. ()	
CALCIUM GLUCONATE MAGNESIUM SULFATE POTASSIUM CHLORII in DEXTROSE 10% I hr	8 GM (2)	C 04/19	04/22 A			
Labels available for reprint						

```
Enter ?? for more actions

NL Print New Labels RL Reprint IV Labels

Select Item(s): Quit// NL Print New Labels

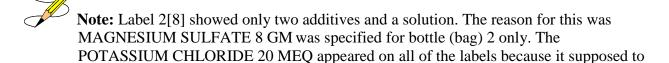
Number of labels to print: 8

Count as daily usage? Yes// (Yes)
```



Note: This order needs four bags per day. In this example, printing eight labels will cover two days of usage. The usage count is stored in the order and is part of the calculation for placing the correct additive(s) in the appropriate bag(s).

Note: Label 1[8] showed only two additives and a solution. The reason for this was CALCIUM GLUCONATE 5 GM was specified for bottle (bag) 1 only. POTASSIUM CHLORIDE 20 MEQ appeared on all of the labels because it supposed to be included in



all of the bags.

be included in all of the bags. CALCIUM GLUCONATE 5 GM was omitted since it was not to be added to the second bag.

```
100115V58
[9] 0100 BCMA 04/19/10
BCMA, ONE HUNDRED-PATIENT 14-C
DEXTROSE 10% IN WATER 1000 ML
POTASSIUM CHLORIDE 20 MEQ
_____
ROUTE: INTRAVENOUS
150 ml/hr
Fld by:____Chkd by:__
3[8]
100115V59
[9] 0100 BCMA 04/19/10
BCMA, ONE HUNDRED-PATIENT 14-C
______
DEXTROSE 10% IN WATER 1000 ML
POTASSIUM CHLORIDE 20 MEQ
_____
ROUTE: INTRAVENOUS
150 ml/hr
Fld by:____Chkd by:_
4[8]
```

Note: Label 3[8] and 4[8] show only one additive and a solution. The POTASSIUM CHLORIDE 20 MEQ appeared on the label because it supposed to be included in all of the bags. The CALCIUM GLUCONATE 5 GM and MAGNESIUM SULFATE 8 GM were omitted since they were not specified to be added to the third or fourth bag.

```
Labels for Day 2:
100115V60
[9] 0100 BCMA 04/19/10
BCMA, ONE HUNDRED-PATIENT 14-C
______
DEXTROSE 10% IN WATER 1000 ML
CALCIUM GLUCONATE 5 GM
POTASSIUM CHLORIDE 20 MEQ
_____
ROUTE: INTRAVENOUS
150 ml/hr
Fld by:___
        _Chkd by:_
5[8]
100115V61
[9] 0100 BCMA 04/19/10
BCMA, ONE HUNDRED-PATIENT 14-C
DEXTROSE 10% IN WATER 1000 ML
MAGNESIUM SULFATE 8 GM
POTASSIUM CHLORIDE 20 MEQ
______
```

```
ROUTE: INTRAVENOUS
150 ml/hr
Fld by:___
        _Chkd by:__
6[8]
100115V62
[9] 0100 BCMA 04/19/10
BCMA, ONE HUNDRED-PATIENT 14-C
_____
DEXTROSE 10% IN WATER 1000 ML
POTASSIUM CHLORIDE 20 MEQ
-----
ROUTE: INTRAVENOUS
150 ml/hr
Fld by:____
        _Chkd by:__
7[8]
100115V63
[9] 0100 BCMA 04/19/10
BCMA, ONE HUNDRED-PATIENT 14-C
_____
DEXTROSE 10% IN WATER 1000 ML
POTASSIUM CHLORIDE 20 MEQ
_____
ROUTE: INTRAVENOUS
150 ml/hr
Fld by:___
        _Chkd by:__
818
```

Example: IV Individual Labels (Reprint IV Labels)

```
IV Profile
  PID: 666-33-0100 Room-Bed: 14-C
DOB: 04/07/35 (75)
Sex: FEMALE
                           Apr 19, 2010@09:30:16 Page:
                                                               1 of
                          А
BCMA, ONE HUNDRED-PATIENT
                                               Wt(kg):
  Sex: FEMALE
                                           Admitted: 02/08/02
                                    Last transferred: ******
   Dx: SEVERA ANEMIA
 CrCL: <Not Found>
                                           BSA (m2):
    Additive Last fill Type Start Stop Stat Renew
# Additive
  1 CALCIUM GLUCONATE 5 GM (1) APR 19 09:07 #8 H 04/19 04/22 A
    MAGNESIUM SULFATE 8 GM (2)
    POTASSIUM CHLORIDE 20 MEQ
    in DEXTROSE 10% IN WATER 1000 ML 150
      ml/hr
        Enter ?? for more actions
PI Patient Information
PU Patient Record Update
                                  SO Select Order
                                   NO (New Order Entry)
Select Action: Quit// 1
    Patient: BCMA, ONE HUNDRED-PATIENT
                                               Status: ACTIVE
                         Order number: 9
                                                 Type: HYPERAL
*(1) Additives:
      CALCIUM GLUCONATE 5 GM 1
      MAGNESIUM SULFATE 8 GM 2
      POTASSIUM CHLORIDE 20 MEQ
*(2) Solutions:
      DEXTROSE 10% IN WATER 1000 ML
        Duration:
                                          *(4) Start: 04/19/10 13:30
*(3) Infusion Rate: 150 ml/hr
*(5) Med Route: IV
                                               Stop: 04/22/10 24:00
                                              Last Fill: 04/19/10 09:07
         Schedule:
(8) Admin Times:
                                               Quantity: 8
```

```
*(9)
         Provider: PHARMACIST, SEVENTEEN [w]
                                           Cum. Doses: 8
 (10) Other Print:
 (11) Remarks:
      IV Room: ONE BCMA
      Entry By: PHARMACIST, SEVENTE
                                           Entry Date: 04/19/10 07:30
Individual IV Labels Apr 19, 2010@09:30:57 Page: 1 of 3 BCMA,ONE HUNDRED-PATIENT Ward: BCMA A
                         Ward: BCMA
Room-Bed: 14-C Ht(cm): _
Wt(kq): _
  PID: 666-33-0100
  DOB: 04/07/35 (75)
                                               Wt(kg): ____
       CALCIUM GLUCONATE 5 GM (1)
                                         C 04/19 04/22 A
      MAGNESIUM SULFATE 8 GM (2)
       POTASSIUM CHLORIDE 20 MEQ
       in DEXTROSE 10% IN WATER 1000 ML 150 ml/
    1. 100115V56 CALCIUM GLUCONATE 5 GM (1)
               POTASSIUM CHLORIDE 20 MEQ
               DEXTROSE 10% IN WATER 1000 ML
               150 ml/hr
               1[8]
 2. 100115V57 MAGNESIUM SULFATE 8 GM (2)
               POTASSIUM CHLORIDE 20 MEQ
               DEXTROSE 10% IN WATER 1000 ML
        Enter ?? for more actions
NL Print New Labels
                                  RL Reprint IV Labels
Select Item(s): Next Screen// RL Reprint IV Labels
Count as daily usage? Yes// NO (No)
Select from 1 - 8 or <RETURN> to select by BCMA ID: 1
100115V64
[9] 0100 BCMA 04/19/10
BCMA, ONE HUNDRED-PATIENT 14-C
______
DEXTROSE 10% IN WATER 1000 ML
CALCIUM GLUCONATE 5 GM
POTASSIUM CHLORIDE 20 MEQ
______
ROUTE: INTRAVENOUS
150 ml/hr
Fld by:____Chkd by:__
1[8]
```

A Property of the Property of

Note: This label is an exact copy of the one printed in the 'Print New Labels' above for Label 1 with the exception of the barcode ID.

8.2.1.3. Scheduled Labels (IV) [PSJI LBLS]

The *Scheduled Labels (IV)* option prints labels for a particular scheduled manufacturing time. Usually a Manufacturing List has been run prior to the printing of the labels. If this has been done, the labels will print immediately and in the same order as on the Manufacturing List. The use of this option also causes workload counts in the IV STATS file the first time they are

274

printed. If they are printed a second time (e.g., due to a paper jam), the system knows they have been previously counted and will not count them in workload counts again. However, if the Ward List is re-run, and scheduled labels are printed again, the labels will be counted again in the workload.

This option displays the unique Bar Code ID for each label printed.

Example: IV Scheduled Labels

```
Select Label Menu (IV) Option: Scheduled Labels (IV)
Schedule labels for DATE: TODAY// <Enter> (MAR 19, 2002)
     The manufacturing times on file are:
         1 14:00 PIGGYBACKS covering 1600 to 1559.
          2 11:00 ADMIXTURES AND PRIMARIES covering 0700 to 0659.
          3 12:00 HYPERALS covering 1400 to 1359.
4 14:00 SYRINGE covering 1400 to 1359.
          5 14:00 CHEMOTHERAPY covering 1400 to 1359.
Enter manufacturing time(s): 1
 [64] 0001 1 EAST 03/19/02
PSJPATIENT1, ONE B-12
MVI 10 ML
0.9% SODIUM CHLORIDE 1000 ML
Dose due at: 03/19/02 1300
INFUSE OVER 8 HOURS.
QDAILY
09-
Fld by: ____ Chkd by: ____
1[4]
[64] 0001 1 EAST 03/19/02
PSJPATIENT1, ONE B-12
MVI 10 ML
0.9% SODIUM CHLORIDE 1000 ML
Dose due at: 03/19/02 1700
INFUSE OVER 8 HOURS.
ODAILY
Fld by: ____ Chkd by: ___
[64] 0001 1 EAST 03/19/02
PSJPATIENT1, ONE B-12
MVI 10 ML
0.9% SODIUM CHLORIDE 1000 ML
```

Dose due at: 03/19/02 2100
INFUSE OVER 8 HOURS.

QDAILY
09
Fld by: ____ Chkd by: ___
3[4]

739V747

[64] 0001 1 EAST 03/19/02
PSJPATIENT1,ONE B-12

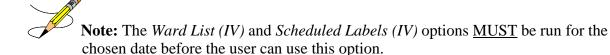
MVI 10 ML
0.9% SODIUM CHLORIDE 1000 ML

Dose due at: 03/20/02 0900
INFUSE OVER 8 HOURS.
QDAILY
09 Fld by: ___ Chkd by: ___
4[4]

8.2.1.4. Reprint Scheduled Labels (IV) [PSJI LBLR]

The *Reprint Scheduled Labels (IV)* option allows scheduled labels to be reprinted in case of printer problems, or other occurrences, in which a portion of the scheduled labels failed to print. Labels printed with the reprint option will only be counted as usage if they were not counted during the original printing of scheduled labels. Each IV label will contain a unique Bar Code ID printed as the first line of the label.

Once a date has been selected, only manufacturing times for which scheduled labels have been attempted will be displayed for reprinting. The pharmacist is prompted for the patient's name(s) and the order number of the last and next usable labels. If ?? is entered at a prompt for order number, a profile will be displayed showing only orders for that patient which are on the current ward list. If no entry is made for the patient's name and order number on the "NEXT usable label:" prompt, labels will be printed from the "LAST usable label" selected, to the end.



This option also checks the status of the order. If the order has been documented as Completed or Given by BCMA, the label will not be re-printed.

8.2.1.5. Test Control Codes (IV) [PSJI CONTROL CODES]

The *Test Control Codes (IV)* option allows the user to print an IV label for the purpose of verifying the control code definitions. These control code definitions are needed for the Zebra

printers and are input by IRM into the TERMINAL TYPE file. An entire label is not printed, just a Bar Code ID and one line of underscores.

Example: Testing Control Codes

```
Select Label Menu (IV) Option: TESt Control Codes (IV)
Select IV ROOM NAME: <Enter> TST ISC ROOM

You are signed on under the TST ISC ROOM IV ROOM

Current IV LABEL device is: <Enter> ZEBRA 1

Current IV REPORT device is: <Enter> NT TELNET TERMINAL

(Please make any initial adjustments before selecting the label device.)

Print labels on DEVICE: ZEBRA 1// <Enter> Zebra Barcode Printer

*nnnVnnn*

*nnnVnnn*

Is the label alignment correct? Yes//
```

8.2.2. REPorts (IV) [PSJI REPORTS]

The *REPorts (IV)* option leads to the selection of one of the pre-set reports of the IV module. This option contains five sub-options.

Example: IV Reports

```
Select IV Menu Option: REPorts (IV)

Select REPorts (IV) Option: ?

Active Order List (IV)

INpatient Stop Order Notices

IV Drug Formulary Report (IV)

Patient Profile Report (IV)

Renewal List (IV)
```

8.2.2.1. Active Order List (IV) [PSJI ACTIVE]

The Active Order List (IV) creates a report to show all orders that are active at the time that this report is run. This report is similar to the Ward List (IV) option, since the Ward List report also contains all active orders when it is run; however, this report maintains the following attributes:

• Can be run at any time rather than only at a start of coverage time

- Will not affect the calculation of number of labels needed after order entry (Running the *Ward List (IV)* affects the count of labels needed in label prompt, Action (PBS))
- Will contain all types of IV orders (hyperals, admixtures, piggybacks, chemos, and syringes)
- Can be run for specific ward(s)

Note: At the "Start at WARD:" or "Stop at WARD:" prompts, the user can enter **^OUTPATIENT** to get reports for Outpatient IVs. The user can enter ward location, synonym, or name of service. The IV module prints this report in alphabetical order. Therefore, the user should carefully select the beginning and ending wards to make sure the beginning ward is alphabetically before the ending ward.

Example: IV Active Order List

```
Select REPorts (IV) Option: Active Order List (IV)
Start at WARD: BEG// ?
Press <RETURN> to start from the first ward
or enter "^Outpatient" for Outpatient IV
or enter any ward.
Start at WARD: BEG// 1 EAST
Stop at WARD: END// ?
Press <RETURN> to stop at the last ward
or enter "^Outpatient" for Outpatient IV
or enter any ward.
Stop at WARD: END// 1 EAST
Active order list
Printed on: MAR 19,2001 13:51
Patient name
                          Order
                                          Stop date
                                                               Provider
                              **** Ward: 1 EAST ****
       MVI 10 ML
                                          MAR 20,2001 24:00 PSJPROVIDER,ONE
PSJPATIENT1,ONE 0.9% SODIUM CHLORIDE 1000 ML
0001 [64] INFUSE OVER 8 HOURS.
              QDAILY (09)
       POTASSIUM CHLORIDE 40 MEQ MAR 26,2001 24:00 PSJPROVIDER,ONE
PSJPATIENT1,ONE 0.9% SODIUM CHLORIDE 1000 ML
0001 [65] 100 ml/hr
Select REPorts (IV) Option:
```

8.2.2.2. INpatient Stop Order Notices [PSJ EXP]

The *INpatient Stop Order Notices* option produces a list of patients' medication orders that are about to expire. Action must be taken (using VA FORM 10-1158) if these medications are to be re-ordered.

The next prompt allows the pharmacist to select by group (**G**), ward (**W**), clinic (**C**), or patient (**P**). When group is selected, a prompt to select by ward group (**W**) or clinic group (**C**) displays. If the user chooses to print by ward, the selection to sort by administration teams is displayed. ALL teams (default selection), multiple teams, or one administration team may be chosen.

Start and stop dates will be prompted next.

This option will list both Unit Dose orders and IV orders. The user may choose to print All, which is the default, or either the Unit Dose or IV orders.

Special Instructions for Unit Dose orders and Other Print Information for IV orders are listed on the report. IV orders are sorted by the Orderable Item of the first additive or solution in the order. The Orderable Item with each additive and solution is displayed along with the strength/volume specified. The schedule type for all IV orders is assumed to be continuous.

Example: Inpatient Stop Order Notices

```
Select Reports Menu Option: INpatient Stop Order Notices
Select by GROUP (G), WARD (W), CLINIC (C), or PATIENT (P): PATIENT <Enter>
Select PATIENT:
                 PSJPATIENT2,TWO 000-00-0002 02/22/42 1 West
Enter start date: T (SEP 19, 2000)
Enter stop date: T+7 (SEP 26, 2000)
List IV orders, Unit Dose orders, or All orders: ALL// <Enter>
Select PRINT DEVICE: 0;80 TELNET
...this may take a few minutes...
                       ...you really should QUEUE this report, if possible...
Enter RETURN to continue or '^' to exit: <Enter>
AS OF: 09/19/00 13:14
                                                                  Page: 1
                   THE FOLLOWING MEDICATIONS WILL EXPIRE
                FROM 09/19/00 00:01 THROUGH 09/26/00 24:00
         TO CONTINUE MEDICATIONS, PLEASE REORDER ON VA FORM 10-1158.
 PSJPATIENT2, TWO
   JPATIENT2,TWO Ward: 1 West
PID: 000-00-0002 Room-Bed: A-6
                           Ward: 1 West
                                                 Ht(cm): 167.64 (04/21/99)
   DOB: 02/22/42 (58)
                                                  Wt(kg): 85.00 (04/21/99)
   Sex: MALE
                                                Admitted: 09/16/99
    Dx: TEST PATIENT
  CrCL: <Not Found>
                                               BSA (m2): 1.59
 Allergies: CARAMEL, CN900, LOMEFLOXACIN, PENTAMIDINE, PENTAZOCINE, CHOCOLATE,
          NUTS, STRAWBERRIES, DUST
 NV Aller.: AMOXICILLIN, AMPICILLIN, TAPE, FISH, FLUPHENAZINE DECANOATE
      ADR:
                                                             Status/Info
 Medication
                                       ST Start Stop
                                                              Provider
  Dosage
  in 0.45% NACL 100 ML QID
 AMPICILLIN 1 GM
                                                    PSJPROVIDER, ONE
 IV QID
```

```
PENTAMIDINE ISETHIONATE 1 MG
                                    C 09/19 09/22/00 18:00 A
  in 0.45% NACL 1000 ML 8 MG/HR
                                                   PSJPROVIDER, ONE
 IV 8 MG/HR@1
ACETAMINOPHEN 300/CODEINE 30 TAB C 09/16 09/22/00 22:00 A
Give: 2 TABS PO QDAILY
                                                   PSJPROVIDER, ONE
Give: APPLY SMALL AMOUNT TOP QDAILY

Special Instructions: TECH
                                                   PSJPROVIDER, ONE
                                    C 09/18 09/22/00 22:00 A
RANITIDINE TAB
Give: 150MG PO BID
                                                   PSJPROVIDER, ONE
THEOPHYLLINE CAP, SA
                                      C 09/18 09/22/00 22:00 A
Give: 400MG PO OID
                                                   PSJPROVIDER, ONE
    Special Instructions: TESTING
PSJPATIENT2,TWO
               000-00-0002 1 West
```

8.2.2.3. IV Drug Formulary Report (IV) [PSJI DRUG FORM]

The *IV Drug Formulary Report (IV)* option creates a report to allow the user to print out all information on any of the defined IV drugs. It is a VA FileMan report; therefore, the user can choose which fields to print.

Example: IV Drug Formulary Report

```
Select REPorts (IV) Option: IV Drug Formulary Report (IV)
Are you printing drug information from ...
the IV ADDITIVE file or IV SOLUTION file ? ADDITIVE// <Enter> ADDITIVE
SORT BY: PRINT NAME// <Enter>
START WITH PRINT NAME: FIRST// <Enter>
FIRST PRINT FIELD: ??
   Choose from:
   .01 PRINT NAME
1 GENERIC DRUG
   2
              DRUG UNIT
               NUMBER OF DAYS FOR IV ORDER
   3
               USUAL IV SCHEDULE
              ADMINISTRATION TIMES
             QUICK CODE (multiple)
             AVERAGE DRUG COST PER UNIT
ELECTROLYTES (multiple)
          SYNONYM (multiple)
DRUG INFORMATION (word-processing)
*STATUS
   10
   11
   12
               INACTIVATION DATE
   13
               CONCENTRATION
               MESSAGE
   15
               PHARMACY ORDERABLE ITEM
               *PRIMARY DRUG
   16
               USED IN IV FLUID ORDER ENTRY
     TYPE '&' IN FRONT OF FIELD NAME TO GET TOTAL FOR THAT FIELD,
        '!' TO GET COUNT, '+' TO GET TOTAL & COUNT, '#' TO GET MAX & MIN,
        ']' TO FORCE SAVING PRINT TEMPLATE
     TYPE '[TEMPLATE NAME]' IN BRACKETS TO USE AN EXISTING PRINT TEMPLATE
     YOU CAN FOLLOW FIELD NAME WITH ';' AND FORMAT SPECIFICATION(S)
FIRST PRINT FIELD: .01 PRINT NAME
THEN PRINT FIELD: DRUG INFORMATION (word-processing)
THEN PRINT FIELD: <Enter>
DEVICE: VIRTUAL Right Margin: 80// <Enter>
```

```
IV ADDITIVES LIST
                                              MAR 19,2001 13:54 PAGE 1
PRINT NAME
                               DRUG INFORMATION
10% DEXTROSE
10% DEXTROSE
5% DEXTROSE
5-FLUOURACIL
50% DEXTROSE
ACETAMINOPHEN
                               Trade Name: Polycillin-N Omnipen-N Fluid
AMPICILLIN
                                Compatibility: D5W, NS Stability: In NS
                                8 hrs. at room temp., 72 hrs. refrigerated In
                                D5W 2 hrs. at room temp., 4 hrs. refrigerated
                               Administration: iGM or less in 50ML over 30
                                minutes Over iGM in 100ML over 60 minutes
AMPICILLIN
C2TESTDRUG
CEFAMANDOLE
CEFAZOLIN
IV ADDITIVES LIST
                                              MAR 19,2001 13:54 PAGE 2
PRINT NAME
                               DRUG INFORMATION
CEFOXITIN
CEFTRIAXONE
CEPHAPIRIN
CIMETIDINE
FUROSEMIDE
FUROSEMIDE
GENTAMICIN
GENTAMYCIN
HEPARIN
KCL
MVI
OXACILLIN
PENICILLIN G
POTASSIUM CHLORIDE XXXXXXXXXX
```

8.2.2.4. Patient Profile Report (IV) [PSJI PROFILE REPORT]

The *Patient Profile Report (IV)* option will allow a patient profile to be printed. With each profile printed, a view of each order within the profile can also be printed. Additionally, with each view the user can choose to have the activity log and the label log printed.

Example: IV Patient Profile Report

D MD CDTMC				
Dx: TESTING CrCL: <not found=""></not>		SA (m2):		
Pharmacy Narrative:	В	OA (III Z) •		
Allergies: No Allergy Assessment ADR:				
# Additive	Last fill	Type Start	Stop Stat	
1 POTASSIUM CHLORIDE 40 MEQ in 0.9% SODIUM CHLORIDE 1000 MI	MAR 19 12:06	#2 A 03,	/19 03/26 A	
ml/hr 2 MVI 10 ML in 0.9% SODIUM CHLORIDE 1000 MI	MAR 19 12:06 #4	P 03/19	03/20 A	
3 CEFAMANDOLE 1 GM in 0.9% SODIUM CHLORIDE 100 ML	** N/P ** #0 QID ON CALL			
4 FLUOROURACIL INJ, SOLN	** N/P ** #0	****	**** P R	
Give: 100MG/2ML PO QDAILY 5 TIMOLOL SOLN,OPH Give: OU Q12H	** N/P ** #0	P ****	**** P	
6 MVI 5 ML	Not Activ MAR 15 12:47 #3	e		
in 0.9% SODIUM CHLORIDE 500 ML 7 MVI 10 ML				
in NORMAL SALINE 1000 ML QDAILY 8 C2TESTDRUG 1 LITER	Z .			
in 0.9% SODIUM CHLORIDE 100 ML				
Patient: PSJPATIENT1,ONE		Status: ACT	 IVE	
*(1) Additives: Order	number: 65	Type: ADM	IXTURE <din></din>	
POTASSIUM CHLORIDE 40 MEQ *(2) Solutions:				
0.9% SODIUM CHLORIDE 1000 N Duration: *(4) Sta:				
*(3) Infusion Rate: 100 ml/hr	# <i>(C)</i>	G1 - 02.46	06/01 04:00	
*(5) Med Route: IV *(7) Schedule:	*(6) Li	Stop: 03/2 ast Fill: 03/1		
*(7) Schedule: (8) Admin Times:		Ouantity: 20		
*(9) Provider: PSJPROVIDER,((10) Other Print:	ONE [es] Cur	m. Doses: 21		
(11) Remarks:				
Entry By: PSITEROVIDER ONE	Ent	trv Date: 03/1	19/01 11:30	
Energy By Tool Rovi BERGONE				
ACTIVITY LOG:	***			
	US1			
ACTIVITY LOG:	US1			
ACTIVITY LOG: # DATE TIME REASON	US:			
ACTIVITY LOG: # DATE TIME REASON		ER ====================================	TRACK	COUNT
ACTIVITY LOG: # DATE TIME REASON No activity LOG to report. LABEL LOG: # DATE/TIME ACTION USE 1 MAR 19,2001@11:31:23		ER ====================================		
ACTIVITY LOG: # DATE TIME REASON No activity LOG to report. LABEL LOG: # DATE/TIME ACTION USE 1 MAR 19,2001@11:31:23 SUSPENDED PSC 2 MAR 19,2001@11:47:58	CR	ER ====================================		
ACTIVITY LOG: # DATE TIME REASON No activity LOG to report. LABEL LOG: # DATE/TIME ACTION USE 1 MAR 19,2001@11:31:23 SUSPENDED PSO 2 MAR 19,2001@11:47:58 DISPENSED PSO 3 MAR 19,2001@11:50:12	ER ====================================	ER ====================================	ORDER ACTION	
ACTIVITY LOG: # DATE TIME REASON No activity LOG to report. LABEL LOG: # DATE/TIME ACTION USE 1 MAR 19,2001@11:31:23	ER JPHARMACIST, ONE	ER ====================================	ORDER ACTION	
ACTIVITY LOG: # DATE TIME REASON No activity LOG to report. LABEL LOG: # DATE/TIME ACTION USE 1 MAR 19,2001@11:31:23 SUSPENDED PSO 2 MAR 19,2001@11:47:58 DISPENSED PSO 3 MAR 19,2001@11:50:12 RECYCLED PSO 4 MAR 19,2001@12:05:35 DISPENSED PSO 5 MAR 19,2001@12:06:28	ER JPHARMACIST, ONE JPHARMACIST, ONE	ER ====================================	ORDER ACTION INDIVIDUAL	YES

```
6 MAR 19,2001@13:45:31
DISPENSED PSJPHARMACIST,ONE 20 SCHEDULED NO

Enter RETURN to continue or '^' to exit: ^

Select REPorts (IV) Option:
```

8.2.2.5. Renewal List (IV) [PSJI RNL]

The *Renewal List (IV)* option prints a list of all orders that need to be renewed on the date the user has specified. These orders will expire on the given date if they are not renewed.

The user will enter the beginning date and ending date of the renewal list. For example, if the user wants to know what orders will expire from noon today to noon tomorrow, T@1200 can be entered as the beginning date and T+1@1200 can be entered as the ending date.



Note: At the "Start at WARD:" or "Stop at WARD:" prompts, the user can enter ^OUTPATIENT to get reports for Outpatient IVs.

Example: IV Renewal List

```
Select REPorts (IV) Option: Renewal List (IV)
Enter beginning date: T@0001// <Enter> 3/20@0001 (MAR 20, 2001@00:01)
Enter ending date: T@2400// <Enter> 3/20@2400 (MAR 20, 2001@24:00)
Start at WARD: BEG// 1 EAST
Stop at WARD: END//
                       1 EAST
Renewal list from MAR 20,2001 00:01 to MAR 20,2001 24:00
Printed on: MAR 19,2001 14:44
Patient name
                              Order Stop date Provider
                                **** Ward: 1 EAST ****
                 MVI 10 ML
                                               MAR 20,2001 24:00 PSJPROVIDER,ONE
PSJPATIENT1,ONE 0.9% SODIUM CHLORIDE 1000 ML 0001 [64] INFUSE OVER 8 HOURS.
PSJPATIENT,
0001 [64] INFUSE OVEN
QDAILY (09-)
Select REPorts (IV) Option:
```

8.2.3. SUSpense Functions (IV) [PSJI SUSMENU]

The *SUSpense Functions (IV)* menu option will allow the user to choose from the available suspense options within the IV module. This option contains six sub-options.

Example: IV Suspense Functions Menu

```
Select IV Menu Option: SUSpense Functions (IV)

Select SUSpense Functions (IV) Option: ?

Delete Labels from Suspense (IV)
    Individual Order Suspension (IV)
    Labels from Suspense (IV)
    Manufacturing Record for Suspense (IV)
    Reprint Labels from Suspense (IV)
    Suspense List (IV)
```

8.2.3.1. Delete Labels from Suspense (IV) [PSJI SUSLBDEL]

The *Delete Labels from Suspense (IV)* option allows the user to delete labels for orders that have been placed on suspense. The order is not affected by this option, only the labels are deleted.

Example: Delete IV Labels from Suspense

```
Select SUSpense Functions (IV) Option: DELete Labels from Suspense (IV)
Select PATIENT: PSJPATIENT1, ONE 000-00-0001 08/18/20 1 EAST
  ...one moment, please...
Patient Name PSJPATIENT1, ONE (1 EAST)
Order Number Order
                                                               Suspended
                                         4 labels MAR 19,2001 11:30:49
64
                           MVI 10 ML
                            0.9% SODIUM CHLORIDE 1000 ML
                            INFUSE OVER 8 HOURS.
                            QDAILY (09)
65
                                           20 labels MAR 19,2001 11:31:21
                           POTASSIUM CHLORIDE 40 MEQ
                           0.9% SODIUM CHLORIDE 1000 ML
                            100 ml/hr
Select Order Number: 64
Deleted.
Select SUSpense Functions (IV) Option:
```

8.2.3.2. Individual Order Suspension (IV) [PSJI INDIVIDUAL SUSPENSE]

The *Individual Order Suspension (IV)* option allows the user to suspend labels for a specific active order. The user can only suspend ten labels at a time.

These labels will then be available for the IV room to release for doses due within the present coverage interval or for the next coverage interval if the Ward List for that batch has already been run.

Example: IV Individual Order Suspension

```
Select SUSpense Functions (IV) Option: Individual Order Suspension (IV)
Select PATIENT: PSJPATIENT1, ONE
                                           000-00-0001 08/18/20 1 EAST
Patient Information Mar 19, 2001@14:55:29
PSJPATIENT1,ONE Ward: 1 EAST
PID: 000-00-0001 Room-Bed: B-12 Ht(c)
DOB: 08/18/20 (80) Wt()
                                                              Page: 1 of 1
                                                    Ht(cm): ____(__
                                                    Wt(kg):
                                                  Admitted: 05/03/00
  Sex: MALE
   Dx: TESTING
                                          Last transferred: ******
 Allergies/Reactions: No Allergy Assessment
 Remote:
 Adverse Reactions:
 Inpatient Narrative:
 Outpatient Narrative:
          Enter ?? for more actions
Enter ?? for more actions
PU Patient Record Update NO New Order Entry
DA Detailed Allergy/ADR List IN Intervention Menu
VP View Profile
Select Action: View Profile// <Enter> View Profile
SHORT, LONG, or NO Profile? SHORT// <Enter> SHORT
  Profile

JPATIENT1,ONE

PID: 000-00-0001

DOB: 08/18/20 (80)

Sex: MALE

TESTING

Ward: 1 EAST

Wt(kg): _____(_

Admitted: 05/03/00

Last transferred: ********

BSA (m2): _____

Start St
                                                               Page: 1 of 1
IV Profile
PSJPATIENT1,ONE
                                                    Ht(cm): ____(___
  CrCL: <Not Found>
                           Last fill
# Additive
                                                    Type Start Stop Stat
1 POTASSIUM CHLORIDE 40 MEQ MAR 19 12:06 #2 A
                                        MAR 19 12:06 #2 A 03/19 03/26 A
   in 0.9% SODIUM CHLORIDE 1000 ML 100
    ml/hr
2 MVI 10 ML
                                  MAR 19 12:06 #4 P 03/19 03/20 A
   in 0.9% SODIUM CHLORIDE 1000 ML QDAILY
           -----Pending-----2----2
3 FLUOROURACIL INJ,SOLN ** N/P ** #0 **** **** P R
    Give: 100MG/2ML PO QDAILY
**** ***** p
    Give: OU Q12H
         Enter ?? for more actions
Enter ?? for more actions
PI Patient Information SO Select Order
PU Patient Record Update NO (New Order Entry)
Select Action: Quit// 2
Number of labels to suspend: 2 ..... 2 Labels suspended !
```

8.2.3.3. Labels from Suspense (IV) [PSJI SUSLBLS]

The Labels from Suspense (IV) option prints all labels that have been suspended since the last print of labels from suspense. Once labels have been printed, they are erased from this file and may not be printed again using this option. Use the Reprint Labels from Suspense (IV) option if the labels need to be reprinted.

Example: Printing IV Labels from Suspense

```
Select SUSpense Functions (IV) Option: LAbels from Suspense (IV)
[3] 9678 7A SURG 03/19/02
PSJPATIENT9, NINE 724-A
CEFTRIAXONE 10 GM
KCL 20MEQ/D5/NACL 0.9% 1000 ML
  KCL 20MEQ/D5/NACL {2}
In Syringe: 10
Dose due at: 01/12/02 0924
FOR I.M. IJECTION
START NOW
ONCE
Fld by: ___ Chkd by: _
[64] 0001 1 EAST 03/19/02
PSJPATIENT1, ONE B-12
MVI 10 ML
0.9% SODIUM CHLORIDE 1000 ML
Dose due at:
INFUSE OVER 8 HOURS.
ODAILY
Fld by: ____ Chkd by: __
1[2]
 [64] 0001 1 EAST 03/19/02
PSJPATIENT1, ONE B-12
MVI 10 ML
0.9% SODIUM CHLORIDE 1000 ML
Dose due at:
INFUSE OVER 8 HOURS.
QDAILY
09- Fld by: _
                _ Chkd by: _
2[2]
```

8.2.3.4. Manufacturing Record for Suspense (IV) [PSJI SUSMAN]

The *Manufacturing Record for Suspense (IV)* option will compile all orders that are on suspense and print a Manufacturing List similar to the list produced by the *Manufacturing List (IV)* option. If the IV room fills a large number of IV orders from suspense, the user might want to use this Manufacturing Record to help organize this workload.

Example: Manufacturing Record for Suspense

8.2.3.5. Reprint Labels from Suspense (IV) [PSJI SUSREP]

The *Reprint Labels from Suspense (IV)* option will allow suspended labels that have been printed to be reprinted (e.g., if IV label printer was off line during initial printing). Each time labels are printed from suspense, they are assigned a batch number. When a batch of labels has to be reprinted, that batch number is entered and the labels reprinted. The default will always be the most recent batch number.

Example: Reprint IV Labels from Suspense

```
Select SUSpense Functions (IV) Option: REprint Labels from Suspense (IV)
    1) Labels printed on: MAR 19,2002 14:57:26
Reprint batch # 1//
                    Labels printed on MAR 19,2002 14:57:26
 [3] 9678 7A SURG 03/19/02
PSJPATIENT9, NINE
                  724-A
CEFTRIAXONE 10 GM
KCL 20MEQ/D5/NACL 0.9% 1000 ML
  KCL 20MEQ/D5/NACL {2}
In Syringe: 10
Dose due at: 01/12/02 0924
FOR I.M. IJECTION
START NOW
ONCE
Fld by: ___ Chkd by: _
 [64] 0001 1 EAST 03/19/02
PSJPATIENT1, ONE B-12
MVI 100 ML
0.9% SODIUM CHLORIDE 1000 ML
```

```
Dose due at: _____
INFUSE OVER 8 HOURS.

QDAILY

09 Fld by: ____ Chkd by: ____
1[2]
```

8.2.3.6. Suspense List (IV) [PSJI SUSLIST]

The Suspense List (IV) option allows the user to view the future workload of orders that have been placed on suspense (to help plan and organize the IV workload). This list can be viewed on the computer screen, or printed on the report printer device. Multiple printings of this list do not affect the suspense Manufacturing Record or suspense labels.

Example: IV Suspense List



9. Inquiries Options

9.1. Unit Dose

All of the Inquiries Options are located under the *INQuiries Menu* option on the *Unit Dose Medications* menu.

9.1.1. INQuiries Menu [PSJU INQMGR]

The *INQuiries Menu* option allows the user to view information concerning standard schedules and drugs. No information in this option can be edited, so there is no danger of disrupting the Unit Dose Medications module's operation. The *INQuiries Menu* contains the following suboptions:

Example: Inquiries Menu

```
Select Unit Dose Medications Option: INQuiries Menu

Select INQuiries Menu Option: ?

Dispense Drug Look-Up
Standard Schedules
```

9.1.2. Dispense Drug Look-Up [PSJU INQ DRUG]

The *Dispense Drug Look-Up* option allows the pharmacist to see what drugs are in the DRUG file, and any Unit Dose information pertaining to them.

At the "Select DRUG:" prompt, the pharmacist can answer with drug number, quick code, or VA drug class code (for IV, solution print name, or additive print name). Information about the selected drug will be displayed.

Example: Dispense Drug Look-Up

```
Select Unit Dose Medications Option: INQuiries Menu
Select INQuiries Menu Option: DIspense Drug Look-Up
Select DRUG: ASP
1 ASPIRIN 10 GRAIN SUPPOSITORIES CN103 02-1:
2 ASPIRIN 325MG CN103 N/F *90-DAY FILL*
3 ASPIRIN 325MG E.C. CN103 *90-DAY FILL*
4 ASPIRIN 325MG E.C. U/D CN103 N/F TAB
5 ASPIRIN 325MG U/D CN103
Press <RETURN> to see more, '^' to exit this list, OR
                                                                                    02-18-98
                                                                                                        INPATIENT
CHOOSE 1-5: 5 ASPIRIN 325MG U/D
FORMILIARY TTEM
 A UNIT DOSE DRUG
  DAY (nD) or DOSE (nL) LIMIT:
             UNIT DOSE MED ROUTE:
        UNIT DOSE SCHEDULE TYPE:
               UNIT DOSE SCHEDULE:
CORRESPONDING OUTPATIENT DRUG:
                      ATC MNEMONIC:
                       ATC CANISTER: WEST WING
```

```
SOUTH WING
                                                         12
                               JUNK ONE
                                                         12
                               TESSS
                                                         12
                               11;PS(57.5,
                                                         12
                               13;PS(57.5,
                                                         12
                               14; PS(57.5,
                                                         12
                               15;PS(57.5,
                                                         12
                               16;PS(57.5,
                               17;PS(57.5,
                                                         12
                               18;PS(57.5,
                                                         12
                               21;PS(57.5,
                                                         12
                               22;PS(57.5,
                                                         12
Select DRUG:
```

9.1.2.1. Standard Schedules [PSJU INQ STD SCHD]

It is extremely important for all users to know the method of schedule input. When the user enters a standard schedule, the system will echo back the corresponding Administration times.

At the "Select STANDARD SCHEDULE:" prompt, enter an administration schedule abbreviation to view information pertaining to that schedule. An explanation of the selected schedule will be displayed. To view a list of the available administration schedule abbreviations, enter a question mark (?) at the prompt "Select STANDARD SCHEDULE:".

Example: Standard Schedules

```
Select INQuiries Menu Option: STandard Schedules

Select STANDARD SCHEDULE: q4H 01-05-09-13-17-21

Schedule: Q4H Type: CONTINUOUS
Standard Admin Times: 01-05-09-13-17-21

Select STANDARD SCHEDULE:
```

9.2. IV

The *Drug Inquiry (IV)* option is located under the *IV Menu* option.

9.2.1. Drug Inquiry (IV) [PSJI DRUG INQUIRY]

By means of the *Drug Inquiry (IV)* option, pharmacists and nurses on the wards will have pertinent information concerning IV additives and solutions at their fingertips. At the "Select PRINT NAME:" prompt, the user can enter the print name, synonym, or quick code. If there is no information in the DRUG INFORMATION field of these files, the following message will be displayed:

Example 1: IV Drug Inquiry with No Information

```
Drug information on: 5-FLUOURACIL

Last updated: N/A

*** No information on file. ***
```

If there is information, the system displays the date when the drug information was last updated and the drug information on file for the additive or solution chosen. This information originates from a field called DRUG INFORMATION in both the IV ADDITIVES file and the IV SOLUTIONS file. Data entered may include recommended diluent, concentration, rate of administration, stability, compatibility, precautions, cost, or other current drug information.

Example 2: IV Drug Inquiry with Information

Note: Drug Inquiry is allowed during order entry by entering two question marks (??) at the STRENGTH field of the "Select ADDITIVE:" prompt.

Example 3: IV Additives Lookup

```
Select OPTION NAME: PSJI DRUG INQUIRY Drug Inquiry (IV)

Drug Inquiry (IV)

Are you inquiring on

... an IV ADDITIVE or IV SOLUTION (A/S): ADDITIVE// ADDITIVE

Select IV ADDITIVES PRINT NAME: PIP

1 PIPERACILLIN/TAZOBACTAM 12-03-15 Additive Strength: 3.375 GM
2 PIPERACILLIN/TAZOBACTAM Additive Strength: 2.25 GM
3 PIPERACILLIN/TAZOBACTAM Additive Strength: 4.5 GM

Note: Additive #1 has an "inactivation date" of 12-03-15
```

Example 4: IV Solutions Lookup

```
Select OPTION NAME: PSJI DRUG INQUIRY
Drug Inquiry (IV)

Are you inquiring on

... an IV ADDITIVE or IV SOLUTION (A/S): ADDITIVE// SOLUTION

Select IV SOLUTIONS PRINT NAME: DEXTROSE 5% / NACL

1 DEXTROSE 5% / NACL 0.2% 1000 ML
```

```
2 DEXTROSE 5% / NACL 0.33% 1000 ML
3 DEXTROSE 5% / NACL 0.45% 1000 ML 12-03-15
4 DEXTROSE 5% / NACL 0.9% 1000 ML

Note: Solution #3 has an "inactivation date" of 12-03-15
```

(This page included for two-sided copying.)

10. CPRS Order Checks – How They Work

In CPRS, Order Checks occur by evaluating a requested order against existing patient data. Most order checks are processed via the CPRS Expert System. A few are processed within the Pharmacy, Allergy Tracking System, and Order Entry packages. Order Checks are a real-time process that occurs during the ordering session and is driven by responses entered by the ordering provider. Order Check messages are displayed interactively in the ordering session.

Order Checks review existing data and current events to produce a relevant message, which is presented to patient caregivers. Order Checks use the CPRS Expert System (OCX namespace), to define logical expressions for this evaluation and message creation. In addition to the expert system, Order Checks have some hard-coded algorithms. For example, the drug-drug interaction order check is made via an entry point in the pharmacy package whereas Renal Functions for Patients Over 65 is defined as a rule in the CPRS Expert System.

10.1. Order Check Data Caching

Data caching was recently added to improve the speed of order checks. Before data caching, order checks could be slow because each order check retrieved data from the other VISTA packages—even if the order checks used the same data. With data caching, the first order check in an ordering session retrieves data from other VISTA packages, uses the data to evaluate whether it should display a warning, and then stores the retrieved data in the ^XTMP("OCXCACHE" global for five minutes. The order checks that occur in the next five minutes can use the cached data, if it is the appropriate data, instead of retrieving data from the other packages. After five minutes, the cached data expires, and order checks must retrieve new data from the VISTA packages.

For example, before data caching was implemented, if an order check took 3 seconds to retrieve data from other VISTA packages, and there were 12 order checks, clinicians might wait 36 seconds to sign orders. With data caching, the first order check might take 3 seconds to retrieve the data, but subsequent order checks could use the cache and might take only .03 seconds each. That would be 3.33 seconds compared to 36 seconds. The numbers in this example are for illustration only and do not reflect real system speed. However, data caching should speed up order checks.

To avoid using all available disk space for storing data from order checks, there are several ways to clear the ^XTMP ("OCXCACHE" global. ORMTIME removes data from the global when it runs. The suggested frequency for running ORMTIME is every 30 minutes, but not every site runs it that frequently. Kernel clean up utilities also remove data from the cache when they run, which is usually every 24 hours. If needed, users that have access to the programmer's prompt can manually clear the cache from that prompt by using PURGE^OCXCACHE.

(This page included for two-sided copying.)

11. Error Messages

11.1. Error Information

The text in the error message and reason column will be displayed to the user. The type of error is displayed in Column 1.

There are three levels of error messages:

System

When such an error occurs, no Drug Interaction, Duplicate Therapy, or Dosing order checks will be performed. Other order checks that do not use the COTS database (FDB) will still be performed such as allergy/ADRs, duplicate drug (for outpatient only) and new CPRS order checks, etc.

Drug

The second error level is for the drug and no Drug Interaction, Duplicate Therapy, or Dosing order checks will be performed for a specific drug. Drug level errors can occur for the prospective drug (drug being processed) or the profile drug. If a drug level error occurs on the prospective drug, no profile drug errors will be displayed. The only exception to this is when you are processing an IV order with multiple prospective drugs (i.e. multiple IV Additives). Profile drug level errors will only be shown once per patient session.

There are two reasons that a drug level error is generated; the drug is not matched to NDF or the drug is matched to NDF, but the VA Product to which it is matched does not have a GCNSEQNO assigned or the GCNSEQNO assigned does not match up to the GCNSEQNO in the COTS database. The latter (GCNSENO mismatch) is rare.

Order

The third error level is for the order. Order level errors will only occur with dosing order checks. Please see the *Dosing Order Check User Manual* for more information.

Error Level	Error Message	Reason	Why message is being displayed
System	No Enhanced Order Checks can be	Vendor Database cannot be	The connectivity to the vendor database has gone down. A MailMan message is
	performed.	reached.	sent to the G. PSS ORDER CHECKS
			mail group when the link goes down and
			when it comes back up.
System	No Enhanced Order	The connection to	A user has executed the Enable/Disable
	Checks can be	the vendor	Vendor Database Link [PSS
	performed.	database has been	ENABLE/DISABLE DB LINK] option
		disabled.	and disabled the interface.
System	No Enhanced Order	Vendor database	The vendor database (custom and standard
	Checks can be	updates are being	data) is being updated using the DATUP
	performed	processed	(Data Update) process.

Error Level	Error Message	Reason	Why message is being displayed
System	No Enhanced Order Checks can be performed	An unexpected error has occurred	There is a system network problem and the vendor database cannot be reached or a software interface issue.
Drug	Enhanced Order Checks cannot be performed for Local or Local Outpatient Drug: <drug name=""></drug>	Drug not matched to NDF	The local drug being ordered/ or on profile has not been matched to NDF. Matching the drug to a VA Product will eliminate this message.
Drug	Order Checks could not be done for Remote Drug: <drug name="">, please complete a manual check for Drug Interactions and Duplicate Therapy. Remote order indicator.</drug>		If this error message is displayed, it means that the VA product that the local or remote drug being ordered/or on the local or remote profile does not have a GCNSEQNO or in rare cases, the GCNSEQNO assigned to the VA Product does not match up with a GCNSEQNO in the vendor database.
Drug	Enhanced Order Checks cannot be performed for Orderable Item: <oi name=""></oi>	No active Dispense Drug found	Highly unlikely that this error would be seen. At the time the order check was being performed the orderable item did not have an active dispense drug associated.

12. Glossary

Action Prompts

There are three types of Inpatient Medications "Action" prompts that occur during order entry: ListMan, Patient/Order, and Hidden action prompts.

ListMan Action Prompts

+ Next Screen

Previous Screen

UP Up a Line
DN Down a Line

> Shift View to Right < Shift View to Left

FS First screen LS Last Screen GO Go to Page

RD Re Display Screen

PS Print Screen
PT Print List
SL Search List

Q Quit

ADPL Auto Display (on/off)

Patient/Order Action

Prompts

PU Patient Record Updates
DA Detailed Allergy/ADR List

VP View Profile
NO New Orders Entry
IN Intervention Menu
PI Patient Information

SO Select Order DC Discontinue

ED Edit
FL Flag
VF Verify
HD Hold
RN Renew

AL Activity Logs

OC On Call

NL Print New IV LabelsRL Reprint IV LabelsRC Recycled IVDT Destroyed IV

CA Cancelled IV

Hidden Action Prompts

LBL Label Patient/Report
JP Jump to a Patient

OTH Other Pharmacy Options

MAR MAR Menu

DC Speed Discontinue
RN Speed Renew
SF Speed Finish
SV Speed Verify

CO Copy

N Mark Not to be Given
I Mark Incomplete
DIN Drug Restr/Guide
DA Display Drug Allergies
OCI Overrides/Interventions
CK Check Interactions

Active Order

Any order which has not expired or been discontinued. Active orders also include any orders that are on hold or on call.

Activity Reason Log

The complete list of all activity related to a patient order. The log contains the action taken, the date of the action, and the user who took the action.

Activity Ruler

The activity ruler provides a visual representation of the relationship between manufacturing times, doses due, and order start times. The intent is to provide the on-the-floor user with a means of tracking activity in the IV room and determining when to call for doses before the normal delivery. The activity ruler can be enabled or disabled under the *SIte Parameters (IV)* option.

Additive

A drug that is added to an IV solution for the purpose of parenteral administration. An additive can be an electrolyte, a vitamin or other nutrient, or an antibiotic. Only electrolyte or multivitamin type additives can be entered as IV fluid additives in CPRS.

ADMINISTRATION SCHEDULE file

File #51.1. This file contains administration schedule names and standard dosage administration times. The name is a common abbreviation for an administration schedule type (e.g., QID, Q4H, PRN). The administration time entered is in military time, with each time separated from the next by a dash, and times listed in ascending order.

Administering Teams

Nursing teams used in the administration of medication to the patients. There can be a number of teams assigned to take care of one ward, with specific rooms and beds assigned to each

team.

Admixture An admixture is a type of intravenously administered

medication comprised of any number of additives (including zero) in one solution. It is given at a specified flow rate; when

one bottle or bag is empty, another is hung.

Allergy/ADR Order Check

The screening of a patient's documented allergies or adverse reactions against a medication ordered by a provider.

APSP INTERVENTION file

File #9009032.4. This file is used to enter pharmacy interventions. Interventions in this file are records of occurrences where the pharmacist had to take some sort of action involving a particular prescription or order. A record would record the provider involved, why an intervention was necessary, what action was taken by the pharmacists, etc.

Average Unit Drug Cost

The total drug cost divided by the total number of units of measurement.

BCMA

A VistA computer software package named Bar Code Medication Administration. This package validates medications against active orders prior to being administered to the patient.

BSA

Body Surface Area. The Dubois formula is used to calculate the Body Surface Area using the following formula:

BSA
$$(m^2) = 0.20247 \text{ x Height } (m)^{0.725} \text{ x}$$

Weight $(kg)^{0.425}$

The equation is performed using the most recent patient height and weight values that are entered into the vitals package.

The calculation is not intended to be a replacement for independent clinical judgment.

Calc Start Date

Calculated Start Date. This is the date that would have been the default Start Date/Time for an order if no duration was received from CPRS. Due to the existence of a duration, the default Start Date/Time of the order becomes the expected first dose.

Calc Stop Date

Calculated Stop Date. This is the date that would have been the default Stop Date/Time for an order if no duration was received from CPRS. Due to the existence of a duration, the default Stop Date/Time of the order becomes the expected first dose plus the duration.

Chemotherapy

Chemotherapy is the treatment or prevention of cancer with chemical agents. The chemotherapy IV type administration can be a syringe, admixture, or a piggyback. Once the subtype (syringe, piggyback, etc.) is selected, the order entry follows the same procedure as the type that corresponds to the selected subtype (e.g., piggyback type of chemotherapy follows the same entry procedure as regular piggyback IV).

Chemotherapy "Admixture"

The Chemotherapy "Admixture" IV type follows the same order entry procedure as the regular admixture IV type. This type is in use when the level of toxicity of the chemotherapy drug is high and is to be administered continuously over an extended period of time (e.g., seven days).

Chemotherapy "Piggyback"

The Chemotherapy "Piggyback" IV type follows the same order entry procedure as the regular piggyback IV type. This type of chemotherapy is in use when the chemotherapy drug does not have time constraints on how fast it must be infused into the patient. These types are normally administered over a 30 - 60 minute interval.

Chemotherapy "Syringe"

The Chemotherapy "Syringe" IV type follows the same order entry procedure as the regular syringe IV type. Its administration may be continuous or intermittent. The pharmacist selects this type when the level of toxicity of the chemotherapy drug is low and needs to be infused directly into the patient within a short time interval (usually 1-2 minutes).

Child Orders

One or more Inpatient Medication Orders that are associated within a Complex Order and are linked together using the conjunctions AND and OR to create combinations of dosages, medication routes, administration schedules, and order durations.

CLINIC DEFINITION File

File #53.46. This file is used in conjunction with Inpatient Medications for Outpatients (IMO) to give the user the ability to define, by clinic, default stop dates, whether to auto-dc IMO orders, and whether to send IMO orders to BCMA. Users may define a Missing Dose Request printer and a Pre-Exchange Report printer.

Clinic Group

A clinic group is a combination of outpatient clinics that have been defined as a group within Inpatient Medications to facilitate processing of orders.

Clinical Reminder Order Checks (CROC)

CPRS Order Checks that use Clinical Reminder functionality, both reminder terms and reminder definitions, to perform checks for groups of orderable items.

Complex Order

An order that is created from CPRS using the Complex Order dialog and consists of one or more associated Inpatient Medication orders, known as "child" orders. Inpatient Medications receives the parent order number from CPRS and links the child orders together. If an action of FN (Finish), VF (Verify), DC (Discontinue), or RN (Renew) is taken on one child order, the action must be taken on all of the associated child orders. For example:

- If one child order within a Complex Order is made active, all child orders in the Complex Order must be made active.
- If one child order within a Complex Order is discontinued, all child orders in the Complex Order must be discontinued.
- If one child order within a Complex Order is renewed, all child orders in the Complex Order must be renewed.

Continuous IV Order

Inpatient Medications IV order not having an administration schedule. This includes the following IV types: Hyperals, Admixtures, Non-Intermittent Syringe, and Non-Intermittent Syringe or Admixture Chemotherapy.

Continuous Syringe

A syringe type of IV that is administered continuously to the patient, similar to a hyperal IV type. This type of syringe is commonly used on outpatients and administered automatically by an infusion pump.

Coverage Times

The start and end of coverage period designates administration times covered by a manufacturing run. There must be a coverage period for all IV types: admixtures and primaries, piggybacks, hyperals, syringes, and chemotherapy. For one type, admixtures for example, the user might define two coverage periods; one from 1200 to 0259 and another from 0300 to 1159 (this would mean that the user has two manufacturing times for admixtures).

CPRS

A VistA computer software package called Computerized Patient Record Systems. CPRS is an application in VistA that allows the user to enter all necessary orders for a patient in different packages from a single application. All pending orders that appear in the Unit Dose and IV modules are initially entered through the CPRS package.

CrCL

Creatinine Clearance. The CrCL value which displays in the pharmacy header is identical to the CrCL value calculated in CPRS. The formula approved by the CPRS Clinical Workgroup is the following:

Modified Cockcroft-Gault equation using Adjusted Body Weight in kg (if ht > 60in)

This calculation is not intended to be a replacement for independent clinical judgment.

Critical Drug-Drug Interaction

One of two types of drug-drug interactions identified by order checks. The other type is a "significant" drug-drug interaction

Cumulative Doses

The number of IV doses actually administered, which equals the total number of bags dispensed less any Recycled, Destroyed, or Cancelled bags.

DATUP

Data Update (DATUP). Functionality that allows the Pharmacy Enterprise Customization System (PECS) to send out VA custom and standard commercial-off-the-shelf (COTS) vendor database changes to update the production and preproduction centralized MOCHA databases at Austin and Philadelphia.

Default Answer

The most common answer, predefined by the system to save time and keystrokes for the user. The default answer appears before the two slash marks (//) and can be selected by the user by pressing **Enter**.

Dispense Drug

The Dispense Drug name has the strength attached to it (e.g., Acetaminophen 325 mg). The name alone without a strength attached is the Orderable Item name.

Delivery Times

The time(s) when IV orders are delivered to the wards.

Dosage Ordered

After the user has selected the drug during order entry, the dosage ordered prompt is displayed.

DRUG ELECTROLYTES

File

File #50.4. This file contains the names of anions/cations, and

their concentration units.

DRUG File

File #50. This file holds the information related to each drug that can be used to fill a prescription.

Duration

The length of time between the Start Date/Time and Stop Date/Time for an Inpatient Medications order. The default duration for the order can be specified by an ordering clinician in CPRS by using the Complex Dose tab in the Inpatient

Medications ordering dialog.

Electrolyte An additive that disassociates into ions (charged particles)

when placed in solution.

Enhanced Order Checks Drug–Drug Interaction, Duplicate Therapy, and Dosing order

checks that are executed utilizing FDB's MedKnowledge

Framework APIs and database.

Entry By The name of the user who entered the Unit Dose or IV order

into the computer.

Hospital Supplied Self Med Self med which is to be supplied by the Medical Center's

pharmacy. Hospital supplied self med is only prompted for if the user answers Yes to the SELF MED prompt during order

entry.

Hyperalimentation (**Hyperal**) Long term feeding of a protein-carbohydrate solution.

Electrolytes, fats, trace elements, and vitamins can be added. Since this solution generally provides all necessary nutrients, it is commonly referred to as Total Parenteral Nutrition (TPN). A

hyperal is composed of many additives in two or more solutions. When the labels print, they show the individual

electrolytes in the hyperal order.

Infusion Rate The designated rate of flow of IV fluids into the patient.

INPATIENT USER PARAMETERS file

File #53.45. This file is used to tailor various aspects of the Inpatient Medications package with regards to specific users. This file also contains fields that are used as temporary storage

of data during order entry/edit.

INPATIENT WARD PARAMETERS file

File #59.6. This file is used to tailor various aspects of the Inpatient Medications package with regards to specific wards.

Intermittent Syringe A syringe type of IV that is administered periodically to the

patient according to an administration schedule.

Internal Order Number The number on the top left corner of the label of an IV bag in

brackets ([]). This number can be used to speed up the entry of

returns and destroyed IV bags.

IV ADDITIVES file File #52.6. This file contains drugs that are used as additives in

the IV room. Data entered includes drug generic name, print name, drug information, synonym(s), dispensing units, cost per unit, days for IV order, usual IV schedule, administration

times, electrolytes, and quick code information.

IV CATEGORY file File #50.2. This file allows the user to create categories of

drugs in order to run "tailor-made" IV cost reports for specific user-defined categories of drugs. The user can group drugs into

categories.

January 2005

IV Duration

The duration of an order may be entered in CPRS at the IV DURATION OR TOTAL VOLUME field in the IV Fluids order dialog. The duration may be specified in terms of volume (liters or milliliters), or time (hours or days). Inpatient Medications uses this value to calculate a default stop date/time for the order at the time the order is finished.

IV Label Action

A prompt, requesting action on an IV label, in the form of "Action ()", where the valid codes are shown in the parentheses. The following codes are valid:

- P Print a specified number of labels now.
- B Bypass any more actions.
- S Suspend a specified number of labels for the IV room to print on demand.

IV Room Name

The name identifying an IV distribution area.

IV SOLUTIONS file

File #52.7. This file contains drugs that are used as primary solutions in the IV room. The solution must already exist in the DRUG file (#50) to be selected. Data in this file includes: drug generic name, print name, status, drug information, synonym(s), volume, and electrolytes.

IV STATS file

File #50.8. This file contains information concerning the IV workload of the pharmacy. This file is updated each time the *COmpile IV Statistics* option is run and the data stored is used as the basis for the AMIS (IV) report.

Label Device

The device, identified by the user, on which computergenerated labels will be printed.

Local Possible Dosages

Free text dosages that are associated with drugs that do not meet all of the criteria for Possible Dosages.

LVP

Large Volume Parenteral — Admixture. A solution intended for continuous parenteral infusion, administered as a vehicle for additive(s) or for the pharmacological effect of the solution itself. It is comprised of any number of additives, including zero, in one solution. An LVP runs continuously, with another bag hung when one bottle or bag is empty.

Manufacturing Times

The time(s) that designate(s) the general time when the manufacturing list will be run and IV orders prepared. This field in the *SIte Parameters (IV)* option (IV ROOM file, (#59.5)) is for documentation only and does not affect IV processing.

MEDICATION ADMINISTERING TEAM file

File #57.7. This file contains wards, the teams used in the administration of medication to that ward, and the rooms/beds assigned to that team.

MEDICATION INSTRUCTION file

File #51. This file is used by Outpatient Pharmacy and Unit Dose Special Instructions. (Not used by IV Other Print Info.) It contains the medication instruction name, expansion and intended use.

MEDICATION ROUTES file

File #51.2. This file contains medication route names. The user can enter an abbreviation for each route to be used at their site. The abbreviation will most likely be the Latin abbreviation for the term.

Medication Routes/ Abbreviations

Route by which medication is administered (e.g., oral). The MEDICATION ROUTES file (#51.2) contains the routes and abbreviations, which are selected by each VAMC. The abbreviation cannot be longer than five characters to fit on labels and the MAR. The user can add new routes and abbreviations as appropriate.

Non-Formulary Drugs

The medications that are defined as commercially available drug products not included in the VA National Formulary.

Non-VA Meds

Term that encompasses any Over-the-Counter (OTC) medications, Herbal supplements, Veterans Health Administration (VHA) prescribed medications but purchased by the patient at an outside pharmacy, and medications prescribed by providers outside VHA. All Non-VA Meds must be documented in patients' medical records.

Non-Verified Orders

Any order that has been entered in the Unit Dose or IV module that has not been verified (made active) by a nurse and/or pharmacist. Ward staff may not verify a non-verified order.

Orderable Item

An Orderable Item name has no strength attached to it (e.g., Acetaminophen). The name with a strength attached to it is the Dispense Drug name (e.g., Acetaminophen 325mg).

Order Check

Order checks (drug-allergy/ADR interactions, drug-drug interactions, duplicate drug, and duplicate therapy, and dosing) are performed when a new medication order is placed through either the CPRS or Inpatient Medications applications. They are also performed when medication orders are renewed, when Orderable Items are edited, or during the finishing process in Inpatient Medications. This functionality will ensure the user is alerted to possible adverse drug reactions and will reduce the possibility of a medication error.

Order Sets An Order Set is a set of N pre-written orders. (N indicates the

number of orders in an Order Set is variable.) Order Sets are used to expedite order entry for drugs that are dispensed to all

patients in certain medical practices and procedures.

Order View Computer option that allows the user to view detailed

information related to one specific order of a patient. The order view provides basic patient information and identification of

the order variables.

Parenteral Introduced by means other than by way of the digestive track.

Patient Profile A listing of a patient's active and non-active Unit Dose and IV

orders. The patient profile also includes basic patient information, including the patient's name, social security number, date of birth, diagnosis, ward location, date of

admission, reactions, and any pertinent remarks.

PECS Pharmacy Enterprise Customization System. A Graphical User

Interface (GUI) web-based application used to research, update, maintain, and report VA customizations of the commercial-off-the-shelf (COTS) vendor database used to

perform Pharmacy order checks such as drug-drug

interactions, duplicate therapy, and dosing.

Pending Order A pending order is one that has been entered by a provider

through CPRS without Pharmacy or Nursing finishing the order. Once Pharmacy or Nursing has finished and verified the

order, it will become active.

PEPS Pharmacy Enterprise Product System. A re-engineering of

pharmacy data and its management practices developed to use a commercial off-the-shelf (COTS) drug database, currently First DataBank (FDB) MedKnowledge, to provide the latest

identification and safety information on medications.

Pharmacist Intervention A recommendation provided by a pharmacist through the

Inpatient Medications system's Intervention process

acknowledging the existence of a critical drug-drug interaction and/or allergy/ADR interaction, and providing justification for its existence. There are two ways an intervention can be created, either via the Intervention Menu, or in response to

Order Checks.

PHARMACY SYSTEM file File # 59.7. This file contains data that pertains to the entire

Pharmacy system of a medical center, and not to any one site

or division.

Piggyback

Small volume parenteral solution for intermittent infusion. A piggyback is comprised of any number of additives, including zero, and one solution; the mixture is made in a small bag. The piggyback is given on a schedule (e.g., Q6H). Once the medication flows in, the piggyback is removed; another is not hung until the administration schedule calls for it.

Possible Dosages

Dosages that have a numeric dosage and numeric dispense units per dose appropriate for administration. For a drug to have possible dosages, it must be a single ingredient product that is matched to the VA PRODUCT file (#50.68). The VA PRODUCT file (#50.68) entry must have a numeric strength and the dosage form/unit combination must be such that a numeric strength combined with the unit can be an appropriate dosage selection.

Pre-Exchange Units

The number of actual units required for this order until the next cart exchange.

Primary Solution

A solution, usually an LVP, administered as a vehicle for additive(s) or for the pharmacological effect of the solution itself. Infusion is generally continuous. An LVP or piggyback has only one solution (primary solution). A hyperal can have one or more solutions.

Print Name

Drug generic name as it is to appear on pertinent IV output, such as labels and reports. Volume or Strength is not part of the print name.

Print Name{2}

Field used to record the additives contained in a commercially purchased premixed solution.

Profile

The patient profile shows a patient's orders. The Long profile includes all the patient's orders, sorted by status: active, non-verified, pending, and non-active. The Short profile will exclude the patient's discontinued and expired orders.

Prompt

A point at which the system questions the user and waits for a response.

Provider

Another term for the physician/clinician involved in the prescription of an IV or Unit Dose order for a patient.

Provider Override Reason

A reason supplied by a provider through the CPRS system, acknowledging a critical drug-drug interaction and/or allergy/ADR interaction and providing justification for its existence.

PSJI MGR The name of the *key* that allows access to the supervisor

functions necessary to run the IV medications software. Usually given to the Inpatient package coordinator.

PSJI PHARM TECH The name of the *key* that must be assigned to pharmacy

technicians using the IV module. This key allows the technician to finish IV orders, but not verify them.

PSJI PURGE The key that must be assigned to individuals allowed to purge

expired IV orders. This person will most likely be the IV

application coordinator.

PSJI RNFINISH The name of the *key* that is given to a user to allow the

finishing of IV orders. This user must also be a holder of the

PSJ RNURSE key.

PSJI USR1 The primary menu option that may be assigned to nurses.

PSJI USR2 The primary menu option that may be assigned to technicians.

PSJU MGR The name of the *primary menu option* and of the *key* that must

be assigned to the pharmacy package coordinators and supervisors using the Unit Dose Medications module.

PSJU PL The name of the *key* that must be assigned to anyone using the

Pick List Menu options.

PSJ PHARM TECH The name of the *key* that must be assigned to pharmacy

technicians using the Unit Dose Medications module.

PSJ RNFINISH The name of the *key* that is given to a user to allow the

finishing of a Unit Dose order. This user must also be a holder

of the PSJ RNURSE key.

PSJ RNURSE The name of the *key* that must be assigned to nurses using the

Unit Dose Medications module.

PSJ RPHARM The name of the *key* that must be assigned to a pharmacist to

use the Unit Dose Medications module. If the package

coordinator is also a pharmacist he/she must also be given this

key.

Quick Code An abbreviated form of the drug generic name (from one to ten

characters) for IV orders. One of the three drug fields on which lookup is done to locate a drug. Print name and synonym are the other two. Use of quick codes will speed up order entry,

etc.

Report Device The device, identified by the user, on which computer-

generated reports selected by the user will be printed.

Schedule

The frequency of administration of a medication (e.g., QID, QDAILY, QAM, STAT, Q4H).

Schedule Type

Codes include: **O** - one time (i.e., STAT - only once), **P** - PRN (as needed; no set administration times). **C**- continuous (given continuously for the life of the order; usually with set administration times). **R** - fill on request (used for items that are not automatically put in the cart - but are filled on the nurse's request. These can be multidose items (e.g., eye wash, kept for use by one patient and is filled on request when the supply is exhausted). And **OC** - on call (one time with no specific time to be given, e.g., 1/2 hour before surgery).

Scheduled IV Order

Inpatient Medications IV order having an administration schedule. This includes the following IV Types: IV Piggyback, Intermittent Syringe, IV Piggyback Chemotherapy, and Intermittent Syringe Chemotherapy.

Self Med

Medication that is to be administered by the patient to himself.

Standard Schedule

Standard medication administration schedules stored in the ADMINISTRATION SCHEDULE file (#51.1).

Start Date/Time

The date and time an order is to begin.

Status

A - active, **E** - expired, **R** - renewed (or reinstated), **D** - discontinued, **H** - on hold, **I** - incomplete, or **N** - non-verified, **U** - unreleased, **P** - pending, **O** - on call, **DE** - discontinued edit, **RE** - reinstated, **DR** - discontinued renewal, DP-discontinued by provider through CPRS, DE- discontinued due to edit via backdoor pharmacy (unit Dose orders only), DF-discontinued due to edit by provider through CPRS, DD- auto discontinued due to death, DA- auto discontinued due to provider CPRS

Stop Date/Time

The date and time an order is to expire.

Stop Order Notices

A list of patient medications that are about to expire and may require action.

Syringe

Type of IV that uses a syringe rather than a bottle or bag. The method of infusion for a syringe-type IV may be continuous or intermittent.

Syringe Size

The syringe size is the capacity or volume of a particular syringe. The size of a syringe is usually measured in number of cubic centimeters (ccs).

TPN

Total Parenteral Nutrition. The intravenous administration of the total nutrient requirements of the patient. The term TPN is also used to mean the solution compounded to provide those

requirements.

Units per Dose The number of Units (tablets, capsules, etc.) to be dispensed as

a Dose for an order. Fractional numbers will be accepted.

VA Drug Class Code A drug classification system used by VA that separates drugs

into different categories based upon their characteristics. IV

cost reports can be run for VA Drug Class Codes.

VDL Virtual Due List. This is a Graphical User Interface (GUI)

application used by the nurses when administering

medications.

Ward Group A ward group indicates inpatient nursing units (wards) that

have been defined as a group within Inpatient Medications to

facilitate processing of orders.

WARD GROUP file File #57.5. This file contains the name of the ward group, and

the wards included in that group. The grouping is necessary for

the pick list to be run for specific carts and ward groups.

Ward Group Name A field in the WARD GROUP file (#57.5) used to assign an

arbitrary name to a group of wards for the pick list and

medication cart.

WARD LOCATION file File #42. This file contains all of the facility ward locations

and their related data, e.g., Operating beds, Bedsection, etc. The wards are created/edited using the *Ward Definition* option

of the ADT module.

13. Index

1

14 Day MAR , 240, 242, 243	
14 Day MAR Report Example, 243	В
2	Bar Code ID, 222, 225, 265, 272, 273, 274 Barcode ID – Return and Destroy (IV), 225
24 Hour MAR , 227, 229, 230, 237	Barcode ID – Return and Destroy (IV) Example, 225
24 Hour MAR Report Example, 230	BCMA, 1, 29, 30, 36, 51, 57, 89, 103, 115, 225, 266, 273 BCMA Units Per Dose, 29, 30
7	BCMA Virtual Due List (VDL), 57, 115 BOTTLE, 86
7 Day MAR , 234, 235, 236, 237	
7 Day MAR Report Example, 237	C
A	Change Report/Label Devices (IV), 205 Change to Another IV Room (IV), 205
Abbreviated Order Entry, 26, 27	Check Drug Interactions, 188
Action Area, 6, 16, 22, 24, 51, 52, 81, 83, 103, 104	Chemotherapy, 85, 136, 137, 218, 221, 275, 298, 299
Action Profile #1 , 246, 248	Clinic, 17, 18, 226, 228, 235, 241, 257, 263, 276
Action Profile #1 Report Example, 247	CLINIC DEFINITION file, 134, 298
Action Profile #2, 248	Clinic Group, 17, 18, 226, 228, 235, 241, 248, 257, 263,
Action Profile #2 Report Example, 249	276, 298
Active Order List (IV), 274	Clinic Location, 92 Clinic orders, 164
Active Order List (IV) Example, 275	Clinical Reminder Order Checks, 160
Activity Log, 52, 56, 59, 67, 72, 77, 104, 117, 123, 133, 137,	Complex Orders, 64
142, 219, 226, 278	Active Complex Order, 49
Activity Log Example, 67, 124	Non-Verified Complex Order, 49, 100, 101
Activity Ruler, 94, 296	Pending Complex Order, 48, 100
Additive, 85, 86, 110, 118, 130, 132, 134, 135, 136, 137,	Controlled Substance, 207, 237, 243
144, 220, 221, 257, 276, 286, 288, 296, 301, 302, 305 administration history, 9	Coverage Times, 94
Administration Schedule, 31, 58, 89, 115	CPRS, 1, 17, 32, 39, 51, 57, 59, 68, 71, 72, 89, 91, 103, 115,
Administration Schedule, 31, 38, 89, 113 Administration Team, 74, 140, 228, 235, 241, 246, 255,	117, 125, 130, 132, 144, 296, 299, 304
257, 258, 276	CPRS Med Order, 37, 90
Administration Times, 32, 33, 38, 55, 61, 63, 64, 71, 88, 89,	CPRS Order Checks – How They Work, 291
91, 107, 119, 120, 121, 129, 130, 137, 207, 215, 216,	CPRS Provider Overrides, 28
218, 228, 235, 241, 258, 259, 296, 299, 301, 307	Critical Drug-Drug Interaction, 300
Admixture, 85, 86, 133, 134, 135, 136, 137, 218, 221, 275,	CWAD Indicator, 6
297, 298, 299, 302	
Adverse Reaction Tracking (ART) Package, 42, 94	D
Align Labels (IV), 265	D
Align Labels (IV) Example, 265	Default Start Date Calculation, 38, 90, 130, 133, 134, 135
Align Labels (Unit Dose), 262	Default Start Date Calculation = CLOSEST, 38, 90, 91,
Align Labels (Unit Dose) Example, 262	133, 134, 135
Allergy Indicator, 5	Default Start Date Calculation = NEXT, 38, 90, 91, 133,
Allergy Order Checks, 149	134, 135
Allergy/ADR Example Order Checks, 172	Default Start Date Calculation = NOW, 26
Asterisk, 51, 54, 56, 94, 103, 106, 219, 259	Default Start Date Calculation = NOW, 38
ATC, 207, 210, 212, 215, 216	Default Start Date Calculation = NOW, 85
Authorized Absence, 251	Default Start Date Calculation = NOW, 85
Authorized Absence/Discharge Summary, 251	Default Start Date Calculation = NOW, 90 Default Start Date Calculation = NOW, 90
	Delault Start Date Calculation - NOW, 30

Authorized Absence/Discharge Summary Report

Example, 251

Auto-Verify, 57, 58, 115, 117

Default Start Date Calculation = NOW, 133	T.
Default Start Date Calculation = NOW, 134	F
Default Start Date Calculation = NOW, 135	Finish an Order, 57, 68, 72, 115, 125, 131
Default Start Date Calculation = NOW, 249	Finish an Order Example, 69, 70
Default Start Date/Time, 90, 91	Finish an Order With a Duration Example, 128
Default Stop Date, 25, 84, 91, 192, 205	Finish an Order Without a Duration Example, 126
Default Stop Date/Time, 91	Flag, 132
Delete Labels from Suspense (IV), 281	Flag an Order Example, 73, 133
Delete Labels from Suspense (IV) Example, 281	Free Text Dosage, 256
Detailed Allergy/ADR List, 42, 94, 295	Free Text Dosage Report, 256
Discharge, 251	Free Text Dosage Report Example, 256
Discontinue All of a Patient's Orders, 73	Tree Text Dosage Report Example, 230
Discontinue an Order, 15, 22, 46, 51, 52, 54, 73, 79, 81, 99,	
103, 104, 106, 132, 133, 137, 207, 213, 219, 247, 251,	G
296, 305, 307	Glossary, 295
Discontinue an Order Example, 52, 104	Glossal y, 293
Discontinuing a Pending Renewal, 123	
Discontinuing Duplicate Inpatient Orders, 170	Н
Dispense Drug, 26, 27, 28, 29, 30, 56, 58, 59, 60, 72, 85, 86,	Handar Area C
110, 116, 118, 130, 131, 144, 207, 263, 264, 300, 303	Header Area, 6
Dispense Drug Look-Up, 286	Hidden Actions, 4, 7
Dispense Drug Look-Up Example, 286	History Log, 54, 67, 106, 123, 124
Dispense Log, 67	Hold, 3, 15, 22, 42, 59, 60, 74, 79, 81, 117, 118, 125, 137,
Dispense Units Per Dose, 29, 30	207, 210, 219, 251, 296, 307
DONE Order, 37, 90, 116	Hold All of a Patient's Orders, 74
Dosage Ordered, 26, 28, 29, 30, 31, 32, 56, 207, 300	Hold All of a Patient's Orders Example, 74
Dosing Order Checks, 188	Hold an Order, 59
Drug File, 26, 72, 131, 286	Hold an Order Example, 60, 118
Drug Inquiry (IV), 287	Take All of a Patient's Orders Off of Hold Example, 74
Drug Inquiry (IV) With Information Example, 288	Hyperal, 85, 86, 135, 136, 137, 218, 221, 275, 299, 301,
Drug Inquiry (IV) With No Information Example, 287	305
Drug Name, 207	
Drug Prompt, 3, 26, 27, 85, 286	I
Drug Text Indicator, 27, 85, 86	
	Individual Labels (IV), 266
E	Individual Labels (IV) Example, 266, 267, 270
E	Individual Order Suspension (IV), 281
Edit an Order, 54, 106	Individual Order Suspension (IV) Example, 282
Edit an Order, 54, 100 Edit an Order and Create a New Order Example, 108	Infusion Rate, 86, 88, 132, 137, 301
Edit an Order Example, 54, 55, 106, 107	INFUSION RATE, 86
Edit Inpatient User Parameters, 204	Inpatient Duplicate Therapy Warning, 168
Edit Patient's Default Stop Date, 204	Inpatient Medication Orders for Outpatients, 134, 135,
Enter Units Dispensed, 210	227, 235, 241, 246, 249, 275, 280
Enter Units Dispensed Report Example, 211	Inpatient Order Entry, 14, 15, 22, 26, 46, 72, 79, 81, 85, 99
Enter/Edit Allergy/ADR Data, 42, 94	131
Entering Barcode ID for Returns and Destroyed	Inpatient Order Entry Example, 22, 81
Medications Example, 225	Inpatient Profile, 74, 140, 263
Entering Returns and Destroyed Medications Example,	Inpatient Profile Example, 77, 142
223	Inpatient Stop Order Notices, 248, 257, 275
Error Information, 293	Inpatient Stop Order Notices Example, 257, 276
Error Messages, 293	Inpatient User Parameters, 26, 48, 58, 73, 100, 115
Expected First Dose, 71, 130	Inpatient Ward Parameters, 33, 38, 90, 133, 134, 135, 207
Extra Units Dispensed, 212	Inquiries Menu, 286
Extra Units Dispensed Report, 255	Inquiries Menu Example, 286
Extra Units Dispensed Report Example, 212, 255	Inquiries Options, 286
	Intermittent Syringe, 89, 136
	Internal Order Number, 222
	Intervention, 42, 95, 297
	Intervention Menu, 42, 95, 295

Delete an Intervention Example, 44, 97	Unit Dose Menu Tree, xii
Edit an Intervention Example, 43, 96	Message Window, 6
New Intervention Example, 42, 95	
Print an Intervention Example, 45, 98	N
View an Intervention Example, 45, 98	N
Introduction, 1	Nature of Order, 27, 39, 91
IRMS, 85	New Order Entry, 26, 85
IV Additives, 85, 91, 134, 135, 287, 288, 301	New IV Order Entry Example, 92
IV Bag, 8, 222, 301	New Unit Dose Order Entry Example, 39, 69
IV Drug Formulary Report (IV), 277	Non-Formulary Status, 27, 56, 58, 60, 72, 86, 110, 116,
IV Drug Formulary Report (IV) Example, 277	118, 130
IV Duration, 302	Non-Standard Schedules, 205
IV Flag, 72, 131	Non-Verified/Pending Orders, 14, 16, 25, 26, 46, 74, 84, 99
IV Fluid Orders, 131	Non-Verified/Pending Orders Example, 17
IV Label Example, 222	NUMBER OF DAYS UNTIL STOP, 134, 135
IV Label Menu Example, 265	
IV Menu, 78, 79, 205, 218, 265, 287	0
IV Menu Example, 78 IV Order	
Continuous Type, 91	OCI, 12
Intermittent Type, 91	OCXCACHE, 291
IV Room, 22, 75, 81, 91, 94, 137, 140, 205, 219, 220, 222,	On Call, 132
281, 283, 296, 301, 302	Order Actions, 52, 104
IV Solution, 86, 287, 288, 296	Order check
IV Stats File, 271	data caching, 291 OCXCACHE, 291
IV Type, 85, 86, 91, 133	XTMP, 291
	Order Check, 144, 303
L	Drug-Allergy Interactions, 143, 144
L	Drug-Drug Interactions, 143, 144
Label Log, 123, 124, 137, 138, 278	Duplicate Class, 143, 144
Label Menu (IV), 265	Duplicate Drug, 144
Label Print/Reprint, 262	Order Check Data Caching, 291
Labels from Suspense (IV), 282	Order Check/Interventions, 12
Labels from Suspense (IV) Example, 283	Order Checks, 26, 143
Large Volume Parenteral (LVP), 85, 133, 302	Drug-Allergy Interactions, 26
List Area, 6	Drug-Drug Interactions, 26
List Manager, 5, 6, 7, 24, 52, 83, 104	Duplicate Class, 26
Local Possible Dosages, 28, 29, 30, 31, 32, 302	Order Checks/Interventions (OCI) indicator, 27
Local Possible Dosages Example, 28	Order Entry, 3, 6, 7, 14, 15, 26, 74, 79
	Order Lock, 14, 79
M	Order Options, 14
	Order Set, 26, 27, 304
Maintenance Options, 204	Orderable Item, 26, 27, 31, 32, 33, 56, 58, 59, 60, 72, 85,
Maintenance Options - IV, 205	86, 89, 110, 116, 118, 130, 205, 207, 257, 263, 276,
Maintenance Options – Unit Dose, 204	300, 303 Orientation 3
Manufacturing List, 218, 221, 271, 283 Manufacturing List (IV), 220	Orientation, 3 Other Print Info, 89, 90
Manufacturing List (17), 220 Manufacturing List Example, 221	Output Options, 226
Manufacturing Record for Suspense (IV), 283	Output Options, 220
Manufacturing Record for Suspense (IV) Example, 284	D.
MED ROUTE, 88	P
Medication Administration Records (MARs), 1	Parenteral, 85, 133, 134, 296, 302, 305
Medication Routes, 31, 72, 131, 137, 207, 303	Patient Action, 16, 22, 24, 81, 83
Medications Due Worksheet, 258	Patient Information, 6, 16, 24, 50, 79, 83, 87, 101, 295
Medications Due Worksheet Example, 259	Patient Information Example, 16, 50, 81, 83, 102
Medications Requiring Removal, 33	Patient Lock, 14, 26, 79, 85
Menu Tree	Patient Profile (Extended), 260
IV Menu Tree, xiii	Patient Profile (Extended) Report Example, 260

Patient Profile (Unit Dose), 136, 226	Reports (IV) Example, 274
Patient Profile (Unit Dose) Example, 226	Reports Menu, 226, 227
Patient Profile Report (IV), 136, 278	Reports Menu Example, 227
Patient Profile Report (IV) Example, 278	Reprint Labels from Suspense (IV), 282, 284
Patient Profiles, 14, 78	Reprint Labels from Suspense (IV) Example, 284
Patient Record Update, 24, 83	Reprint Pick List, 214
Patient Record Update Example, 25, 83	Reprint Pick List Example, 214
Patients on Specific Drug(s), 263	Reprint Scheduled Labels (IV), 273
Patients on Specific Drug(s) Report Example, 263	Requested Start Date/Time, 71, 128, 130
Pharmacist Intervention, 304	Returns and Destroyed Entry (IV), 222
Pick List, 1, 57, 115, 206, 207, 208, 210, 211, 212, 214, 215,	Revision History, i
216, 308	
Pick List, 206	S
Pick List Menu, 3, 206	S
Pick List Menu Example, 191, 192, 206	Sample Drug/Drug Interactions, 178
Pick List Report, 206	Sample Therapeutic Order Check Displays, 183
Pick List Report Example, 208	Schedule, 31, 32, 33, 89, 137, 207, 228, 235, 241, 307
Piggyback, 85, 86, 89, 134, 135, 136, 137, 218, 221, 275,	Schedule Type, 32, 100, 206, 210, 257, 276, 296, 307
298, 299, 305	Scheduled Labels (IV), 271, 273
Possible Dosages, 28, 29, 30, 302, 305	Scheduled Labels (IV), 271, 273 Scheduled Labels (IV) Example, 272
Possible Dosages Example, 28	Screen Title, 5, 6
Pre-Exchange Units Report, 59	Select Action, 6, 7, 16, 22, 24, 68, 81, 83
Priority, 18	
Production Options, 218	Select Allergy, 42, 95
Profile (IV), 79, 136	Select Order, 48, 50, 100, 102, 295
Profile Report Example, 139	Select Order Example, 50, 102
• • •	Self Med, 38
Provider, 27, 38, 132, 305	Send Pick List To ATC, 215
Provider Comments, 37, 90	Service Connection, 251
PSJ RNFINISH Key, 72, 132	Solution, 85, 86, 110, 118, 130, 132, 133, 134, 135, 136,
PSJ RPHARM Key, 22, 42, 95, 125	137, 144, 220, 257, 276, 286, 288, 297, 301, 302, 305,
PSJI PHARM TECH Key, 125	307
PSJU PL Key, 3, 204, 206	Special Instructions, 36, 37, 257, 276
	Speed Actions, 72, 73, 133
Q	Speed Discontinue, 73, 133, 296
	Speed Finish, 68, 73, 296
Quick Code, 85, 135, 136, 286, 287, 301, 306	Speed Renew, 73, 296
	Speed Verify, 73, 296
R	Standard Schedule, 287, 307
T.	Standard Schedule Example, 287
Regular Order Entry, 26, 27	Start Date/Time, 38, 52, 56, 90, 91, 104, 133, 134, 135,
Renew an Order, 61, 118, 119	206, 207, 263, 307
Active Orders, 63, 119	Stop Date/Time, 25, 38, 52, 54, 56, 67, 68, 84, 91, 92, 104
Complex Orders, 64	106, 134, 135, 205, 206, 207, 307
Discontinued Orders, 63, 119	Strength, 30, 85, 137, 220, 257, 276, 288, 300, 303, 305
Expired Continuous IV Orders, 64, 121	Suspense Functions (IV), 280
Expired Scheduled IV Orders, 64, 120	Suspense Functions (IV) Menu Example, 281
Expired Unit Dose Orders, 63, 120	Suspense List (IV), 285
Viewing Renewed Orders, 67	Suspense List (IV) Example, 285
Viewing Renewed Orders, 65	Syringe, 85, 110, 135, 136, 137, 218, 221, 275, 298, 299,
Viewing Renewed Orders, 122	301, 307
Renewal List (IV), 280	Syringe Size, 136
Renewal List (IV) Example, 280	- ,
Renewing Orders	т
with CPRS Overrides/Pharmacist Interventions, 61,	T
119	Table of Contents, viii
Report Returns, 213	
	Team, 206
Reporting Medication Returns Example, 213	Test Control Codes (IV), 273
Reports (IV), 274	Test Control Codes (IV) Example, 274

Three levels of error messages, 293 Topic Oriented Section, xii, xiii Total Parenteral Nutrition (TPN), 135, 301

U

Unit Dose Medications, 3, 14, 15, 204, 226, 286
Unit Dose Menu Example, 14
Units Dispensed, 207, 210, 211
Units Needed, 207
Units Per Dose, 29, 30, 31, 32, 207, 215, 305
Update Daily Ward List (IV), 219
Update Daily Ward List Example, 219
Update Pick List, 216

\mathbf{V}

VA Class, 263
VA Drug Class Code, 286
VA FORM 10-1158, 247, 249, 257, 275
VA FORM 10-2970, 237
VA FORM 10-5568d, 237
VDL, 36, 57, 89, 115
Verify a DONE Order (CPRS Med Order) Example, 116
Verify an Order, 57, 115
Verify an Order Example, 58, 116

View Profile, 16, 24, 46, 81, 83, 99, 295

View Profile Example, 46, 99

V/STA, 14, 26, 79, 85, 299

Volume, 85, 86, 110, 111, 132, 134, 136, 137, 257, 259, 276, 302, 305, 307

Change the Volume of a Solution Example, 111

W

Ward, 18, 74, 140, 206, 226, 228, 246, 248, 255, 257, 258, 263, 276

Ward Group, 17, 18, 74, 75, 140, 206, 207, 208, 215, 226, 228, 235, 241, 246, 248, 249, 251, 255, 257, 258, 263, 276, 308

Ward Group File, 308

Ward Group Sort

^OTHER, 17, 20, 246, 249

Ward List, 78, 94, 218, 219, 220, 221, 272, 281

Ward List (IV), 218, 273, 274, 275

Ward Stock, 207, 237, 243



XTMP, 291